

2022-23

THIRTY SEVENTH ANNUAL REPORT



EXPANDING HORIZONS

INSPIRING GROWTH

OUR JOURNEY TOWARDS A BRIGHT FUTURE

Some people are immortal



Late Sri. K. Ramchandra Raju



Some people are immortal



Late Sri. Madhu Kalidindi
VICE - CHAIRMAN







Powered by strategically located state-of-the-art manufacturing facilities, we are relentlessly pushing ourselves to break benchmarks on what defines high quality building materials.

FROM THE MD'S DESK

Dear Shareholders,

At the outset, I would like to pay tribute to Mr. Madhu who passed away in April of this year. As most of you know, Mr. Madhu had led the company for close to 25 years and stepped down as Managing Director in 2019. However, his continued presence in the Board as Vice Chairman was a source of reassurance and guidance. He had nurtured this company with care and affection, and developed a family-like personal bond with employees, shareholders, dealers and vendors alike. He is not amidst us, but the legacy of continuous learning, entrepreneurship and passion for the business continues to be a source of inspiration.



MR. B. SUBBA RAJU

MANAGING DIRECTOR

NCL BUILDTEK LTD.

FY23 - A look back

Coming to the performance of your Company, after a couple of years of hardship due to COVID- 19 and subsequent historic raw material prices last year, I am happy to report that the Company has rebounded quite well in FY23. Our focus entering into FY23 has been to improve profitability. You will be pleased to note that we have performed well both in terms of top-line and profitability.

To call out some numbers:

- We achieved the highest ever turnover of Rs.524 cr gross and Rs.450 cr net. This is an 11% increase YoY
- Our YoY EBITDA grew by 102% to Rs. 46 cr
- Our EBITDA margins have increased from 5.6% to 10.2%

The above numbers are just a few highlights that demonstrate the strength of our product portfolio, employees, partners and most importantly the resilience of our Brand.

FY24 and Beyond

While macro risks such as a slowdown in global economies & trade and rising geo-political tensions exist, India's growth potential this decade is well known. The Indian economy is expected to grow by about 6% in FY24 where major economies such as UK and Germany are expected to show a decline and other economies such as Canada, US, Japan and France are expected to grow less than 2%.

Your Company's pan-India presence and a wide range of growing product portfolio will be key contributors in ensuring we tap this potential and ride high on India's growth story.

In FY24, as Your Company continues to expand its horizons that inspire growth, we will focus on high margin products such as Aluminium Doors & Windows and flooring solutions, efficiencies & profitability and building a high-performance team to achieve these.

We expect to increase our branding and advertising efforts to enter some new markets and to reinforce our position in existing markets. This will lead to an increase in some costs but we will reap the benefits in the current and subsequent years.

I thank each of you for your support & confidence as we grow Your Company to its potential & look forward to sharing more positive updates.



NATURE'S PALETTE Protecting & preserving planet earth

COLOURED GI WINDOWS FEATURES

- Strong & Elegant
- Durable & "0" Maintenance
- India's Largest
 Windows Manufacturer
- Eco Friendly & Energy Efficient
- Custom-made & Off-Site Fabrication






NCL: India's Largest Windows Manufacturer with 13 Units across the nation



30+ Years Experience & Expertise



Backed by Dedicated NCL Services Division









Ab se ABS






Flush doors are history. It's time to switch to revolutionary ABS doors from the house of NCL Buildtek Ltd. With the strength and rigidity of Acrylonitrile Butadiene Styrene (ABS), these are ready to use moulded doors that are durable and maintenance - free, with aesthetic appeal that makes interiors come alive. Once installed, they stay problem free forever.

NCL ABS Doors - Absolutely Smart Doors

Lighter, STRONGER, Better NCL AAC Blocks Leading the Way







JUST ADD WATER & APPLY AWAY



FEATURES

- **Ø READYTO USE PLASTER**
- **Ø POLYMER MODIFIED**
- **STRONG ADHESION**
- **® NO CURING REQUIRED**
- **® HIGH DURABLITY**
- **@ EASY WORKABILITY**





NCL

Using CLXP Tech.

30 Kg.















NCL Wall-X Putty Preferred choice for Interiors, **Exteriors & Ceilings**







Every home is unique and so are its occupants. Your choice of paints make all the difference and reflect your taste, life and style. NCL Paints offer a beautiful choice of ideal acrylic emulsions that are sure to elevate your mood and spirit. Explore the world of NCL Paints and paint your beautiful fantasies. From soft and subtle shades to bright and bold colours, unleash your creativity with ease.

- · Premium to economical range
- · Wide choice of favourite shades
- · Environmental-friendly all-weather paints

Range of Interior Paints

NCL Flora: Premium emulsion paint made with pure acrylic binder for enhanced durability.

NCL Gaiety Olympus: Emulsion paint at distemper cost.

Range of Exterior Paints

NCL Dazylite: 100% pure acrylic emulsion paint for glossy finish. Comes with 10 years warranty.

NCL Top Coat: Economical, long-life natural emulsion paint, coloured by natural stone powders.

NCL Alltimate: Premium pure acrylic exterior

emulsion paint.

NCL Harmony: Exterior grade emulsion paint made with styrene acrylic binder.

with Styrene acrylic billder.

NCL Optima: Economical exterior emulsion paint.







- wall and wallet
- · Wide range of ready-to-apply putties

NCL Advantage

When your home or office wants ultra-smooth surfaces, you need NCL Putties as a base coat to get levelled surfaces of walls and ceiling.

INTERIORS

NCL Alltek Superfine Putty

- · Acrylic-based plaster for interiors
- Ready-mixed paste for direct application
- Easy application

EXTERIORS

NCL Alltek Superfine Putty

 Specially formulated for long-term protection of surfaces from exterior climatic conditions





Where there's breathable white cement putty, there's freshness

NCL WHITE CEMENT PUTTY

Interiors & Exteriors

- White-cement based, dry wall-care putty
- Facilitates surface adhesion, workability and surface smoothness
- Lets out moisture, keeps walls fresh and allows you to breathe clean air

On uneven plastered brick walls/concrete surfaces, interiors and exteriors

- Grey cement-based polymer modified dry mix coarse material
- Prepares your walls to get the best of the final coat of paint







WE GO THE EXTRA SMILE

A dedicated team offers a comprehensive range of applications, training, effective installation and maintenance solutions. The installation services focus on offering assistance with detailed drawings of the solutions along with designing, manufacturing of windows and doors, application and training on AAC Blocks, Tile Adhesives, Putties, Textures and Paints. The dedicated services division is reputed for ontime delivery, flawless execution, hassle-free installation and assured maintenance services post installation.



Present Across India





NCL BUILDTEK LTD

(Formerly NCL ALLTEK & SECCOLOR LTD)

BOARD OF DIRECTORS

Mr. Kamlesh Gandhi Chairman
Mr. K Madhu Vice Chairman

(Up to 10th November, 2022)

Mr. D Niranjan Reddy Independent Director
Mr. K Venkata Vishnu Raju Independent Director
(From 30th July, 2022)

Mr. K Ravi Director
Mr. Ashven Datla Director
Mr. P Aditya Krishna Varma Director
Ms. P Madhavi Director
Mr. K Gautam Director

(From 10th November, 2022)

Dr. K Satya Subram Executive Director
Mr. V V J Raju Executive Director
Mr. Bh Subba Raju Managing Director

COMPANY SECRETARY

Mrs. U Divya Bharathi

AUDITORS

M/s. ANANT RAO & MALLIK, Chartered Accountants, # 409 & 410, Kushal Towers Khairatabad, Hyderabad - 500004

CHIEF FINANCIAL OFFICER

Mrs. B. Madhavi

DEMATERIALISATION OF SHARES

ISIN NO: INE243S01010 (NSDL & CDSL)

BANKERS

YES BANK LIMITED Somajiguda, Hyderabad

REGISTERED OFFICE

Regd. Office: 10-3-162, 5th Floor, NCL Pearl, Sarojini Devi Road, East Marredpally, Secunderabad,

Telangana - 500026. Phone : 040 - 6831 3333

Email : contactus@nclbuildtek.com

companysecretary@nclbuildtek.com

Website: www.nclbuildtek.com CIN: U72200TG1986PLC006601

DEMAT REGISTRAR

VENTURE CAPITAL AND CORP. INVEST. PVT. LTD. "AURUM", 4th & 5th Floors, Plot No.57, Jayabheri Enclave,

Phase II, Gachibowli, Hyderabad 500032

UNITS

- Simhapuri, Mattapalli Village, Mattampalli Mandal, Nalgonda District., Telangana - 508204.
- Ratnapuri, Turkalakhanapur Village, Hatnoora Mandal, Sangareddy Dist., Telangana - 502296.
- Sy. No. 271, Plot No. 34/A, Phase-III, IDA, Jeedimetla, Hyderabad, Telangana - 500055.
- Sy. No. 300, Kavuluru Village, Kondapalli, G. Kondur Mandal, Krishna Dist., Andhra Pradesh - 524137.
- Sy. No. 151/4, Thukivakam Village, Tirupati, Rengunta Mandal, Chittoor Dist., Andhra Pradesh - 517520.
- Sy.No.81, 82, 83, Inam Marasandiam Village, Chennasandiram Tharaff, Hosur Taluk, Krishnagiri, Tamilnadu - 635103.
- F 141-142, RIICO Industrial Area, Chopanki, Bhiwadi, Alwar Dist., Rajasthan - 301019.
- 8) D-76, 77, Sector A-2, Tronica City, Loni, Ghaziabad, Uttar Pradesh 201102.
- Plot No.13, Gate No.1251/1252, Sanaswadi Village, Shirur Taluka, Pune, Maharashtra - 412216.
- Sy. No.1141/1, Etukuru Road, Kamma Seshaiah Ground, Guntur, Andhra Pradesh - 522003.
- TF No. 348/3A, Nangavaram Gardens, Race Course Road, Khajamalai, Tirichirapalli - 620023.
- 12) Sy. No. 26 & 27/1, Gundlapochampally, Medchal, Telangana 501401.
- Sy. No. 15,16,49,50&51, Pidathapolur Post, Amudalapadu Village, Muthukur Mandal, SPSR Nellore District, Andhra Pradesh - 524346.
- 14) Plot No. 20/1570, 72/1572, 71/1571, Khata No. 668/160, Mauza Bhagabanpur, Khurda Dist., Bhubaneswar, Odisha 751019.
- 15) P. No.4, Survey No. 20, KIADB Industrial Area, Shirwad, Karwar, Uttara Kannada Dist., Karnataka 581301.
- IP Mucherla, Sy No: 98 & 242, Hathnoora Mandal, MD 6003, Mucherla, Sangareddy, Telangana - 502296.
- Khasra No: 151, Behtwa Village, Sarojini Nagar Ward, Behtwa, Lucknow 226008, Uttar Pradesh.

CONTENTS

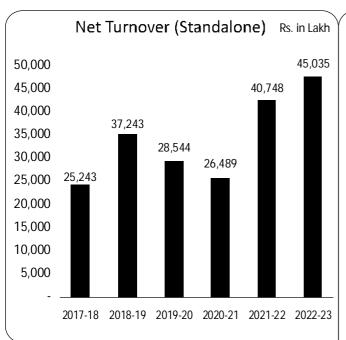
Key Performance Indicators	2
Notice	3
Directors' Report	12
Standalone Financials	
Auditors' Report	23
Balance Sheet	28
Profit & Loss Account	29
Cash Flow Statement	31
Notes to Standalone Financials	32

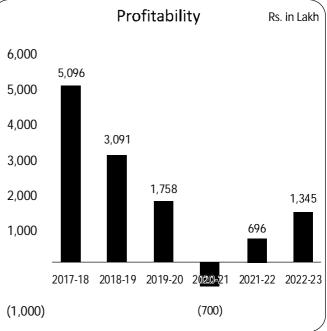
Consolidated Financials

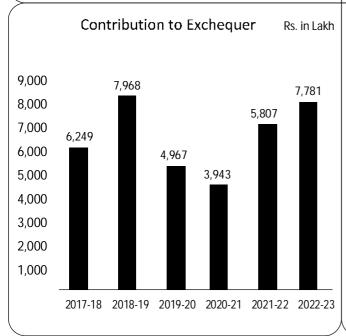
Auditors' Report	60
Balance Sheet	63
Profit & Loss Statement	64
Cash Flow Statement	66
Notes to Consolidated Financials	68
Go Green Initiative Form	97

DADTICIII ADC	STANDALONE		CONSOLIDATED	
PARTICULARS	Rs. Lakh	US\$ Million	Rs. Lakh	US\$ Million
Net Turnover	45,035.21	54.80	45,035.21	54.80
EBIDTA	4,591.41	5.59	4,618.61	5.62
Profit / (Loss) before Tax*	1,822.99	2.22	1,849.70	2.25
Profit / (Loss) after Tax*	1,344.80	1.64	1,929.20	2.35
Contribution to Exchequer	7,780.66	9.47	7,852.66	9.56
EPS in Rs.	11.62		16	.67

^{*} Includes profit from exceptional items of Rs. 1.74 lakh (2021-22 Rs. 822.24 lakh)









NOTICE

NOTICE is hereby given that the Thirty Seventh Annual General Meeting of the members of NCL Buildtek Limited (formerly NCL Alltek & Seccolor Ltd) will be held on Tuesday 26th September, 2023 at 10.30 a.m. IST through Video Conferencing ("VC")/ Other Audio-Visual Means ("OAVM") platform in accordance with the applicable provisions of the Companies Act, 2013 read with MCA General Circulars and Circular No. 10/2022 dated 28th December, 2022 to transact the following business:

ORDINARY BUSINESS:

- 1. To consider Stand-Alone and the Consolidated Audited Financial Statements for the financial year 31st March 2023, and the Reports of the Auditors and Directors' thereon.
- 2. To declare Dividend for the financial year ended 31st March, 2023.
- 3. To appoint a director in place of **Sri. K Ravi**, who retires by rotation and is eligible for re-appointment.
- 4. To appoint a Director in place of Mr. Ashven Datla, who retires by rotation and is eligible for re-appointment.

In this connection, a notice has been received from a Member signifying his intention to propose the following Resolution at this Annual General Meeting.

"RESOLVED THAT Ms. Kalidindi Pooja, (DIN:03496114) be and is hereby appointed as a Director of the Company in place of Mr. Ashven Datla who retries by rotation at this meeting."

The proposer of the Resolution has deposited an amount of Rs. 1 lakh as required by Section 160(1) of the Companies Act 2013, and furnished the profile of Ms. K. Pooja and her consent to act as a Director. Such Profile has been included as a part of this Notice.

SPECIAL BUSINESS:

5. Appointment of Mr. Kalidindi Gautam as Director

To consider and if thought fit, to pass with or without modification(s), the following resolution as an Ordinary Resolution:

"RESOLVED THAT Mr. Kalidindi Gautam (DIN: 02706060) who has been appointed by the Board on 10th November, 2022 as an Additional Director under section 161 of the Companies Act, 2013, and holds office till the date of this Annual General Meeting be and is hereby appointed as a Director of the Company liable to retire by rotation."

6. Re-appointment of Mr. Kamlesh Suresh Gandhi as an Independent Director for the Second term of Five (5) Years

To consider and if thought fit, to pass, with or without modification(s), the following resolution as a **Special Resolution**:

"RESOLVED THAT pursuant to the provisions of Sections 149, 150, 152 and any other applicable provisions & rules of the Companies Act, 2013 ("Act"), the re-appoint Mr. Kamlesh Gandhi (DIN: 00004969) as an Independent Director of the Company to hold office for second term of five consecutive years with effect from March 14, 2023 to March 13, 2028 notwithstanding the fact that he attains the age of 75 years during his second tenure be and is hereby approved."

7. Remuneration to Cost Auditor

To consider and if thought fit, to pass with or without modification(s), the following resolution as an Ordinary Resolution:

"RESOLVED THAT pursuant to Section 148 and other applicable provisions, if any, of the Companies Act, 2013 and The Companies (Audit and Auditors) Rules, 2014, the remuneration payable to M/s. SR and Associates, Cost Accountants, the Cost Auditor appointed by the Board of Directors of the Company fixed as Rs. 82,500/- (Rupees Eighty Two Thousand Five hundred Only) for the financial year ending March 31, 2024, be and is hereby ratified."

By order of the Board

For NCL Buildtek Limited

(formerly NCL Alltek & Seccolor Ltd.)

U. Divya Bharathi Company Secretary (Membership No: A31170)

Place: Hyderabad Date: August 10, 2023

NOTES

- Explanatory Statement setting out the material facts concerning each item of Special Businesses to be transacted at the General Meeting pursuant to Section 102 of the Companies Act, 2013, is annexed hereto and forms part of the Notice.
- 2. In view of the ongoing COVID-19 pandemic and pursuant to General Circulars, No. 14/2020 dated April 8, 2020, No.17/2020 dated April 13, 2020, No. 20/2020 dated May 5, 2020, No. 02/2021 dated January 13, 2021, No. 21/2021 dated December 14, 2021, No. 2/2022 dated May 5, 2022 and No. 10/2022 dated December 28, 2022 issued by the Ministry of Corporate Affairs (collectively referred to as 'MCA Circulars'), the Company is convening the 37th Annual General Meeting through Video Conferencing ('VC') or Other Audio- Visual Means ('OAVM') also send notice of the Meeting and other correspondence related thereto, through electronic mode without the physical presence of the Members.
- 3. In compliance with the said requirements of the MCA Circulars, electronic copy of the Notice along with the Annual Report for the financial year ended 31st March, 2023 consisting of financial statements including Board's Report, Auditors' Report and other documents required to be attached therewith (Collectively referred to as "Notice") have been sent only to those members whose e-mail ids are registered with the Company or the Demat Registrar or Depository Participants through electronic means and no physical copy of the Notice has been sent by the Company to any member. The Company shall send the physical copy of the Annual Report for FY2022-23 only to those members who specifically request for the same at: companysecretary@nclbuildtek.com.
- 4. The Notice for this Meeting along with requisite documents and the Annual Report for the financial year ended 2022-23 shall also be available on the Company's **website www.nclbuildek.com**.
- 5. In view of the MCA Circulars, no proxy shall be appointed by the members. However, corporate members are required to send to the Company/ RTA/ Scrutinizer, a certified copy of the Board Resolution, pursuant to section 113 of the Companies Act 2013, authorizing their representative to attend and vote at the Meeting through VC.
- 6. In terms of the aforesaid Circulars, the businesses set out in the Notice will be transacted by the members only through remote e-voting or through the evoting system provided during the meeting while participating through VC facility.
- 7. The facility of e-voting through the same portal provided by Central Depository Services (India) Limited (CDSL) will be available during the Meeting through VC also to those Members who do not cast their votes by remote e-voting prior to the Meeting. Members, who cast their votes by remote e-voting, may attend the Meeting through VC but will not be entitled to cast their votes once again.
- 8. Pursuant to the provisions of Section 108 of the Companies Act, 2013 read with the Companies (Management and Administration) Rules, 2014 the company is providing e-voting facility to enable shareholders to cast their vote electronically on all the resolutions set forth in the Notice to the 37th General Meeting to be held on Tuesday, 26th September, 2023 at 10.30 am. The company has engaged the services of Central Depository Services (India) Limited (CDSL) to provide the facility of voting through electronic means to the members to enable them to cast their votes electronically in respect of all the businesses to be transacted at the aforesaid Meeting.
- 9. The Register of Members and Share Transfer Registers of the Company will remain closed from **16th September**, **2023 (Saturday) to 26th September**, **2023 (Tuesday) (both days inclusive)** for the purpose of payment of dividend and Annual General Meeting.
- 10. Payment of final dividend for the FY 2022-23 as recommended by the Board of Directors, if approved at this meeting, will be made to those members whose names are on the Company's Register of Members on Friday,15th September, 2023 (cut-off date) and those whose names appear as Beneficial Owners as at the close of the business hours on Friday, 15th September, 2023 as per the details to be furnished by the Depositories, viz. National Securities Depository Limited (NSDL) and Central Depository Services (India) Limited (CDSL) for this purpose.
- 11. Pursuant to Finance Act 2020, dividend income will be taxable in the hands of shareholders with effect from 1st April 2020 and the Company is required to deduct tax at source (TDS) from dividend paid to the members at the applicable rates. For the prescribed rates for various categories, the shareholders are requested to refer to the Finance Act, 2020 and amendments thereof.
- 12. Updation of mandate for receiving dividend directly in bank account through Electronic Clearing System (ECS Facility) or any other means in a timely manner:

Shares held in physical form: Members holding shares in physical form are requested to send the following details/ documents to the Company viz. NCL Buildtek Limited (Formerly NCL Alltek & Seccolor Ltd) at #10-3-162, 5th Floor, NCL Pearl, Sarojini Devi Road, Opp. Hyderabad Bhawan, East Marredpally, Secunderabad, Telangana -500026, latest by **Friday, 15th September, 2023:**

- a). Self declaration Form along with supporting documents. The said form is available on the website of the Company at: www.nclbuildtek.com.
- b). Cancelled cheque in original, bearing the name of the Member or first holder, in case shares are held jointly. In case name of the holder is not available on the cheque, kindly submit the following documents:
 - i. Cancelled cheque in original;
 - ii. Bank attested legible copy of the first page of the Bank Passbook/ Bank Statement bearing the names of the account holders, address, same bank account number and type as on the cheque leaf and full address of the bank branch.
- c). Self-attested copy of the PAN Card of all the holders; and
- d) Self-attested copy of any document (such as Aadhaar Card, Driving License, Election Identity Card, Passport) in support of the address of the first holder as registered with the Company.

Further, Members are requested to refer to process detailed on the website of the Company at: www.nclbuildtek.com and proceed accordingly.

Shares held in electronic form: Members holding shares in electronic form may please note that their bank details as furnished by the respective DPs to the Company will be considered for remittance of dividend as per the applicable regulations of the DPs and the Company will not be able to accede to any direct request from such Members for change/ addition/deletion in such bank details. Accordingly, the Members holding shares in electronic form are requested to ensure that their Electronic Bank Mandate is updated with their respective DPs by Friday, 15th September, 2023.

Further, please note that instructions, if any, already given by Members in respect of shares held in physical form, will not be automatically applicable to the dividend paid on shares held in electronic form. For Members who are unable to receive the dividend directly in their bank account through Electronic Clearing Service or any other means, due to non-registration of the Electronic Bank Mandate, the Company shall dispatch the Warrant/Bankers' Cheque/Demand Draft through postal service.

- 13. The attendance of the Members attending the AGM through VC/OAVM will be counted for the purpose of ascertaining the quorum under Section 103 of the Companies Act, 2013.
- 14. The members who have not yet registered their e-mail ids with the Company can register their email ids and contact nos. with the Company for paperless communication by filling the **GO GREEN Form** in the Annual Report at page no. 97, and submit the same to the company through email to the Secretarial Department on: **companysecretary@nclbuildtek.com** or **040-68313333** for registering their e-mail ids on or before **15th September, 2023 (cut-off date).** The Company shall send the Notice to such members whose e-mail ids get registered within the aforesaid time enabling them to participate in the meeting and cast their votes.
- 15. If there is any change in the e-mail ID already registered with the Company, members are requested to immediately notify such change to the Company in respect of shares held in physical form and to DPs in respect of shares held in electronic form.
- 16. Any person, who acquires shares of the Company and becomes Member of the Company after the date of sending of this Notice and holds shares as on the cut-off date i.e. **15th September**, **2023** can cast the vote by following the instructions as mentioned in this Notice.
- 17. Queries on the accounts and operations of the Company or the businesses covered under the Notice may be sent to: companysecretary@nclbuildtek.com at least **Ten(10)** days in advance of the meeting so that the answers may be made readily available at the meeting.

18. Unclaimed Dividends:

- a. In terms of Sections 124 and 125 of the Companies Act, 2013 read with the Investor Education and Protection Fund Authority (Accounting, Audit, Transfer and Refund) Rules, 2016 (as amended) (the "IEPF Rules"), the Company has transferred the unpaid or unclaimed dividend declared up to the financial year 2014-15 to the Investor Education and Protection Fund (the IEPF) established by the Central Government (GOI).
- b. Members may claim refund of their dividend which has been transferred in IEPF from the IEPF Authority by following the procedure as prescribed under the IEPF Authority (Accounting, Audit, Transfer and Refund) Rules, 2016 (as amended from time to time).
- c. The Company has uploaded the details of unpaid and unclaimed amounts lying with the Company as on 31st March, 2023 on the website of the Company. The Members who have not yet claimed the dividends are requested to approach to the Company for dividend payment.
- d. Members are requested to note that pursuant to the provisions of the Companies Act, 2013 and the IEPF Rules, the Company is also required to transfer the shares to the IEPF Suspense Account in respect of which dividends remained unpaid/ unclaimed for a period of seven consecutive years or more. In compliance with the said requirements, the Company has transferred shares which were liable to be transferred in favour of IEPF authority in the prescribed manner. Such shares could be claimed from IEPF authority by filing **Form No.IEPF-5** in the prescribed manner. The details thereof are available on the website of the Company.
- e. The Shareholders are requested to note that, the Company had sent reminders to the Shareholders whose dividends are remained unpaid /unclaimed over a period of 7 years. These shares are due to transfer to IEPF by October 2023. The Details are available on the Company website at:www.nclbuildtek.com
- The Register of Directors and Key Managerial Personnel and their shareholding maintained under Section 170 of the Companies Act, 2013 and the Register of Contracts and Arrangements in which Directors are interested maintained under Section 189 of the Companies Act, 2013 shall be made available only in electronic form for inspection during the Meeting through VC which can be accessed at: www.nclbuildtek.com
- 20. All other relevant documents referred to in the accompanying notice/explanatory statement Notice will also be available for electronic inspection without any fee by the members from the date of circulation of this Notice up to the date of General Meeting, i.e. September 26, 2023. Members seeking to inspect such documents can send an email to: companysecretary@nclbuildtek.com
- 21. Ms. D Soumya, Practicing Company Secretary (COP No- 13199) has been appointed as the Scrutinizer to scrutinize the e-voting process in a fair and transparent manner. The Scrutinizer shall within a period not exceeding two (2) working days from the conclusion of the E-voting period unblock the votes in the presence of at least two (2) witnesses not in the employment of the Company and make a Scrutinizer's report of the Votes cast in favour or against, if any, for thwith to the Chairman of the Company.
- 22. Circular of Ministry of Corporate Affairs dated September 10, 2018, which provides that from 2nd October 2018 transfer of securities would not be processed unless the securities are held in the dematerialized form with a depository. In view of the same, now the shares cannot be transferred in the physical mode. Members holding shares in physical form are therefore requested to Dematerialise their holdings immediately. However, members can continue to make request for transmission or transposition of securities held in physical form

- 23. Shareholders are further requested to note that any Corporate Actions namely Bonus Issues/ Rights Issue/any other Issue of Securities by the Unlisted Public Company to be made only in Dematerialized form. Therefore all the shareholders are requested to dematerialise their respective holdings. The Company has admitted its shares with NSDL & CDSL for Dematerialization. The ISIN Number is: INE243S01010
- 24. Shareholders holding share certificates in the name of "NCL Seccolor Limited" or "Alltek Coating Products Ltd." are requested to surrender the original share certificates to the Company at its registered office address in exchange of which the Company will issue new share certificates of "NCL Buildtek Ltd".
- 25. The Shareholders are requested to lodge the share certificate of "NCL Alltek & Seccolor Ltd" or "NCL Buildtek Limited" for Dematerialization instead of share certificates in the name of "NCL Seccolor Limited" or "Alltek Coating Products Ltd." to avoid the Rejection of Demat requests.
- 26. Individual shareholders can avail the facility of nomination. Shareholders holding shares in physical form may write to the Company for assistance. Shareholders holding in electronic form may approach their DP with whom they maintain their account quote ledger Folio/Client ID in all the correspondence.
- 27. The investors may contact the Company Secretary for redressal of their grievances/queries. For this purpose, they may either write to the Registered office address or e-mail their grievances/queries to the Company Secretary at the following e-mail address at:companysecretary@nclbuidltek.com or Dial: 040-68313333; Direct Line: 040-68313346

In accordance with the aforementioned MCA Circulars, the Company has appointed Central Depository Services (India) Limited for providing the VC facility to the members for participating in the Meeting. The members are requested to follow the following instructions in order to participate in the Meeting through VC mechanism:

- Refer the detailed E-voting instruction for knowing the login-id and password for joining the meeting which is part of this Notice;
- The facility for joining the Meeting shall be kept open 30 minutes before the time scheduled to start the meeting i.e. 10.30 am and 30 minutes after the start of the meeting i.e. till 11.00 am.

SHAREHOLDER INSTRUCTIONS FOR E-VOTING & JOINING VIRTUAL MEETINGS

- 1. In line with the Ministry of Corporate Affairs (MCA) Circular No. 17/2020 dated April 13, 2020, the Notice calling the AGM has been uploaded on the website of the Company at: www.nclbuildtek.com. The AGM Notice is also disseminated on the website of CDSL (agency for providing the Remote e-Voting facility and e-Voting system during the AGM)i.e., www.evotingindia.com.
- 2. The AGM has been convened through VC/OAVM in compliance with applicable provisions of the Companies Act, 2013 read with MCA Circular No.14/2020 dated April 8, 2020 and MCA Circular No.17/2020 dated April 13, 2020 and MCA Circular No.20/2020 dated May 05, 2020, MCA Circular No.02/2021 dated January 13, 2021, MCA Circular No.02/2022 dated 05th May, 2022, and MCA Circular No.10/2022 dated December 28, 2022.

THE INTRUCTIONS FOR SHAREHOLDRES FOR REMOTE E-VOTING ARE AS UNDER:

- a) The voting period begins at **09:00 am on 23rd September 2023 and ends at 5:00 pm on 25th September 2023.** During this period shareholders of the Company, holding shares either in physical form or in dematerialized form, as on the cut-off date **15th September, 2023** may cast their vote electronically. The e-voting module shall be disabled by CDSL for voting thereafter.
- b) Shareholders who have already voted prior to the meeting date would not be entitled to vote at the meeting venue.
- c) Login method for e-Voting and joining virtual meetings for Individual shareholders holding securities in Demat mode is given below:

Type of shareholders	Login Method	
Individual Shareholders holding securities in Demat mode with CDSL Depository	1) Users who have opted for CDSL Easi / Easiest facility, can login through their existing user id and password. Option will be made available to reach e-Voting page without any further authentication. The users to login to Easi / Easiest are requested to visit cdsl website www.cdslindia.com and click on login icon New System Myeasi Tab.	
	After successful login the Easi / Easiest user will be able to see the e-Voting option for eligible companies where the evoting is in progress as per the information provided by company. On clicking the evoting option, the user will be able to see e-Voting page of the e-Voting service provider for casting your vote during the remote e-Voting period or joining virtual meeting & voting during the meeting. Additionally, there is also links provided to access the system of all e-Voting Service Providers, so that the user can visit the e-Voting service providers' website directly.	
	 If the user is not registered for Easi/Easiest, option to register is available at cdsl website <u>www.cdslindia.com</u> and click on login & New System Myeasi Tab and then click on registration option. 	
	4) Alternatively, the user can directly access e-Voting page by providing Demat Account Number and PAN No. from a e-Voting link available on www.cdslindia.com home page. The system will authenticate the user by sending OTP on registered Mobile & Email as recorded in the Demat Account. After successful authentication, user will be able to see the e-Voting option where the e-Voting is in progress and also able to directly access the system of all e-Voting Service Providers.	

Individual Shareholders holding
securities in Demat mode with
NSDL Depository

- If you are already registered for NSDL IDeAS facility, please visit the e-Services website of NSDL. Open web browser by typing the following URL: https://eservices.nsdl.com either on a Personal Computer or on a mobile. Once the home page of e-Services is launched, click on the "Beneficial Owner" icon under "Login" which is available under 'IDeAS' section. A new screen will open. You will have to enter your User ID and Password. After successful authentication, you will be able to see e-Voting services. Click on "Access to e-Voting" under e-Voting services and you will be able to see e-Voting page. Click on company name or e-Voting service provider name and you will be re-directed to e-Voting service provider website for casting your vote during the remote e-Voting period or joining virtual meeting & voting during the meeting.
- If the user is not registered for IDeAS e-Services, option to register is available at https://eservices.nsdl.com.
 Select "Register Online for IDeAS "Portal or click at https://eservices.nsdl.com/SecureWeb/IdeasDirectReg.jsp
- 3) Visit the e-Voting website of NSDL. Open web browser by typing the following URL: https://www.evoting.nsdl.com/ either on a Personal Computer or on a mobile. Once the home page of e-Voting system is launched, click on the icon "Login" which is available under 'Shareholder/Member' section. A new screen will open. You will have to enter your User ID (i.e. your sixteen digit demat account number hold with NSDL), Password/OTP and a Verification Code as shown on the screen. After successful authentication, you will be redirected to NSDL Depository site wherein you can see e-Voting page. Click on company name or e-Voting service provider name and you will be redirected to e-Voting service provider website for casting your vote during the remote e-Voting period or joining virtual meeting & voting during the meeting

Individual Shareholders (holding securities in demat mode) login through their **Depository Participants (DP)**

You can also login using the login credentials of your demat account through your Depository Participant registered with NSDL/CDSL for e-Voting facility. After Successful login, you will be able to see e-Voting option. Once you click on e-Voting option, you will be redirected to NSDL/CDSL Depository site after successful authentication, wherein you can see e-Voting feature. Click on company name or e Voting service provider name and you will be redirected to e-Voting service provider website for casting your vote during the remote e-Voting period or joining virtual meeting & voting during the meeting.

The instructions for remote e-voting through Depository Participants are as under:

You can also login using the login credentials of your demat account through your Depository Participant registered with NSDL/CDSL for e-Voting facility. After successful login, you will be able to see e-Voting option. Once you click on e-Voting option, you will be redirected to NSDL/CDSL Depository site after successful authentication, wherein you can see e-Voting feature. Click on company name or e-Voting service provider name and you will be redirected to e-Voting service provider website for casting your vote during the remote e-Voting period or joining virtual meeting & voting during the meeting.

Important note: Members who are unable to retrieve User ID/ Password are advised to use Forget User ID and Forget Password option available at abovementioned website

Helpdesk for Individual Shareholders holding securities in demat mode for any technical issues related to login through Depository i.e. CDSL and NSDL

Login type	Help details
Individual Shareholders holding securities in Demat mode with CDSL	Members facing any technical issue in login can contact CDSL helpdesk by sending a request at helpdesk.evoting@cdslindia.com or contact at toll free no. 1800 22 55 33
Individual Shareholders holding securities in Demat mode with NSDL	Members facing any technical issue in login can contact NSDL helpdesk by sending a request at evoting@nsdl.co.in or call at toll free no.1800 1020 990 and 1800 22 44 30

- d) Login method for e-Voting and joining virtual meetings for Physical shareholders and shareholders other than individual holding in Demat form.
 - 1) The shareholders should log on to the e-voting website www.evotingindia.com.
 - 2) Click on "Shareholders" module.
 - 3) Now enter your User ID
 - a. For CDSL: 16 digits beneficiary ID,
 - b. For NSDL: 8 Character DP ID followed by 8 Digits Client ID,
 - c. Shareholders holding shares in Physical Form should enter Folio Number registered with the Company.
 - 1) Next enter the Image Verification as displayed and Click on Login.
 - 5) If you are holding shares in demat form and had logged on to www.evotingindia.com and voted on an earlier e-voting of any company, then your existing password is to be used.
 - 6) If you are a first-time user follow the steps given below:

For Physical shareholders and other than individual shareholders holding shares in Demat.	
PAN	Enter your 10digit alpha-numeric *PAN issued by Income Tax Department (Applicable for both demat shareholders as well as physical shareholders) • Shareholders who have not updated their PAN with the Company/Depository Participant are requested to use the sequence number sent by Company/RTA or contact Company/RTA.
Dividend Bank Details OR Date of Birth (DOB)	Enter the Dividend Bank Details or Date of Birth (in dd/mm/yyyy format) as recorded in your demat account or in the company records in order to login. • If both the details are not recorded with the depository or company, please enter the member id / folio number in the Dividend Bank details field.

- e) After entering these details appropriately, click on "SUBMIT" tab.
- f) Shareholders holding shares in physical form will then directly reach the Company selection screen. However, shareholders holding shares in demat form will now reach 'Password Creation' menu wherein they are required to mandatorily enter their login password in the new password field. Kindly note that this password is to be also used by the demat holders for voting for resolutions of any other company on which they are eligible to vote, provided that company opts for e-voting through CDSL platform. It is strongly recommended not to share your password with any other person and take utmost care to keep your password confidential.
- g) For shareholders holding shares in physical form, the details can be used only for e-voting on the resolutions contained in this Notice.
- h) Click on the EVSN for the relevant < NCL BUILDTEK LIMITED > on which you choose to vote.
- i) On the voting page, you will see "RESOLUTION DESCRIPTION" and against the same the option "YES/NO" for voting. Select the option YES or NO as desired. The option YES implies that you assent to the Resolution and option NO implies that you dissent to the Resolution.
- J) Click on the "RESOLUTIONS FILE LINK" if you wish to view the entire Resolution details.
- k) After selecting the resolution, you have decided to vote on, click on "SUBMIT". A confirmation box will be displayed. If you wish to confirm your vote, click on "OK", else to change your vote, click on "CANCEL" and accordingly modify your vote.
- Once you "CONFIRM" your vote on the resolution, you will not be allowed to modify your vote.
- m) You can also take a print of the votes cast by clicking on "Click here to print" option on the Voting page.
- n) If a demat account holder has forgotten the login password then Enter the User ID and the image verification code and click on Forgot Password & enter the details as prompted by the system.
- o) There is also an optional provision to upload BR/POA if any uploaded, which will be made available to scrutinizer for verification.
- p) Additional Facility for Non Individual Shareholders and Custodians For Remote Voting only.
 - Non-Individual shareholders (i.e. other than Individuals, HUF, NRI etc.) and Custodians are required to log on to www.evotingindia.com and register themselves in the "Corporates" module.
 - A scanned copy of the Registration Form bearing the stamp and sign of the entity should be emailed to <u>helpdesk.evoting@cdslindia.com.</u>
 - After receiving the login details a Compliance User should be created using the admin login and password. The Compliance User would be able to link the account(s) for which they wish to vote on.
 - The list of accounts linked in the login will be mapped automatically & can be delink in case of any wrong mapping.
 - It is Mandatory that, a scanned copy of the Board Resolution and Power of Attorney (POA) which they have issued in favour of the Custodian, if any, should be uploaded in PDF format in the system for the scrutinizer to verify the same.
 - Alternatively Non Individual shareholders are required mandatory to send the relevant Board Resolution/ Authority letter etc. together with attested specimen signature of the duly authorized signatory who are authorized to vote, to the Scrutinizer and to the Company at the email address companysecretary@nclbuildtek.com, if they have voted from individual tab & not uploaded same in the CDSL e-voting system for the scrutinizer to verify the same.

INSTRUCTIONS FOR SHAREHOLDERS ATTENDING THE AGM THROUGH VC/OAVM ARE AS UNDER:

- 1. The procedure for attending meeting & e-Voting on the day of the AGM/EGM is same as the instructions mentioned above for e-voting.
- 2. The link for VC/OAVM to attend meeting will be available where the EVSN of Company will be displayed after successful login as per the instructions mentioned above for e-voting.
- 3. Shareholders who have voted through Remote e-Voting will be eligible to attend the meeting. However, they will not be eligible to vote at the AGM/EGM.
- 4. Shareholders are encouraged to join the Meeting through Laptops / IPads for better experience.
- 5. Further shareholders will be required to allow Camera and use Internet with a good speed to avoid any disturbance during the meeting.
- 6. Please note that Participants Connecting from Mobile Devices or Tablets or through Laptop connecting via Mobile Hotspot may experience Audio/Video loss due to Fluctuation in their respective network. It is therefore recommended to use Stable Wi-Fi or LAN Connection to mitigate any kind of aforesaid glitches.
- 7. Shareholders who would like to express their views/ask questions during the meeting may register themselves as a speaker by sending their request in advance atleast 10 days prior to meeting mentioning their name, demat account number/folio number, email id, mobile number at companysecretary@nclbuildtek.com. The shareholders who do not wish to speak during the AGM but have queries may send their queries in advance 10 days prior to meeting mentioning their name, demat account number/folio number, email id, mobile number at companysecretary@nclbuildtek.com. These queries will be replied to by the company suitably by email.
- 8. Those shareholders who have registered themselves as a speaker will only be allowed to express their views/ask questions during the meeting.
- 9. Only those shareholders, who are present in the AGM/EGM through VC/OAVM facility and have not casted their vote on the Resolutions through remote e Voting and are otherwise not barred from doing so, shall be eligible to vote through e-Voting system available during the EGM/AGM.
- 10. If any Votes are cast by the shareholders through the e-voting available during the EGM/AGM and if the same shareholders have not participated in the meeting through VC/OAVM facility, then the votes cast by such shareholders may be considered invalid as the facility of e-voting during the meeting is available only to the shareholders attending the meeting.

PROCESS FOR THOSE SHAREHOLDERS WHOSE EMAIL ADDRESSES ARE NOT REGISTERED WITH THE DEPOSITORIES & COMPANY FOR OBTAINING LOGIN CREDENTIALS FOR E-VOTING FOR THE RESOLUTIONS PROPOSED IN THIS NOTICE:

- 1. For Physical shareholders- please provide necessary details like Folio No., Name of shareholder, scanned copy of the share certificate (front and back), PAN (self attested scanned copy of PAN card), AADHAR (self attested scanned copy of Aadhar Card) by email to **companysecretary@nclbuildtek.com**.
- 2. For Demat shareholders Please update your email id & mobile no. with your respective Depository Participant (DP)
- 3. For Individual Demat shareholders Please update your email id & mobile no. with your respective Depository Participant (DP) which is mandatory while e Voting & joining virtual meetings through Depository.

If you have any queries or issues regarding attending AGM & e-Voting from the CDSL e-Voting System, you can write an email to helpdesk.evoting@cdslindia.com or contact attoll free no. 1800 22 55 33

All grievances connected with the facility for voting by electronic means may be addressed to Mr. Rakesh Dalvi, Sr. Manager, (CDSL,) Central Depository Services (India) Limited, A Wing, 25th Floor, Marathon Futurex, Mafatlal Mill Compounds, N M Joshi Marg, Lower Parel (East), Mumbai - 400013 or send an email to helpdesk.evoting@cdslindia.com or call toll free no. 1800 22 55 33.

By order of the Board For NCL Buildtek Limited (formerly NCL Alltek & Seccolor Ltd.)

U. Divya Bharathi Company Secretary (Membership No: A31170)

Place: Hyderabad Date: August 10, 2023

STATEMENT CONTAINING MATERIAL FACTS (PURSUANT TO THE PROVISIONS OF SECTION 102 OF THE COMPANIES ACT, 2013)

ITEM NO.05:

On the recommendations of the Nomination and Remuneration Committee Mr. Kalidindi Gautam was appointed by the Board of Directors as an Additional Director of the Company with effect from 10th November, 2022. In terms of Section 161 of the Companies Act, 2013, he holds office till the date of the Annual General Meeting. The proposed Resolution seeks the appointment of Mr. Kalidindi Gautam as a Director liable to retire by rotation.

The Brief profile of Mr. Kalidindi Gautam is furnished under **Annexure-A** to this Notice and forms part of this explanatory statement.

Mr. Kalidindi Gautam holds 7,76,486 equity shares of the Company.

Mr. Kalidindi Gautam is a Son of Mr. K Madhu, a co-founder and former Managing Director and later Vice Chairman of the Board of the Company.

None of the Directors nor any Key Managerial Personnel, except Mr. K. Madhu, Ex-Director are deemed to be interested in the proposed resolution.

The Board recommends the Ordinary Resolution as set out at Item **No.05** of the Notice for approval by the Members.

ITEM NO.06:

Mr. Kamlesh Gandhi (aged about 73 years) who has been appointed as an Independent Director by the period of five years from 14th March 2018 and confirmed at the 32nd Annual General Meeting held on 22nd December 2018 completed his first tenure as Independent Director on 13th March 2023. In terms of Section 149(10) he is eligible for re-appointment for the second term of Five years on passing a special resolution by the Company. Based on the recommendation of the Nomination and Remuneration Committee, the Board of Directors reappointed Mr. Kamlesh Gandhi as Independent Director for the Second term in its meeting held on 22nd February 2023. The Board recommends the reappointment of Mr. Kamlesh Gandhi (DIN: 00004969), as an Independent Director for the Second term of five years starting from March 14, 2023 to March 13, 2028. In terms of section 149 of the Companies Act 2013 Independent Directors are not liable for retirement by rotation.

Mr. Kamlesh Gandhi has an eminent career as Director/Chairman of various public limited Companies. The Board felt his counsel and guidance has been of immense help. He brings to the Board invaluable insights arising out of his knowledge of sound corporate practices. The Board feels its desirable to continue to avail his services as an Independent Director.

The Brief profile of Mr. Kamlesh Gandhi is furnished under **Annexure-A** to this Notice and forms part of this explanatory statement.

Mr. Kamlesh Gandhi fulfills the condition for his re-appointment as an Independent Director as specified in the Companies Act 2013 and he is independent of the management. As a measure of good corporate practices, it is proposed to obtain the consent of the shareholders for continuance of Mr. Kamlesh Gandhi as Independent Director even after he attains the age of 75 years during his Second tenure.

The Board therefore recommends that the resolution be passed. He Holds Nil Shares in the Company.

Mr. Kamlesh Gandhi may be treated as interested in this resolution.

None of the other Directors/Key Managerial Personnel of the Company/their relatives are, in any way concerned or interested, financially or otherwise, in this resolution.

ITEM NO.07:

The Board, on the recommendation of the Audit Committee held on 10th August 2023 approved the appointment of M/s. SR and Associates as the Cost Auditors of the Company to conduct Cost Audits for Steel Profiles and Steel Windows of the Company for the year ending 31st March, 2024, at a remuneration of Rs. 82,500/- (Rupees Eighty Two Thousand Five hundred Only).

In accordance with the provisions of Section 148 of the Act read with the Rules, the remuneration payable to the Cost Auditors has to be ratified by the Shareholders of the Company.

The Board recommends the resolution for the approval of the Shareholders.

None of the Directors or Key Managerial Personnel of the Company or their relatives is, in any way, concerned or interested in this Resolution.

Annexure- A to the Notice

Brief profile of Mr. Kalidindi Gautam

Mr. K. Gautam has a Bachelor's degree in Business Management from ICFAI, Hyderabad and a Master's in Entrepreneurship and Business Management from University of Bedfordshire, UK.

He started his career with NCL Industries Ltd as a Management Trainee in 2007 and gained an all-round exposure in all the aspect of business manufacturing, marketing and project management. At different stages, he headed the plant operations and marketing efforts in Boards and Cement Divisions and also headed the Project Implementation Team of the Boards Plant in Paonta Saheb.

He was elevated to the Board of NCL Industries Ltd as an Executive Director in 2009 and has proven to be an able lieutenant of the Managing Director. His abilities and leadership qualities were in full display when he ensured maintenance of production at the cement plant during the lockdown period when the COVID-19 pandemic was at its peak. In recognition to his contribution, their Board appointed him as the Joint Managing Director from January 2021.

Mr. K Gautam was appointed as the Managing Director of the NCL Industries Ltd from October 2022 onwards.

Mr. K Gautam is also Non-Executive Director in Tern Distilleries (P) Ltd. He Holds 7,76,486 Equity shares in the Company.

Brief Profile of Mr. Kamlesh Gandhi

Mr. Kamlesh Gandhi, a Commerce Graduate, who is 73 years of age, is associated with Capital and Financial Markets in India for the past 46 years and was member of the BSE for 14 years from 1981 to 1995. He was a Director on the Board of Association of Merchant Bankers of India for 4 years from inception of the Association. As a Merchant Banker, he is instrumental in raising funds for over 325 capital issues and is involved in placement of equities of several companies with retail, high net worth and institutional investors, both domestic and overseas.

He was the Guest Speaker at Training Institutes of Banks and Bankers Training College of RBI, on Merchant Banking Activities. He was a Non Executive Director of several companies including Dr Reddy's Group and Raasi Group, Sundaram Clayton Limited. He is involved in advising several NRI investors including many high-net-worth NRI's.

He was Chairman and Managing Director of CIFCO Limited (Investment Banking); Executive Director and Later Senior Advisor at CENTRUM Capital Limited, Advisor Fortune Financial Services Limited and Country Head at Religare Markets Limited.

Mr. Gandhi is Non-Executive Independent Director of the following companies:

Kirloskar Electric Company Limited Bhagyanagar India Limited NCL Industries Limited NCL Buildtek Limited

He is also the Chairman of the last two companies named above. He is a member of the Advisory Council and Investment Committee of a mid-size PE fund.

Brief Profile of Ms. Kalidindi Pooja

Proposer of the Candidature of Ms. Kalidindi Pooja, as Director in place of Mr. Ashven Datla has furnished the following profile to be included in the notice.

Ms. Pooja Kalidindi, aged about 39 years is a graduate in commerce and PGDM with specialization in Finance and Marketing. She has completed Management Development programme Strategic Management from Indian

Institute of Management, Kozhikode (IIMK). Ms. K Pooja has been associated with the NCL Buildtek Ltd. since 2011.

She is in whole-time employment of NCL Buildtek Ltd as President, Walls Division. She has been associated with the company for over 12 years, and has held several positions in Accounts & Finance, HR, Purchase and marketing functions.

She holds directorships in the Companies NCL Industries Ltd, NCL Homes Ltd, NCL Holdings (A&S) Ltd, Hampi Energy Ltd, Eastern Ghat Renewable Energy Ltd., Kakatiya Industries Ltd & Maddi Constructions Pvt. Ltd.

She is the daughter of Late Mr. K Madhu, a co-founder and former Managing Director and later Vice Chairman of the Board of the Company. She is also the sister of Mr. K Gautam, a Non-Executive Director of the company and Spouse of Mr. Aditya Krishna Varma, Non-Executive Director. She holds 8,32,265 Equity Shares in the Company.

In the opinion of the proposer of the Resolution, she possesses necessary qualification and experience to be appointed as Director of the Company.

Your Directors have pleasure in presenting to you their report for the financial year ended 31st March 2023.

FINANCIAL RESULTS

The Audited Balance Sheet of your company as at 31st March 2023, the Statement of Profit and Loss for the year ended as on that date, the Consolidated financial statements and the report of the Auditors thereon are being circulated with this report. The salient features of the Standalone financial results are as follows:

Rs. Crores

K3. Clu			113. 010103
Particulars	Year ended 31.03.2023	Year ended 31.03.2022	% of Growth
Revenue from Operations & Other Income (Gross)	453.62	408.23	11.12%
Profit before Interest & Depreciation (EBIDTA)	45.91	23.20	97.89%
Profit before Tax excluding exceptional items	18.21	1.53	1090.20%
Exceptional item (profit)	0.02	8.22	-99.79%
Profit/Loss Before Tax (EBT) including Exceptional Items	18.23	9.76	86.76%
Profit/Loss After Tax	13.45	6.96	93.25%
Interim Dividend	3.47	2.89	20.07%
Transfer to General Reserve	0.76	-	-

TRANSFER TO RESERVES

The Company has transferred Rs. 75.96 lakhs to the Reserves for the year under review.

OPERATIONS

Your Board is happy to report that your Company has made considerable progress on some of the expansion activities that were taken up last year. Construction of the new Windows plant near our Ratnapuri unit to consolidate uPVC and Aluminium windows, doors & profiles has been completed. uPVC manufacturing and supply to the fabrication units is now being handled out of this plant. Movement of Aluminium is currently underway.

Your Company has increased capacity of its Bhubaneshwar Windows plant to cater to the growth in the eastern market. Your Company has also started a new fabrication facility in Lucknow to support cost effective growth in that area.

As has been reported earlier, the volumes of the Coatings Division has witnessed notable growth in the Northern market, recording a 60% growth compared to pre-COVID years and has grown by 20% year-over-year in FY23. To support this growth, we are starting construction of a new facility in Neemrana in Rajasthan. Land has been acquired and we are finalizing plans.

IP0

Your Company's plans for an IPO continue to be on hold until an opportune time. Your directors currently do not see an urgent need to raise funds through a public issue.

MATERIAL CHANGES AFTER FINANCIAL YEAR

There are no other material changes or commitments affecting the financial position of the Company between the end of the year under review and the date of this Report.

DIVIDEND

Members are aware that the Directors declared and paid interim dividend @ 15% per Euity Share (i.e, Rs. 1.50 per Equity Share of Rs.10/- each) in February 2023. Your directors are pleased to recommend a further dividend of Rs.1.50 per Equity Share at the ensuing Annual General Meeting thus the aggregate dividend for the year 2022-23 stands at Rs.3.00 per Equity Share, if approved by the shareholders.

SUBSIDIARIES, ASSOCIATES AND JOINT VENTURES

The details of performance of the subsidiaries, associates and joint ventures, as required in Rule 8 (1) of the Companies (Accounts) Rules 2014, are contained in Annexure-I to this Report

DIRECTORS

With profound sorrow and regret your Directors report the demise of Sri. K Madhu, the co-founder of your company. He steered the fortunes of the company as Director, Managing Director and Vice Chairman for over three decades. His vision, guidance and network paved for the next leadership to take the company to new heights. His absence in our midst will be sorely missed.

Your Directors place on record their profound appreciation of the contribution made by Mr. K Madhu during his association with the company.

The following changes have taken place in the Board of Directors since the last Annual General Meeting.

Independent Directors

As has been mentioned in the last report, Mrs. Rajni Mishra, Independent Director of the Company resigned from the Board with effect from 31st May, 2022 due to her other personal commitments.

Your directors wish to place on record its profound appreciation of the valuable guidance and counsel provided by Mrs. Rajni Mishra as Chairperson of the Company.

Mr. Kalidindi Venkata Vishnu Raju who was appointed as Additional Director and Independent Director with effect from 30th July, 2022. The Appointment was approved in the previous Annual General Meeting.

Mr. Kamlesh Gandhi completed his first term as Independent Director on 13th March 2023. As per the recommendations of the Nomination and Remuneration Committee and the Board, the proposal for his reappointment for the Second term is being placed at the ensuing Annual General Meeting for the approval of shareholders.

All the Independent Directors, Mr. Kamlesh Gandhi, Mr. Niranjan Reddy and Mr. Kalidindi Venkata Vishnu Raju have furnished declarations that they meet the criteria of independence.

Non-Independent Directors and Executive Directors

Apart from the changes in the Board already reported in the last Annual Report, the following further changes have taken place in the Board of Directors during the financial year 2022-23.

Mr. Kalidindi Gautam was appointed as an Additional Director of the Company with effect from 10th November, 2022 and he holds the office till the ensuing Annual General Meeting. A resolution is being proposed at the ensuing Annual General Meeting for his appointment as Director.

Retirement by Rotation

Mr. K Ravi retires by rotation at the ensuing Annual General Meeting and is eligible for re-appointment.

Mr. Ashven Datla retires by rotation at the ensuing Annual General Meeting and is eligible for re-appointment. A notice has been received under Section 160 of Companies Act 2013 from a Shareholders signifying his intention to propose the appointment of Ms. Kalidindi Pooja as Director in place of Mr. Ashven Datla.

Necessary prerequisites like deposit of Rs. 1 lakh by the Proposer, consent of the proposed director and other requirements have been completed. A copy of the profile of Ms. Kalidindi Pooja as furnished by the Proposer is being circulated with the Notice convening the Meeting.

As required by Section 160 of the Companies Act 2013, the resolution proposing the appointment of Ms. Kalidindi Pooja as Director in place of Mr. Ashven Datla is being placed before the Annual General Meeting.

Mrs. Kalidindi Pooja is presently holds whole-time employment in the Company as President for marketing operations of the Walls Division of the Company and other additional responsibilities from 11th August' 2022. Hence, in case she is elected as a Director, she will be treated as a Whole time Director of the Company as defined under Section 2 (94) of the Companies Act, 2013,

Executive Directors

As already informed in the last report Mr. P Aditya Krishna Varma tenure as Executive Director ended on 31st July 2022. He has opted not to continue in any executive position of the Company. However, he continues in the Board as a Non-Executive Director.

Mr. Bh. Subbaraju, Managing Director, Mr. K Satya Subram and Mr. VVJ Raju, Executive Directors continue in their respective positions.

Board Meetings

During the period under review, Seven Board Meetings were held, viz., 31st May 2022, 30th July 2022, 23rd September 2022, 10th November 2022, 16th December 2022, 9th February 2023 and 22nd February 2023.

POLICY RELATING TO REMUNERATION OF DIRECTORS ETC

The Company has a Nomination and Remuneration Committee. The constitution of the committee and attendance of each member at the committee meetings held during the year under review is given below:

0 0	,	9	
Name of the Member	Designation	Category	Committee Meeting attended
Devireddy Niranjan Reddy*	Chairman	Independent Director	3
Kamlesh Suresh Gandhi	Member	Independent Director	4
Rajni Mishra**	Member	Independent Director	1
Ashven Datla	Member	Non-Executive Director	4
Kalidindi Venkata Vishnu Raju***	Member	Independent Director	1
Kalidindi Ravi****	Member	Non-Executive Director	1

- *. Mr. D. Niranjan Reddy was appointed as member of the Committee w.e.f. 05th July, 2022.
- **. Mrs. Rajni Mishra was resigned as a member of the Committee w.e.f. 31*1May, 2022.
- *** Mr. Kalidindi Venkata Vishnu Raju was appointed as member of the Committee w.e.f 09" February 2023
- **** Mr. K Ravi was appointed as member of the Committee w.e.f 09th February 2023

This Committee considers and recommends the remuneration payable to Executive Directors. During the year under review, four meetings of the Committee were convened on 31st May 2022, 30th July 2022, 10th November 2022 and 22nd February 2023.

Remuneration Policy:

The Nomination and Remuneration Committee has adopted a Nomination and Remuneration Policy which, inter alia, deals with the manner of selection of Directors, Key Managerial Personnel and other employees and the remuneration of Directors.

The remuneration policy of the Company is to make the compensation payable to the executive directors comparable to industry standards and commensurate with the performance of the concerned director, while adhering to the ceilings prescribed under the Statute. The copy of the remuneration policy can be accessed at the Company website at: www.nclbuildtek.com.

The remuneration/ compensation/ commission, etc. to the Directors and KMPs are determined by the Nomination and Remuneration Committee and recommended to the Board for approval. Such remuneration/ compensation/ commission, etc. are subject to the prior/ post approval of the shareholders of the Company wherever required.

AUDIT COMMITTEE

During the year under review, the Audit Committee consisted of Mr. Kamlesh Gandhi as Chairman, Mr. Ashven Datla, Mr. D Niranjan Reddy and Mr. Kalidindi Venkata Vishnu Raju as members.

There are no occasions where the Board had not accepted any recommendation of the Audit Committee.

COMMITTEES OF THE BOARD

The following are Committees of the Board as on 31st March, 2023:

- a) Stakeholders Relationship Committee
- b) Nomination and Remuneration Committee
- c) Corporate Social Responsibility Committee

BOARD EVALUATION

The Nomination & Remuneration Committee has laid down the evaluation criteria for performance evaluation of Independent Directors and other Executive and Non-Executive Directors of the company. The performance of each Independent Director has been evaluated by the other members of the Board

One separate meeting of the independent Directors was held on 09th February 2023 during the year under review. Independent directors evaluated the performance of other Executive and Non-Executive Directors and conveyed their views to other directors on the Board.

DIRECTORS' RESPONSIBILITY STATEMENT

In terms of Section 134(5) of the Companies Act, 2013, your Directors hereby confirm that

- (a). in the preparation of the annual accounts, the applicable accounting standards had been followed along with proper explanation relating to material departures;
- (b). the directors had selected such accounting policies and applied them consistently and made judgments and estimates that are reasonable and prudent so as to give a true and fair view of the state of affairs of the company at the end of the financial year and of the profit and loss of the company for that period;
- (c). the directors had taken proper and sufficient care for the maintenance of adequate accounting records in accordance with the provisions of this Act for safeguarding the assets of the company and for preventing and detecting fraud and other irregularities;

- (d). the directors have prepared the annual accounts on a going concern basis; and
- (e). the directors had devised proper systems to ensure compliance with the provisions of all applicable laws and that such systems were adequate and operating effectively.

LOANS, INVESTMENTS AND GUARANTEES

The particulars of Loans, Investments, and Guarantees under Section 186 of the Companies Act, 2013 are furnished below:

Rs. in Lakhs

Particulars	Financial Year 2022-23
A. Loans/Advances:	Nil
B. Investments including advances for investments:	
NCL Veka Ltd (formerly NCL Wintech India Limited)	1,130.70
NCL ASL Services Pvt. Ltd (formerly Span tile Mfg Co. Pvt. Ltd.)	70.00
NCL Buildtek & NCL Industries JV	400.00
C. Guarantees:	
Khandaleru Power Co. Ltd	500.00
Total	2100.70

RELATED PARTY TRANSACTIONS:

The details of the Related Party Transactions are furnished in Note No.48 of the Notes on the Stand-alone Financial Statement attached to this Report. All the related party transactions have been on an arms-length basis.

CONSERVATION OF ENERGY

The prescribed information on conservation of energy, technology absorption and foreign exchange outgo is contained in **Annexure-II** to this Report.

Your Company continues to be conscious of the need for conservation of energy, and wherever feasible, effective steps for energy conservation are taken

RISK MANAGEMENT

The Company has in place a mechanism to identify, assess, monitor and mitigate various risks to key business objectives. Major risks identified by the businesses and functions are systematically addressed through mitigating actions on a continuing basis by the Risk Management Committee.

In the opinion of the Board, there are no elements of risk at present, which threaten the existence of the Company.

CORPORATE SOCIAL RESPONSIBILITY

The Company firmly believes that the industry owes duty of welfare to the society at large and it shall pursue the commitment of Social Responsibility and carry out the social work directly and/or through other registered welfare organizations.

The Company's policy on Corporate Social Responsibility (CSR) spells out priority areas to deploy CSR funds for promotion of Education, Women Welfare, Health care and Social Infrastructure Development. The detailed CSR policy and CSR Annual Action plan for FY 2023-24 is available on the Company's website at: www.nclbuildtek.com.

The Annual report on CSR for the FY 2022-23 is enclosed as the **Annexure-III** to this report.

VIGIL MECHANISM

Your Company believes in promoting a fair, transparent, ethical and professional work environment. The Board of Directors of the Company pursuant to the provisions of Section 177 of the Companies Act, 2013 has framed "Whistle Blower Policy" for Directors and employees of the Company for reporting the genuine concerns or grievances or cases of actual or suspected, fraud or violation of the Company's code of conduct and ethics policy. The Whistle Blower Policy of the Company is available on the Company's website at: www.nclbuildtek.com.

During the financial year 2022-23, No complaints were received by the Company.

INTERNAL FINANCIAL CONTROLS

The Company has adequate systems of internal financial controls to safeguard and protect its assets from unauthorized use or misappropriation. All the financial transactions are properly authorized, recorded and reported to the Management. The Company follows all the applicable Accounting Standards for proper maintenance of books of accounts for financial reporting.

DISCLOSURE UNDER THE SEXUAL HARASSMENT OF WOMEN AT WORKPLACE (PREVENTION, PROHIBITION AND REDRESSAL) ACT, 2013

The Company is committed to provide a safe and conducive work environment to its employees. The Anti-Sexual Harassment Policy making of the company is Gender Neutral, encompassing the provisions of the Act in letter and spirit and is applicable to all. Copy of the Policy is available on the Company's website at: www.nclbuildtek.com.

Your Directors state that during the year under review, there were no cases filed pursuant to the aforesaid Act.

EXTRACT OF ANNUAL RETURN

As required by Section 134(3)(a) of the Companies Act, 2013, the extract of Annual Return, can be accessed on the Company's website at: www.nclbuildtek.com.

FIXED DEPOSITS

As required by Rule 8(5) of the Companies (Accounts) Rules, 2014, the details relating to fixed deposits are as follows:

(a) Accepted during the year : Rs.1046.35 Lakhs

(b) remained unpaid or unclaimed

as at the end of the year : Rs. Nil

(c) whether there has been any default in repayment of deposits or payment of interest thereon during the year.

interest thereon during the year : No

The Company has repaid all the matured deposits that have been claimed, and there have been no defaults in payment of interest or repayment of principal.

The details of deposits received from the directors/ relatives of directors during the year under review in terms of MCA Notification No.GSR695(E) dated 15th September, 2015 are as under:

Name of the Director/Relative of Director	Amount (Rs. In Lakhs)	Relationship
Sonali K Gandhi	5.00	Wife of Mr. Kamlesh Gandhi, Independent Director
Kamlesh Suresh Gandhi	30.00	Independent Director

The Deposits are in compliance with Chapter V of the Act.

Unclaimed Dividends and Investor Education & Protection Fund (IEPF)

As on 31st March 2023, Rs. 77,84,819.50/- of Unpaid Dividends remained unclaimed by shareholders for various years.

During the period under review, the Company has transferred Rs.7,41,495/-relating to unpaid Dividend for the Financial Year 2014-15 to the Investor Education Protection Fund (IEPF). Further, as required by Section 124 of Companies Act, 2013 and the rules made there under a total of 12,208 Equity shares of Rs. 10/- each were transferred to IEPF in October 2022.

Pursuant to the provisions of the IEPF Rules, the Company has sent three individual notices to the latest available addresses of the shareholders whose dividends are lying unpaid/unclaimed for the last seven consecutive years or more, Inter alia, providing details of shares to be transferred to IEPF Authority. These shares are due to transfer to IEPF by October, 2023.

AUDITORS

STATUTORY AUDITORS

At the 36th Annual General Meeting (AGM) held on September 23, 2022, the Members had approved the re-appointment of M/s. Anant Rao & Mallik, Chartered Accountants (Firm Registration No.006266S) as the Statutory Auditors to hold office for a Second term of 5 (five) years commencing from the conclusion of the 36th AGM until the conclusion of the 41st AGM to be held in the year 2027 and they continue their office.

The Auditors' Report for the FY 2022-23 does not contain any qualification. Notes to Accounts and Auditors' remarks in their report are self-explanatory and do not call for any further comments.

COSTAUDIT

M/s S.R. and Associates, Cost Accountants have been reappointed to conduct the cost audit pertaining to the activity of manufacture of Steel Profiles and Steel Windows of the company for the year 2023-24.

The Cost Audit Report for the financial year ended March 31st, 2022 was duly filed with Ministry of Corporate Affairs.

SECRETARIAL AUDIT

The Secretarial Audit Report pursuant to the provisions of Section 204 of the Companies Act, 2013 is attached as **Annexure-IV** to this Report. The explanation for the observations of the Report as envisaged by Section 204(3) of the said Act as follows:

As the report itself implies, the forms have been filed with requisite additional fees, hence do not call for any further explanation from the Board as envisaged by Section 204(3) of the Companies Act, 2013.

DETAILS OF SIGNIFICANT & MATERIAL ORDERS PASSED BY THE REGULATORS OR COURTS OR TRIBUNAL

During the year no significant and material orders passed by the regulators or courts or tribunals impacting the going concern status and company's operations in future.

ACKNOWLEDGEMENTS

Your Directors would like to place on record their appreciation of the support received from State Bank of India, Yes Bank Ltd, Canara Bank and Government Authorities during the year. Your Directors wish to place on record their deep sense of appreciation for the co-operation and support extended by the employees at all levels.

By order of the Board **For NCL Buildtek Limited** (formerly NCL Alltek & Seccolor Ltd.)

Place: Hyderabad Date: August 10, 2023

Kamlesh Gandhi Chairman

Annexure I

PERFORMANCE AND FINANCIAL POSITION OF SUBSIDIARIES, ASSOCIATES AND JOINT VENTURES (Form AOC-1)

(Pursuant to first proviso to sub-section (3) of section 129 read with rule 5 of Companies (Accounts) Rules, 2014)

Part "A": Subsidiaries

Statement containing salient features of the financial statement of subsidiaries companies

(Information in respect of each subsidiary to be presented with amounts in Rs. Lakhs)

SI. No.	Particulars	Details
1	Name of the subsidiary	NCL ASL Services Pvt. Ltd (Formerly Span Tile Mfg. Company Pvt. Ltd.)
2	Reporting period for the subsidiary concerned, if different from the holding Company's reporting period	2022-23
3	Reporting currency and Exchange rate as on the last date of the relevant Financial year in the case of foreign subsidiaries	Indian Company
4	Share capital	20.46
5	Reserves & surplus	138.78
6	Total assets	229.14
7	Total Liabilities	69.89
8	Investments	Nil
9	Turnover / Total Income	298.7
10	Profit before taxation	67.67
11	Provision for taxation	17.55
12	Profit after taxation	50.12
13	Proposed Dividend	40.92
14	% of shareholding	100%

Notes:

The following information shall be furnished at the end of the statement:

- 1. Names of subsidiaries which are yet to commence operations: Nil
- 2. Names of subsidiaries which have been liquidated or sold during the year: Nil

Part "B": Associate Companies and Joint Ventures

Statement pursuant to Section 129 (3) of the Companies Act, 2013 related to Associate Companies and Joint Ventures

SI. No.	Name of Associates or Joint Ventures	Associate NCL Veka Ltd (Formerly NCL Wintech India Ltd)	Joint Venture NCL Buildtek & Industries (Partnership Firm)	
1	Latest audited Balance Sheet Date	2022-23	2022-23	
2	Date on which the Associate or Joint Venture was associated or acquired	2008-09	2021-22	
	Shares of Associate or Joint Ventures held by the company on the year end	62,31,799	Investment in the Capital of the Firm	
3	Amount of Investment in Associates or Joint Venture (Rs. Lakhs)	1130.70	400.00	
	Extent of Holding (in percentage)	23.70%	50%	
4	Description of how there is significant influence	By Shareholding / Voting rights	Lead Partner	
5	Reason why the associate/Joint venture is not consolidated Since holding is Less than 51%		Less than 51%	
6	Net worth attributable to shareholding as per latest audited Balance Sheet (Rs. Lakhs)	2561.32	598.27	
7	Profit or Loss for the year (Rs. Lakhs)	2591.28	-77.73	
	i. Considered in Consolidation	614.13	-38.87	
	ii. Not Considered in Consolidation	1977.15	-38.87	

Annexure II Details of measures on Conservation of Energy, Technology Absorption and Foreign Exchange Inflow/Outflow

(A)	Conservation of energy-	
(i)	the steps taken or impact on conservation of energy; energy conservation efforts is limited	The Company being not a power intensive unit, the scope for
(ii)	the steps taken by the Company for utilizing alternate sources of energy;	Solar energy units have been set up on a BOOT basis to harness solar energy
(iii)	the capital investment on energy conservation equipment;	Negligible
(B)	Technology absorption-	
	(i) the efforts made towards technology absorption;	The Company has fully absorbed the technology derived from
	(ii) the benefits derived like product improvement, cost reduction, product development or import substitution;	its collaborators and is self sufficient in technology
	(iii) in case of imported technology (imported during the last three years reckoned from the beginning of the financial year)-	
	(a) the details of technology imported;	
	(b) the year of import;	Not Applicable
	(c) whether the technology been fully absorbed;	
	(d) if not fully absorbed, areas where absorption has not taken place, and the reasons thereof; and	
	(iv) the expenditure incurred on Research and Development.	Rs. 30.31 Lakhs
C)	Foreign exchange earnings and Outgo-	
	The Foreign Exchange earned in terms of actual inflows during the year and the Foreign Exchange outgo during the year in terms of actual outflows.	Earnings: Nil Outflow: Rs. 313.17 Lakhs

Annexure III ANNUAL REPORT ON CSR ACTIVITIES FOR THE FY 2022-23

1. Brief outline on CSR Policy of the Company:

Your Company adopted a comprehensive CSR Policy in strict compliance with the contents and spirit of Schedule VII of the Companies Act, 2013. In line with the CSR Policy adopted by the Company, your company has been concentrating on the fields of Education, Women Welfare, Health care and Social Infrastructure Development during the year under review.

2. Composition of CSR Committee:

SI.No.	Name of Director	Designation	Nature of Directorship	Number of meetings of CSR Committee held during the year	Number of meetings of CSR Committee attended during the year
1	Rajni Mishra ¹	Chairperson	Independent Director	1	1
2	D Niranjan Reddy²	Chairman	Independent Director	2	1
3	K Madhu ³	Member	Director	2	1
4	VVJ Raju	Member	Whole Time Director	3	3
5	K. Venkata Vishnu Raju⁴	Member	Director	1	1
6	P. Aditya Krishna Varma⁵	Member	Director	1	1

¹ Mrs. Rajni Mishra has resigned as Chairperson of CSR Committee w.e.f. 31st May, 2022

- 3. Provide the web-link where Composition of CSR committee, CSR Policy and CSR projects approved by the board are disclosed on the website of the company: https://www.nclbuildtek.com/csr/
- 4. Provide the executive Summary along with web-link(s) of Impact assessment of CSR projects carried out in pursuance of sub-rule (3) of rule 8 of the Companies (Corporate Social responsibility Policy) Rules, 2014, if applicable.

Impact Assessment Not Applicable.

5. a) Average net profit of the company as per section 135(5) : Rs. 4,75,06,566/-

b) Two percent of average net profit of the company as per section 135(5) : Rs. 9,50,151/-

 Surplus arising out of the CSR projects or programmes or activities of the previous financial years.

d) Amount required to be set off for the financial year, if any : Nil

e) Total CSR obligation for the financial year (a+b-c) : Rs.9,50,151/-

6. a) Amount spent on CSR Projects (both Ongoing project and other than ongoing projects) : Rs. 22,61,616

b) Amount spent in Administrative Overheads : Nil
c) Amount spent on Impact Assessment, if applicable : Nil

d) Total amount spent for the Financial Year (8b+8c+8d+8e) : Rs. 22,61,616

e) CSR amount spent or unspent for the financial year:

	Amount Unspent (in Rs.)				
Total Amount Spent for the Financial Year. (In Rs.)	Total Amount transferred to Unspent CSR Account as per section 135(6).		Amount transferred to any fund specified under Schedule VII as per second proviso to section 135(5).		
	Amount.	Date of Transfer	Name of the Fund	Amount	Date of Transfer
22,25,926 *	NA	NA	Swacch Bharat Kosh (SBK)	3,77,170	13-04-2023
* In addition, an amount of Rs. 35,690 pertaining to FY 2020-21 Ongoing projects was spent during the FY 2022-23.					

Nil

² Mr. D. Niranjan Reddy has appointed as Chairman w.e.f. of CSR Committee w.e.f. 12th July, 2022.

³ Mr. K Madhu has resigned as Member of CSR Committee w.e.f. 10th November, 2022.

⁴ Mr. K. V. Vishnu Raju has appointed as a member of the Committee w.e.f. 30th July, 2022.

⁵ Mr. P. Aditya Krishna Varma has been appointed as Member of CSR Committee w.e.f. 10th November, 2022.

Rs. 12,75,795/-

f) Excess amount for set off, if any

SI. No.	Particular Particular	Amount (in Rs.)
(i)	Two percent of average net profit of the company as per section 135(5)	9,50,131
(ii)	Total amount spent for the Financial Year	22,25,926
(iii)	Excess amount spent for the financial year [(ii)-(i)]	12,75,795
(iv)	Surplus arising out of the CSR projects or programmes or activities of the previous financial years, if any	Nil-
(v)	Amount available for set off in succeeding financial years [(iii)-(iv)]	12,75,795

7. Details of Unspent CSR amount for the preceding three financial years:

1	2	3	4	5		6	7	8
SI. No	Preceding Financial Years	Amount transferred to Unspent CSR Account for the project as	Balance Amount in Unspent CSR Account under sub-section (6)	Amount spent in the Financial Year (In Rs.)	to a Fund as s Schedule VII proviso to su	ransferred pecified under as per second ab-section (5) 135, if any	Amount remaining to be spent in succeeding financial	Deficiency, if any
		per Section 135(6) (In. Rs.)	of section 135 (in. Rs.)	(1.3.)	Amount (in Rs.)	Date of Transfer	years (in Rs.)	
1	FY -1(2019-20)	-	-	-	-	-	-	-
2	FY -2 (2020-21)	9,80,423	4,12,860	35,690	3,77,170	13-04-2023	-	-
3	FY -3 (2021-22)	-	-	-	-	-	-	-

Whether any capital assets have been created or acquired through Corporate Social Responsibility amount spent in the Financial Year: NO 8. If Yes, enter the number of assets created/acquired: Not Applicable

Furnish the details relating to such asset (s) so created or acquired through CSR amount spent in the financial year:

SI. No.	Short particulars of the property or asset(s) [including complete address and location of the property]	Pincode of the property or asset(s)	Date of creation	Amount of CSR amount spent		f entity/ Authority, f the registered o	•
1	2	3	4	5	6		
					CSR Registration Number, if applicable	Name	Registered address
	NO ASSE	TS WERE CREAT	ED/ACQUIRED D	URING YEAR UN	DER REVIEW.		

9. Specify the reason(s), if the company has failed to spend two percent of the average net profit as per section 135(5):

During the period under review the mandatory CSR amounts were spent within the timelines allowed under Companies Act 2013. No unspent amounts available for FY 2022-23.

> Bh. Subba Raju Managing Director

D. Niranjan Reddy Chairperson of CSR Committee

Annexure IV Form No. MR-3

SECRETARIAL AUDIT REPORT FOR THE FINANCIAL YEAR ENDED March 31, 2023

[Pursuant to section 204(1) of the Companies Act, 2013 and Rule No.9 of the Companies (Appointment and Remuneration of Managerial Personnel) Rules, 2014]

To, The Members, NCL BUILDTEK LIMITED 10-3-162, 5th Floor, NCL Pearl, Sarojini Devi Road, East Marredpally, Secunderabad, TG-500026

I have conducted the secretarial audit of the compliance of applicable statutory provisions and the adherence to good corporate practices by **NCL BUILDTEK LIMITED** (formerly NCL Alltek & Seccolor Ltd) (hereinafter called the company) bearing CIN U72200TG1986PLC006601. Secretarial Audit was conducted in a manner that provided me a reasonable basis for evaluating the corporate conducts/statutory compliances and expressing my opinion thereon.

Based on my verification of the Company's books, papers, minute books, forms and returns filed and other records maintained by the company and also the information provided by the Company, its officers, agents and authorized representatives during the conduct of secretarial audit, I hereby report that in my opinion, the company has, during the audit period covering the financial year ended on March 31, 2023 complied with the statutory provisions listed hereunder and also that the Company has proper Board-processes and compliance mechanism in place to the extent, in the manner and subject to the reporting made hereinafter:

I have examined the books, papers, minute books, forms and returns filed and other records maintained by NCL BUILDTEK LIMITED ("the Company") an **Unlisted Public Company** for the financial year ended on March 31, 2023 according to the provisions of:

- (i) The Companies Act, 2013 (the Act) and the rules made there under
- (ii) The Securities Contracts (Regulation) Act, 1956 ('SCRA') and the rules made there under (Not applicable being an Unlisted Company)
- (iii) The Depositories Act, 1996 and the Regulations and Bye-laws framed there under
- (iv) Foreign Exchange Management Act, 1999 and the rules and regulations made there under to the extent of Foreign Direct Investment, Overseas Direct Investment and External Commercial Borrowings (Not applicable during the audit period)
- (v) The following Regulations and Guidelines prescribed under the Securities and Exchange Board of India Act, 1992 ('SEBI Act') viz
 - (a) The Securities and Exchange Board of India (Substantial Acquisition of Shares and Takeovers) Regulations, 2011 (Not applicable being an Unlisted Company)
 - (b) The Securities and Exchange Board of India (Prohibition of Insider Trading) Regulations, 1992 and 2015 (Not applicable being an unlisted Company)
 - (c) The Securities and Exchange Board of India (Issue of Capital and Disclosure Requirements) Regulations, 2009 (Not applicable being an unlisted Company)
 - (d) The Securities and Exchange Board of India (Listing Obligations and Disclosure Requirements) Regulations, 2015 ('Listing Regulations') to the extent applicable during the Audit Period (Not applicable being an unlisted Company)
 - (e) The Securities Exchange Board of India (share based Employee benefits) Regulations 2014: (Not applicable being an unlisted Company)
 - (f) The Securities and Exchange Board of India (Issue and Listing of Debt Securities) Regulations, 2008 as amended (Not applicable during the period under review)
 - (g) The Securities and Exchange Board of India (Registrars to an Issue and Share transfer Agents) Regulations, 1993 regarding the Companies Act and dealing with client.
 - Rule 9A of Companies (Prospectus and Allotment of securities) Rules 2014 as amended relating to Issue of securities in dematerialized form by unlisted public companies
 - (h) The Securities and Exchange Board of India (Delisting of Equity Shares) Regulations, 2009 (Not applicable being an unlisted Company)
 - (i) The Securities and Exchange Board of India (Buyback of Securities) Regulations, 1998 (Not applicable being an unlisted Company)

vi) Other applicable laws consisting of the following

- 1. Factories Act, 1948
- 2. Industrial Disputes Act 1947
- 3. Payment of wages Act 1936
- 4. The Minimum wages Act 1948
- 5. Employees state insurance Act 1948
- 6. Employees Provident Funds and Miscellaneous Provisions Act 1952
- 7. Payment of Bonus Act 1965
- 8. Payment of gratuity Act 1972
- 9. Contract Labour (Regulation & Abolition) Act, 1970
- 10. Maternity Benefit Act 1961
- 11. Equal Remuneration Act
- 12. Environment Protection Act 1986
- 13. Indian Boilers Act 1923
- 14. Legal Metrology Act 2009.
- 15. Electricity Act 2003
- 16. Air (Prevention & control of pollution) Act 1981 and water (Prevention & control of Pollution) Act 1974
- 17. The Sexual Harassment of Women at workplace (Prevention, Prohibition and Redressal) Act, 2013

Records and compliances in respect of direct and indirect tax laws have not been reviewed by us, since these come under the purview of the financial and tax auditors

I have also examined compliance with the applicable clauses of the following Secretarial Standards issued by The Institute of Company Secretaries of India.

During the period under review the Company has generally complied with the provisions of the Act, Rules, Regulations, Guidelines, Standards, etc. mentioned above subject to the following observations:

1. There was delay in filing of Charge creation Forms (Form CHG-1) and Form MGT-14, CRA-2, and Form IEPF-2. The Company explained that the delays were mostly caused due to external factor beyond the company's control. The respective filings have been regularized by payment of additional fees

I further report that

The Board of Directors of the Company is duly constituted with proper balance of Executive Directors, Non-Executive Directors and Independent Directors. The changes in the composition of the Board of Directors that took place during the period under review were carried out in compliance with the provisions of the Act.

Adequate notice is given to all directors to schedule the Board Meetings, agenda and detailed notes on agenda were sent generally at least seven days in advance, and a system exists for seeking and obtaining further information and clarifications on the agenda items before the meeting and for meaningful participation at the meeting.

As informed to me, the Company has responded appropriately to notices received from various statutory /regulatory authorities including initiating actions for corrective measures, wherever found necessary.

As per the minutes of the Board and Board committees I noticed that all the decisions were carried through unanimously.

I further report that there are adequate systems and processes in the company commensurate with the size and operations of the company to monitor and ensure compliance with applicable laws, rules, regulations and guidelines.

This report is to be read with our letter of even date which is annexed as Annexure-A and forms an integral part of this report.

For A.J. Sharma & Associates Company Secretaries

A.J. Sharma FCS-2120, CP-2176 UDIN: F002120E000465429 Peer Review Certificate No: 2411/2022

Place: Hyderabad Date: July 07, 2023

Annexure-A

To, The Members, NCL BUILDTEK LIMITED 10-3-162, 5th Floor, NCL Pearl, Sarojini Devi Road, East Marredpally, Secunderabad, TG-500026

Our report of even date is to be read along with this letter

- 1. Maintenance of secretarial record is the responsibility of the management of the Company. Our responsibility is to express an opinion on these secretarial records based on our audit.
- 2. I have followed the audit practices and processes as were appropriate to obtain reasonable assurance about the correctness of the contents of the secretarial records. The verification was done on test basis to ensure that correct facts are reflected in secretarial records. I believe that the processes and practices, I followed provide a reasonable basis for my opinion.
- 3. I have not verified the correctness and appropriateness of financial records and Books of Account of the Company
- 4. Wherever required I have obtained the Management representation about the compliances of laws, rules and regulations and happening of events etc.,
- 5. The compliance of the provisions of Corporate and other applicable laws, rules and regulations, standards is the responsibility of management. My examination was limited to the verification of procedures on test basis.

The Secretarial Audit Report is neither an assurance as to the future viability of the Company nor of the efficacy or effectiveness with which the management has conducted the affairs of the Company

For A.J. Sharma & Associates Company Secretaries

A.J. Sharma FCS-2120, CP-2176 UDIN: F002120E000465429

Peer Review Certificate No: 2411/2022

Place: Hyderabad Date: July 07, 2023 To
The Members
NCL BUILDTEK LIMITED
(Formerly NCL ALLTEK & SECCOLOR LIMITED)
Hyderabad.

design, implementation and maintenance of adequate internal financial controls, that were operating effectively for ensuring the accuracy and completeness of the accounting records, relevant to the preparation and presentation of the standalone Ind AS financial statements that give a true

and fair view and are free from material misstatement, whether due to fraud or error.

In preparing the standalone Ind AS financial statements, management is responsible for assessing the Company's ability to continue as a going

concern, disclosing, as applicable, matters related to going concern and

using the going concern basis of accounting unless management either

intends to liquidate the Company or to cease operations, or has no realistic

alternative but to do so. Those Board of Directors are also responsible for

Report on the Standalone Ind AS Financial Statements

Opinion:

We have audited the accompanying Standalone Ind AS Financial Statements of M/s. NCL BUILDTEK LIMITED (Formerly NCL Alltek & Seccolor Limited) ("the Company") which comprises the Balance Sheet as at March 31, 2023, the Statement of Profit and Loss (including Other Comprehensive Income), Statement of Cash Flows and the Statement of Changes in Equity for the year then ended, and notes to the Standalone Ind AS Financial Statements, including a summary of significant accounting policies and other explanatory information.

June 9, 2023

In our opinion and to the best of our information and according to the explanations given to us, the aforesaid Standalone Ind AS Financial Statements give the information required by the Act in the manner so required and give a true and fair view in conformity with the accounting principles generally accepted in India including the Ind AS,

- a) in the case of Balance Sheet, of the state of affairs of the Company as at 31st March, 2023;
- b) in the case of Statement of Profit and Loss, of the Profit for the year then ended;
- c) in the case of Cash Flow Statement, of the cash flows of the Company for the year;
- d) in the case of Statement of Changes in Equity, of the changes in Equity, for the year ended on that date.

Basis for Opinion:

We conducted our audit in accordance with the Standards on Auditing (SAs) specified under section 143(10) of the Companies Act, 2013. Our responsibilities under those Standards are further described in the `Auditor's Responsibilities for the Audit of the Standalone Ind AS Financial Statements' section of our report. We are independent of the Company in accordance with the Code of Ethics issued by the Institute of Chartered Accountants of India together with the ethical requirements that are relevant to our audit of the Standalone Ind AS financial statements under the provisions of the Companies Act, 2013 and the Rules thereunder, and we have fulfilled our other ethical responsibilities in accordance with these requirements and the Code of Ethics. We believe that the audit evidence we have obtained is sufficient and appropriate to provide a basis for our opinion.

Responsibility of Management for the Standalone Ind AS Financial Statements:

The Company's Board of Directors is responsible for the matters stated in section 134(5) of the Companies Act, 2013 ("the Act") with respect to the preparation of these standalone Ind AS financial statements that give a true and fair view of the Balance Sheet (financial position), Profit or Loss (financial performance including Other Comprehensive Income), Cash Flows and Changes in Equity of the Company in accordance with the accounting principles generally accepted in India, including the Indian Accounting Standards (Ind AS) prescribed under section 133 of the Act.

This responsibility also includes maintenance of adequate accounting records in accordance with the provisions of the Act for safeguarding the assets of the Company and for preventing and detecting frauds and other irregularities; selection and application of appropriate accounting policies; making judgments and estimates that are reasonable and prudent; and

Auditor's Responsibility for the Audit of the Standalone Ind AS Financial Statements :

overseeing the company's financial reporting process.

Our responsibility is to express an opinion on these Standalone Ind AS Financial Statements based on our audit.

We have taken into account the provisions of the Act, the Indian accounting and auditing standards and matters which are required to be included in the audit report under the provisions of the Act and the Rules made thereunder.

We conducted our audit of the Standalone Ind AS Financial Statements in accordance with the Standards on Auditing specified under Section 143(10) of the Act. Those Standards require that we comply with ethical requirements and plan and perform the audit to obtain reasonable assurance about whether the standalone Ind AS financial statements are free from material misstatement.

An audit involves performing procedures to obtain audit evidence about the amounts and the disclosures in the standalone Ind AS financial statements. The procedures selected depend on the auditor's judgment, including the assessment of the risks of material misstatement of the standalone Ind AS financial statements, whether due to fraud or error. In making those risk assessments, the auditor considers internal financial control relevant to the Company's

preparation of the standalone Ind AS financial statements that give a true and fair view in order to design audit procedures that are appropriate in the circumstances. An audit also includes evaluating the appropriateness of the accounting policies used and the reasonableness of the accounting estimates made by the Company's Directors, as well as evaluating the overall presentation of the standalone Ind AS financial statements.

We believe that the audit evidence we have obtained is sufficient and appropriate to provide a basis for our audit opinion on the Standalone Ind AS Financial Statements.

Report on Other Legal and Regulatory Requirements:

As required by the Companies (Auditor's Report) Order, 2020 ("the Order"), issued by the Central Government of India in terms of sub-section (11) of section 143 of the Companies Act, 2013, we enclose in the "Annexure A" a statement on the matters specified in paragraphs 3 and 4 of the Order, to the extent applicable.

As required by Section 143(3) of the Act, we report that:

- a) We have sought and obtained all the information and explanations which to the best of our knowledge and belief were necessary for the purposes of our audit.
- b) In our opinion, proper books of account as required by law have been kept by the Company so far as it appears from our examination of those books.
- c) The Balance Sheet, the Statement of Profit and Loss (including other comprehensive income), the Cash Flow Statement and Statement of Changes in Equity dealt with by this Report are in agreement with the books of account.

- d) In our opinion, the aforesaid Standalone Ind AS Financial Statements comply with the Indian Accounting Standards specified under Section 133 of the Act.
- e) On the basis of the written representations received from the Directors as on 31st March, 2023 taken on record by the Board of Directors, none of the Directors is disqualified as on 31st March, 2023 from being appointed as a Director in terms of Section 164 (2) of the Act.
- f) With respect to the adequacy of the internal financial controls over financial reporting of the Company and the operating effectiveness of such controls, refer to our separate Report in "Annexure B".
- g) With respect to the other matters to be included in the Auditor's Report in accordance with Rule 11 of the Companies (Audit and Auditors) Rules, 2014, in our opinion and to the best of our information and according to the explanations given to us:

- The Company has disclosed the impact of pending litigations on its financial position in its standalone Ind AS financial statements Refer Note 39 to the Standalone Ind AS Financial Statements.
- Provision relating to Material Foreseeable Losses on Long-Term Contracts Not Applicable. The company neither entered into any derivative contract during the year nor have any outstanding derivative contract at the year end.
- There has been no delay in transferring amounts, required to be transferred, to the Investor Education and Protection Fund by the Company.
- 4) Based on our audit procedures which we considered reasonable and appropriate in the circumstances, nothing has come to our notice that has caused us to believe that the various matters mentioned in `Disclosures of other Statutory Information' annexed to the Notes to accounts, contain any material mis statement.
- The company has not declared or paid any dividend during the year in contravention of the provisions of section 123 of the Companies Act, 2013.
- 6) Proviso to Rule 3(1) of the Companies (Accounts) Rules, 2014 for maintaining books of account using accounting software which has a feature of recording audit trail (edit log) facility is applicable to the Company with effect from April 1, 2023, and accordingly, reporting under Rule 11(g) of Companies (Audit and Auditors) Rules, 2014 is not applicable for the financial year ended March 31, 2023.

For ANANT RAO & MALLIK

Chartered Accountants Firm Regn. No. 006266S

V. ANANT RAO

Partner Membership No. 022644 UDIN: 22022644AKGXSY8309

Place : Hyderabad Date : June 09, 2023

Annexure - A to the Independent Auditors' Report

The Annexure referred to in Paragraph 1 under the heading of "Report on Other Legal and Regulatory Requirements" of our report of even date to the members of NCL BUILDTEK LIMITED (Formerly NCL Alltek & Seccolor Limited) for the year ended 31st March, 2023:

We report that:

- (i) With respect to Property, Plant and Equipment:
 - (a) The Company has maintained proper records showing full particulars, including quantitative details and situation of Property, Plant and Equipment which needs to be updated.
 - The Company has maintained proper records showing full particulars, including quantitative details and situation of Intangible Assets which needs to be updated.
 - (b) According to the information and explanations given to us and on the basis of our examination of the records of the Company, the Property, Plant and Equipment have not been physically verified by the management during the year.
 - (c) According to the information and explanations given to us and on the basis of our examination of the records of the Company, the title deeds of immovable properties are held in the name of the Company.
 - (d) The Company has not revalued its Property, Plant and Equipment and the Intangible Assets during the year.
 - (e) According to the information and explanations given to us and on the basis of our examination of the records of the Company, no proceedings have been initiated or are pending against the company under the Benami Transactions (Prohibition) Act, 1988 (45 of 1988) and the rules made thereunder.
- (ii) (a) According to the information and explanations given to us and on the basis of our examination of the records of the Company, the management has conducted physical verification of inventories at reasonable intervals during the year, in accordance with a regular program of verification, and the coverage and the procedures of such verification are appropriate. We are informed that no material discrepancies of 10 % or more in the aggregate in each class of inventory were noticed.
 - (b) The company has been sanctioned working capital limits of more than Rs. 5 Crores by banks. The monthly returns filed by the company with Yes Bank Limited are in agreement with the books of account of the company.
- (iii) According to the information and explanations given to us and on the basis of our examination of the records of the company, the company had made an investment into M/s. NCL Buildtek and NCL Industries JV a Joint Venture Partnership Firm, during the FY 2021-22 and the amount outstanding as on 31-03-2023 is Rs. 400.00 Lacs (Prev. Year: Rs. 825 Lacs). This investment is not prejudicial to the company's interest.
- (iv) According to the information and explanations given to us, the Company has complied with the provisions of Sections 185 and 186 of the Companies Act, 2013 in respect of grant of loans, making investments and providing guarantees and securities, as applicable.
- (v) The Company has accepted fixed deposits from its shareholders and General Public and as per the information and explanations given to us, the Company has complied with the directives of the Reserve Bank of India and the provisions of sections 73 to 76 and other relevant provisions of the Act and the rules framed thereunder, where

- ever applicable and no order has been passed against the Company by Company Law Board or National Company Law Tribunal or Reserve Bank of India or court or any other tribunal.
- (vi) We have broadly reviewed the cost records maintained by the Company relating to its products for which maintenance of cost records has been specified by the Central Government under Section 148(1) of the Companies Act, 2013 and are of the opinion that prima facie, the prescribed accounts and records have been made and maintained. We have, however not made a detailed examination of the records with a view to determining whether they are accurate or complete.
- (vii) With respect to Statutory Dues:
 - (a) According to the information and explanations given to us and the records of the Company examined by us, the Company is generally regular in depositing the undisputed statutory dues including Provident Fund, Employees State Insurance, Income-tax, Wealth-Tax, Value Added Tax, Service Tax, Goods and Services Tax, Duty of Customs, Duty of Excise, Cess and other material statutory dues as applicable to it, with the appropriate authorities and there were no undisputed statutory dues outstanding as at 31st March, 2023 for a period exceeding six months from the date they became payable.
 - (b) According to the information and explanations given to us and the records of the Company examined by us, the disputed statutory dues which have not been deposited on account of disputed matters pending before appropriate authorities as at 31st March 2023 are as following:

Name of the Statute	Nature of Dues	Amount Involved (in Rs. Lakhs)		Balance (in Rs. lakhs)	Period to which the amount relates	
The Income Tax Act, 1961	Income Tax	10.94	2.19	8.75	2016-17	Appeal Filed with CIT (A) - HYDERABAD - 4
The Kerala	Kerala GST	19.15	7.66	11.49	2003-04	Applied for
GST Act, 1957	USI	28.73	11.49	17.24	2004-05	Amnesty scheme

- (viii) On the basis of our examination of records and according to the information and explanations given to us, the Company does not have any transactions which are referred to in clause (viii) of para 3 referred to in the said Order.
- (ix) (a) In our opinion and according to the information and explanations given to us, the Company has not defaulted in repayment of dues to banks and financial institutions.
 - (b) In our opinion and according to the information and explanations given to us, the company has not been declared as a wilful defaulter by any bank or financial institution or other lender.
 - (c) In our opinion and according to the information and explanations given to us, the Terms Loans availed by the company were applied for the purposes for which they were obtained.
 - (d) In our opinion and according to the information and explanations given to us, the company has not raised funds on short term basis for utilisation for long term purposes.
 - (e) Clauses (ix) (e) and (f) of para 3 referred to in the said Order are not applicable.

- (x) In our opinion and according to the information and explanations given to us, the Company has not raised any monies by way of initial public offer or further public offer during the year. The company has also not made any preferential allotment or private placement of shares or convertible debentures during the year. Therefore, clause (x) of paragraph 3 of the said order is not applicable to the Company.
- (xi) In our opinion and according to the information and explanations given to us, no fraud by the Company or on the Company by its officers / employees / whistle blowers has been noticed or reported during the year. Therefore, clauses (xi) (a) to (xi) (c) of paragraph 3 of the said order are not applicable to the Company.
- (xii) The Company is not a Nidhi Company. Therefore, clauses (xii)(a) to (xii)(c) of paragraph 3 of the said order are not applicable to the Company.
- (xiii) According to the information and explanations given to us and based on our examination of the records of the Company, transactions with the related parties are in compliance with sections 177 and 188 of the Act, where applicable, and details of such transactions have been disclosed in the Ind AS financial statements as required by the applicable accounting standards.
- (xiv) (a) The Company has an Internal Audit System a firm of Chartered Accountants were appointed as Internal Auditors for verification of the transactions as per the scope prescribed by the Audit Committee of the Board.
 - (b) The Reports of the Internal Auditors for FY 2022-23 were considered by us.
- (xv) According to the information and explanations given to us and based on our examination of the records of the Company, the company has not entered into any non-cash transactions with directors or persons connected with them and as such the provisions of Section 192 of the Companies Act, 2013 are not applicable.

- (xvi) According to the information and explanations given to us and based on our examination of the records of the Company, the company is not required to be registered under Section 45-IA of the Reserve Bank of India Act, 1934 (2 of 1934). Therefore, clauses (xvi)(a) to (xvi)(d) of paragraph 3 of the said order is not applicable to the Company.
- (xvii) According to the information and explanations given to us and based on our examination of the records of the Company, the Company has not incurred cash losses in this financial year (FY 2022-23) and during the immediately preceding financial year (FY 2021-22).
- (xviii) There has been no resignation by the Statutory Auditors of the company during the year and as such provisions of clause (xviii) of paragraph 3 of the said order is not applicable to the Company.
- (xix) According to the information and explanations given to us and based on our examination of the records of the Company, the information accompanying the financial statements, our knowledge of the Board of Directors and the management plans, no material uncertainty exists as on the date of the audit report and the company is capable of meeting its liabilities existing at the date of balance sheet as and when they fall due within a period of one year from the balance sheet date.
- (xx) According to the information and explanations given to us and based on our examination of the records of the Company, the company does not have any on-going projects or other projects and as such provisions of clause (xx) (a) and (b) of paragraph 3 of the said order are not applicable to the Company.
- (xxi) According to the information and explanations given to us and based on our examination of the records of the company, there have been no qualifications or adverse remarks in the Companies (Auditors Report) Order (CARO Reports) in respect of its subsidiary company M/s. NCL ASL Services Private Limited included in the consolidated financial statements.

For ANANT RAO & MALLIK

Chartered Accountants Firm Regn. No. 006266S

V. ANANT RAO

Partner Membership No. 022644 UDIN: 22022644AKGXSY8309

Date : June 09, 2023

Place: Hyderabad

Annexure B to the Independent Auditor's Report

The Annexure referred to in Paragraph 2 (f) under the heading of "Report on Other Legal and Regulatory Requirements" of our report of even date to the members of NCL BUILDTEK LIMITED (Formerly NCL Alltek & Seccolor Limited) for the year ended 31st March, 2023:

Report on the Internal Financial Controls Over Financial Reporting under Clause (i) of Sub-section 3 of Section 143 of the Companies Act, 2013 ("the Act")

We have audited the internal financial controls over financial reporting of NCL BUILDTEK LIMITED (Formerly, NCL Alltek & Seccolor Limited ("the Company") as of March 31, 2023 in conjunction with our audit of the Standalone Ind AS financial statements of the Company for the year ended on that date.

Management's Responsibility for Internal Financial Controls:

The Company's management is responsible for establishing and maintaining internal financial controls based on the internal control over financial reporting criteria established by the Company considering the essential components of internal control stated in the Guidance Note on Audit of Internal Financial Controls Over Financial Reporting issued by the Institute of Chartered Accountants of India ('ICAI'). These responsibilities include the design, implementation and maintenance of adequate internal financial controls that were operating effectively for ensuring the orderly and efficient conduct of its business, including adherence to company's policies, the safeguarding of its assets, the prevention and detection of frauds and errors, the accuracy and completeness of the accounting records, and the timely preparation of reliable financial information, as required under the Companies Act, 2013.

Auditors' Responsibility:

Our responsibility is to express an opinion on the Company's internal financial controls over financial reporting based on our audit. We conducted our audit in accordance with the Guidance Note on Audit of Internal Financial Controls Over Financial Reporting (the "Guidance Note") and the Standards on Auditing, issued by ICAI and deemed to be prescribed under section 143(10) of the Companies Act, 2013, to the extent applicable to an audit of internal financial controls, both applicable to an audit of Internal Financial Controls and, both issued by the Institute of Chartered Accountants of India.

Those Standards and the Guidance Note require that we comply with ethical requirements and plan and perform the audit to obtain reasonable assurance about whether adequate internal financial controls over financial reporting was established and maintained and if such controls operated effectively in all material respects.

Our audit involves performing procedures to obtain audit evidence about the adequacy of the internal financial controls system over financial reporting and their operating effectiveness. Our audit of internal financial controls over financial reporting included obtaining an understanding of internal financial controls over financial reporting, assessing the risk that a material weakness exists, and testing and evaluating the design and operating effectiveness of internal control based on the assessed risk. The procedures elected depend on the auditor's judgement, including the assessment of the risks of material misstatement of the standalone Ind As financial statements, whether due to fraud or error.

We believe that the audit evidence we have obtained is sufficient and appropriate to provide a basis for our audit opinion on the Company's internal financial controls system over financial reporting.

Meaning of Internal Financial Controls Over Financial Reporting:

A company's internal financial control over financial reporting is a process designed to provide reasonable assurance regarding the reliability of financial reporting and the preparation of standalone Ind AS financial statements for external purposes in accordance with generally accepted accounting principles. A company's internal financial control over financial reporting includes those policies and procedures that:

- pertain to the maintenance of records that, in reasonable detail, accurately and fairly reflect the transactions and dispositions of the assets of the company;
- (2) Provide reasonable assurance that transactions are recorded as necessary to permit preparation of standalone Ind As financial statements in accordance with generally accepted accounting principles, and that receipts and expenditures of the company are being made only in accordance with authorisations of management and directors of the company; and
- (3) provide reasonable assurance regarding prevention or timely detection of unauthorized acquisition, use, or disposition of the company's assets that could have a material effect on the standalone Ind AS financial statements.

Inherent Limitations of Internal Financial Controls Over Financial Reporting:

Because of the inherent limitations of internal financial controls over financial reporting, including the possibility of collusion or improper management override of controls, material misstatements due to error or fraud may occur and not be detected. Also, projections of any evaluation of the internal financial controls over financial reporting to future periods are subject to the risk that the internal financial control over financial reporting may become inadequate because of changes in conditions, or that the degree of compliance with the policies or procedures may deteriorate.

Opinion:

In our opinion, the Company has, in all material respects, an adequate internal financial controls system over financial reporting and such internal financial controls over financial reporting were operating effectively as at March 31, 2023, based on "the internal control over financial reporting" criteria established by the Company considering the essential components of internal control stated in the Guidance Note on Audit of Internal Financial Controls Over Financial Reporting issued by the Institute of Chartered Accountants of India.

For ANANT RAO & MALLIK

Chartered Accountants Firm Regn. No. 006266S

V. ANANT RAO

Place: Hyderabad Date: June 09, 2023 Partner
Membership No. 022644
UDIN: 22022644AKGXSY8309

Rs. in lakh

SI. No.	Particulars	Note No.	As at March 31, 2023	As at March 31, 2022
ı	ASSETS			
1	Non-Current Assets			
	(a) Property, Plant and Equipment	6	15,393.96	16,027.25
	(b) Capital Work-in-Progress	7	741.59	730.53
	(c) Intangible Assets	8	8.16	20.54
	(d) Right-of-use asset	8A	633.32	27.01
	(e) Financial Assets			
	(i) Investments	9	1,600.70	2,025.70
	(ii) Others Financial Assets	10	95.54	67.53
	(iii) Trade Receivables	12	884.04	1,145.42
	Total Non-Current Assets		19,357.31	20,043.98
2	Current Assets			
_	(a) Inventories	11	5,887.72	5,779.25
	(b) Financial Assets		0,007.7.2	0,7.7.20
	(i) Trade Receivables	12	8,442.34	8,232.75
	(ii) Cash and Cash Equivalents	13	342.07	79.10
	(iiii) Bank Balances	14	920.70	335.73
	(iv) Other Financial Assets	15	611.09	340.05
	(c) Current Tax Assets (Net)	16	119.06	6.35
	(d) Other Current Assets	17	2,231.40	3,948.16
	Total Current Assets		18,554.38	18,721.3
	Total Assets		37,911.69	38,765.37
			37,711.07	30,703.37
II	EQUITY AND LIABILITIES			
Α	Equity			
	(a) Equity Share Capital	18	1,156.97	1,156.97
	(b) Other Equity		14,138.99	13,079.83
	Total Equity		15,295.96	14,236.80
В	Liabilities			
1	Non-Current Liabilities			
	(a) Financial Liabilities			
	(i) Borrowings	19	4,899.40	5,869.89
	(b) Provisions	20	821.45	826.24
	(c) Deferred Tax Liabilities (Net)	21	1,457.45	1,257.70
	Total Non-Current Liabilities		7,178.30	7,953.83
2	Current Liabilities		,	,,,,,,,,,,,,,,,,,,,,,,,,,,,,,,,,,,,,,,,
_	(a) Financial Liabilities			
	(i) Borrowings	22	4,563.00	4,519.80
	(ii) Trade Payables	23	7,000.00	7,317.00
	Dues to MSMEs	23	416.79	748.73
	Dues to Others		3,437.14	3,647.15
	(b) Current Maturities	24	2,832.87	2,447.43
	(c) Other Financial Liabilities	25	3,123.17	3,835.86
	(d) Provisions	20	112.00	119.79
	(e) Other Current Liabilities (Net)	26	952.46	1,255.98
	Total Current Liabilities			
	Total Liabilities		15,437.43 22,615.73	16,574.74 24,528.57
	Total Equity and Liabilities		37,911.69	38,765.37
	iviai Lyuity anu Liaviniics		31,711.07	30,703.37

Summary of Significant Accounting Policies

The accompanying Notes are an integral part of the Financial Statements

As per our report attached For Anant Rao & Mallik Chartered Accountants Firm Regn. No.006266S For and on behalf of the Board **NCL Buildtek Limited** (formerly NCL Alltek & Seccolor Ltd.)

V. Anant Rao

Partner

Membership No. 022644

Place: Hyderabad Date: June 09, 2023 **Bh. Subba Raju**Managing Director
DIN-08408400

B. Madhavi Chief Financial Officer **K. Satya Subram** Executive Director DIN: 07573350

Rs. in lakh

SI. No.	Particulars	Note No.	As at March 31, 2023	As at March 31, 2022
ı	REVENUE			
	(a) Revenue from Operations	27	45,035.21	40,748.29
	(b) Other Income	28	327.28	74.46
	Total Revenue (I)		45,362.49	40,822.75
II	EXPENSES			
	(a) Cost of Materials Consumed	29	25,570.20	24,926.37
	(b) Purchases of Traded Goods		443.95	440.70
	(c) Changes in Inventories of Finished Goods, Work-in-Progress	30	(449.57)	(473.91)
	(d) Other Manufacturing Expenses	31	5,268.60	3,407.26
	(e) Employee Benefits Expenses	32	5,414.59	4,848.32
	(f) Finance Costs (g) Depreciation and Amortisation Expenses	33 34	1,662.16 1,108.00	1,079.38 1,087.67
	(h) Other Expenses	35	4,523.31	5,353.66
	• • • • • • • • • • • • • • • • • • • •	35	-	·
	Total Expenses (II)		43,541.24	40,669.45
III	Profit / (Loss) before Exceptional / Extraordinary Items (I-II)		1,821.25	153.30
IV	Exceptional / Extraordinary Items	36	1.74	822.24
V	Profit / (Loss) before Tax (III+IV)		1,822.99	975.54
VI	Tax Expense	37		
	(a) Current Tax		303.69	-
	(b) Current Tax - MAT		-	118.50
	(c) MAT Credit Entitilement		-	(118.50)
	(d) Deferred Tax		174.50	279.56
	Total Tax Expense (VI)		478.19	279.56
VII	Profit / (Loss) for the year (V-VI)		1,344.80	695.98
VIII	Other Comprehensive Income			
	(a) Re-measurement (loss) / gain on Employee Defined Benefit Plans	38	86.71	18.67
	(b) Tax Expense	38	(25.25)	(4.85)
	Other Comprehensive Income (VIII)		61.46	13.82
IX	Total Comprehensive Income for the year (VII+VIII)		1,406.26	709.80
Х	Earnings Per Share (of Rs. 10 each) (Basic & Diluted)	41		
	(a) Excluding Exceptional Items (in Rs.)		11.61	(1.09)
	(b) Including Exceptional Items (in Rs.)		11.62	6.02

Summary of Significant Accounting Policies 1-5
The accompanying Notes are an integral part of the Financial Statements

As per our report attached For Anant Rao & Mallik Chartered Accountants Firm Regn. No.006266S

For and on behalf of the Board

NCL Buildtek Limited

(formerly NCL Alltek & Seccolor Ltd.)

V. Anant Rao Partner Membership No. 022644

Place: Hyderabad Date: June 09, 2023 **Bh. Subba Raju**Managing Director
DIN-08408400

B. Madhavi Chief Financial Officer K. Satya Subram Executive Director DIN: 07573350

A. Equity Share Capital Rs. in lakh

Particulars	Amount
Balance as at March 31, 2021 Changes in Equity Share Capital during the year	1,156.97 -
Balance as at March 31, 2022 Changes in Equity Share Capital during the year	1,156.97
Balance as at March 31, 2023	1,156.97

B. Other Equity Rs. in lakh

		Reserves a	nd Surplus		
Particulars	Securities Premium	General Reserve	Retained Earnings	Items of Other Comprehensive Income	Total
Balance as at March 31, 2021	345.17	11,808.94	464.75	40.45	12,659.31
Profit for the year	-	-	695.94	-	695.94
Other Comprehensive Income for the year, net of Income Tax Dividend to Equity Shareholders	-	-	-	13.82	13.82
Dividend on Equity Shares	-	-	(289.24)	-	(289.24)
Balance as at March 31, 2022	345.17	11,808.94	871.45	54.27	13,079.83
Profit / (Loss) for the year	-	-	1,344.80	-	1,344.80
Other Comprehensive Income for the period / year, net of Income Tax	-	-	-	61.46	61.46
Transfer to General Reserve	-	75.96	(75.96)	-	-
Dividend to Equity Shareholders	-	-			
Dividend on Equity Shares	-	-	(173.55)	-	(173.55)
Interim Dividend to Equity Shareholders	-	-			
Interim Dividend on Equity Shares	-	-	(173.55)	-	(173.55)
Balance as at March 31, 2023	345.17	11,884.90	1,793.19	115.73	14,138.99

The accompanying Notes are an integral part of the Financial Statements

As per our report attached For Anant Rao & Mallik Chartered Accountants Firm Regn. No.006266S For and on behalf of the Board NCL Buildtek Limited (formerly NCL Alltek & Seccolor Ltd.)

V. Anant Rao Partner Membership No. 022644 **Bh. Subba Raju**Managing Director
DIN-08408400

K. Satya Subram Executive Director DIN: 07573350

Place: Hyderabad Date: June 09, 2023 **B. Madhavi** Chief Financial Officer

Rs. in lakh

Particulars	For the year ended March 31, 2023	For the year ended March 31, 2022
A. Cash Flow from Operating Activities Profit before Tax	1 004 40	989.36
	1,884.40	989.30
Adjustments for: Depreciation of Property, Plant and Equipment	1,074.45	1,060.58
Amortisation of Intangible Assets Interest Income and Notional Income	33.57 (183.83)	27.11 (55.01)
Finance Costs	1,662.16	1,079.37
Derecognisation of Financial Assets	59.81	99.99
Adjustment for Exceptional Items	(0.19)	(822.24)
Operating Profit before Working Capital changes	4,530.37	2,379.16
Changes in Working Capital		
- Adjustments for (increase) / decrease in Operating Assets: Inventories	(108.48)	(1,893.53)
Trade Receivables	(8.02)	(634.18)
Current Financial Assets	(263.16)	37.92
Non-Current Financial Assets	(28.02)	(18.95)
Other Current Assets	1,663.01	(1,483.70)
Adjustments for increase / (decrease) in Operating Liabilities:		
Trade Payables	(541.96)	231.31
Other Financial Liabilities	(712.67)	2,186.49
Other Current Financial Liabilities and Provisions	(316.08)	288.57
Cash (used in) / generated from Operations	4,214.99	1,093.09
Income Taxes paid	(272.66)	(82.88)
Net Cash (used in) / generated from Operating Activities - (A)	3,942.33	1,010.21
B. Cash Flow from Investing Activities Purchase of Property, Plant and Equipment, including Intangible Assets, Capital Work-in-Progress and Capital Advances	(1,147.54)	(771.98)
Proceeds from sale of Property, Plant and Equipment	3.31	829.00
Interest Received on Fixed Deposits	175.96	68.32
Investment in Joint Venture	425.00	(825.00)
let Cash used in Investing Activities - (B)	(543.27)	(699.66)
C. Cash Flow from Financing Activities	1 227 57	1 447 22
Proceeds from Long Term Borrowings Repayment of Long Term Borrowings	1,327.57 (1,902.61)	1,667.32 (2,801.23)
Proceeds from / (repayment of) Short Term Borrowings (net)	43.20	2,020.48
Dividend and Dividend Distribution Tax paid	(347.09)	(289.24)
Finance Costs	(1,672.16)	(1,090.12)
let Cash (used in) / from Financing Activities - (C)	(2,551.09)	(492.79)
Net (decrease) / increase in Cash and Cash Equivalents - (A+B+C)	847.95	(182.24)
Cash and Cash Equivalents at the beginning of the year (Refer Note 13 & 14)	414.83	597.08
Cash and Cash Equivalents at the end of the year (Refer Note 13 & 14)	1,262.78	414.84
Components of Cash and Cash Equivalents: Cash on Hand	2.42	4.04
zasn on Hand Balances with Banks	3.42	6.04
n Current Accounts	260.80	6.43
n Dividend Accounts	77.85	66.63
n Deposit Accounts	920.71	335.74
Total Cash and Cash Equivalents	1,262.78	414.84

Note:

The above Cash Flow Statement has been prepared under the 'Indirect Method' as set out in the Ind AS-7 on Cash Flow Statements.

The accompanying Notes are an integral part of the Financial Statements

As per our report attached For Anant Rao & Mallik Chartered Accountants Firm Regn. No.006266S

For and on behalf of the Board **NCL Buildtek Limited** (formerly NCL Alltek & Seccolor Ltd.)

V. Anant Rao Partner Membership No. 022644 **Bh. Subba Raju** Managing Director DIN-08408400 K. Satya Subram Executive Director DIN: 07573350

Place: Hyderabad Date: June 09, 2023 **B. Madhavi** Chief Financial Officer

Notes and other explanatory information to Standalone Ind AS Financial Statements for the year ended March 31,2023.

Significant Accounting Policies:

1. Corporate Information

NCL Buildtek Ltd (formerly NCL Alltek & Seccolor Limited (CIN U72200TG1986PLC006601) is an Unlisted Public Limited Company. The Company is engaged in manufacturing and selling Spray Plasters, Paints, Skim Coat, Steel Profiles, Doors, Windows (Steel, ABS, uPVC and Aluminium) and Fly Ash Bricks. The Company is organized into three divisions namely:

Windoors: The Company manufactures colour coated GI windows, and over a period started manufacturing ABS Doors in collaboration with KOS, South Korea, uPVC Doors & Windows in collaboration with Veka AG, Germany, and high-end Aluminium Windows in partnership with SCHUCO, Germany.

Coatings: NCL Buildtek was the first Company in India to manufacture Putty (Acrylic) and textured paint. The company has developed several products during last 3 $decades\ which includes\ putties\ , textures\ ,\ emulsion\ paints\ ,$ tile adhesives and masonry glue etc.

Walls:

The company has set up its first AAC Block unit near Kavuluru region, Ibrahimpatnam Mandal, Krishna District of Andhra Pradesh. To cater to the demand Company has set up one more unit in Nellore District of Andhra Pradesh. The total capacity of both the units put together is about 7,49,600 Cubic meter.

2. Basis of Preparation

This note provides the list of the Significant Accounting Policies adopted in the preparation of these Ind AS Financial Statements. These policies have been consistently applied to all the years presented, unless otherwise stated.

a. Compliance with Ind AS

The Financial Statements comply in all material aspects with Indian Accounting Standards (Ind AS) notified under Section 133 of the Companies Act, 2013 (the Act) read with Companies (Indian Accounting Standards) Rules, 2015, Companies (Accounts) Rules, 2014, and other relevant amendments and provisions of the Act.

b. Historical cost convention

The Financial Statements have been prepared on a historical cost basis, except for the following:

- Certain financial assets and liabilities (including derivative instruments) and contingent consideration that is measured at
- Assets held for sale measured at fair value less cost to sell;
- Defined benefit plans plan assets measured at fair value; and
- Share-based payments.

c. Current/Non Current Classification

Any Asset or Liability is classified as current if it satisfies any of the following conditions:

- Asset / Liability is expected to be realised / settled in the Company's normal operating cycle
- Asset is intended for sale or consumption
- Asset / Liability is held primarily for the purpose of trading
- Asset is a cash or cash equivalent unless it is restricted from being exchanged or used to settle a liability for at least twelve months after the reporting date
- In case of a Liability, the Company does not have an unconditional right to defer settlement of the liability for at least twelve months after the reporting date

Operating cycle for the business activities of the Company covers the duration of the specific project / contract / product line / service including the defect liability period wherever applicable and extends up to the realisation of receivables (including retention monies) within the agreed credit period normally applicable to the respective lines of business. For the purpose of this classification, the Company has ascertained its normal operating cycle as twelve months or the duration of the project / contract, which is based on the nature of business and time between acquisition of assets and inventories for processing and their realisation in Cash and Cash Equivalents.

3. Significant Accounting Estimates and Judgments

Estimates, assumptions concerning the future and judgments are made in the preparation of the Financial Statements. They affect the application of the Company's accounting policies, reporting amounts of assets, liabilities, income and expense and disclosures made. Although these estimates are based on management's best knowledge of current events and actions, actual result may differ from those estimates.

The critical accounting estimates and assumptions used and areas involving a high degree of judgments are described below:

Use of estimates and assumptions

In the process of applying the entity's accounting policies, management had made the following estimates and assumptions that have the significant effect on the amounts recognised in the Financial Statements. The estimates and assumptions used in accompanying Financial Statements are based upon management's evaluation of the relevant facts and circumstances as of the date of the Financial Statements are reviewed on an ongoing basis. Actual results may differ from the estimates and assumptions used in preparing the accompanying Financial Statements. Any revision to accounting estimates is recognised prospectively in current and future periods.

a. Property, Plant and Equipment & Intangible Assets

Key estimates related to long-lived assets (Property, Plant and Equipment, Mineral Leaseholds and Intangible Assets) include useful lives, recoverability of carrying values and the existence of any retirement obligations. As a result of future decisions, such estimates could be significantly modified. The useful lives are applied as per Schedule II of Companies Act, 2013 and estimated based upon our historical experience, engineering estimates and industry information. These estimates include an assumption regarding periodic maintenance and an appropriate level of annual capital expenditures to maintain the assets.

b. Employee Benefits - Measurement of Defined Benefit Obligation

Management assesses post-employment and other employee benefit obligations using the projected unit credit method based on actuarial assumptions which represent management's best estimates of the variables that will determine the ultimate cost of providing post-employment and other employee benefits.

c. Income Tax

The Company recognizes tax liabilities based upon self assessment as per the tax laws. When the final tax outcome of these matters is different from the amounts that were initially recognised, such differences will impact the income tax and deferred tax provisions in the period in which such determination is made.

4. Critical judgments made in applying accounting policies

a. Lease Classifications

The Company evaluates if an arrangement qualifies to be a lease as per the requirements of Ind AS 116. Identification of a lease requires significant judgment. The Company uses significant judgement in assessing the lease term (including anticipated renewals) and the applicable discount rate.

The Company determines the lease term as the non-cancellable period of a lease, together with both periods covered by an option to extend the lease if the Company is reasonably certain to exercise that option; and periods covered by an option to terminate the lease if the Company is reasonably certain not to exercise that option. In assessing whether the Company is reasonably certain to exercise an option to extend a lease, or not to exercise an option to terminate a lease, it considers all relevant facts and circumstances that create an economic incentive for the Company to exercise the option to extend the lease, or not to exercise the option to terminate the lease. The Company revises the lease term if there is a change in the non cancellable period of a lease.

The discount rate is generally based on the incremental borrowing rate specific to the lease being evaluated or for a portfolio of leases with similar characteristics.

b. Expected Credit Loss

Expected Credit Losses of the Company are based on an evaluation of the collectability of receivables. A considerable amount of judgment is required in assessing the ultimate realization of these receivables, including their current credit worthiness, past collection history of each customer and ongoing dealings with them. If the financial conditions of the counter parties with which the Company contracted were to deteriorate, resulting in an impairment of their ability to make payments, additional Expected Credit Loss may be required.

5. Significant Accounting Policies

5.1 Property, Plant and Equipment and Depreciation

All items of Property, Plant and Equipment are initially recorded at cost. The cost of an item of plant and equipment is recognized as an asset if, and only if, it is probable that future economic benefits associated with the item will flow to the Company and the cost of the item can be measured reliably.

Cost includes its purchase price (after deducting trade discounts and rebates), import duties & non-refundable purchase taxes, any costs directly attributable to bringing the asset to the location & condition necessary for it to be capable of operating in the manner intended by management, Borrowing Costs on qualifying assets and asset retirement costs. When parts of an item of Property, Plant and Equipment have different useful lives, they are accounted for as separate items (major components) of Property, Plant and Equipment.

The activities necessary to prepare an asset for its intended use or sale extend to more than just physical construction of the asset. It may also include technical (DPR, environmental, planning, land acquisition and geological study) and administrative work such as obtaining approvals before the commencement of physical construction.

The cost of replacing a part of an item of Property, Plant and Equipment is capitalized if it is probable that the future economic benefits of the part will flow to the Company and that its cost can be measured reliably. The carrying amount of the replaced part is derecognized.

Costs of day to day repairs and maintenance costs are recognized into the Statement of Profit and Loss as incurred.

Subsequent to recognition, Property, Plant and Equipment are measured at cost less accumulated depreciation and any accumulated impairment losses.

The carrying values of Property, Plant and Equipment are reviewed for impairment when events or changes in circumstances indicate that the carrying value may not be recoverable.

The residual values, estimated useful lives and depreciation method are reviewed at each financial year-end and adjusted prospectively, if appropriate.

An item of Property, Plant and Equipment is derecognized upon disposal or when no future economic benefits are expected from its use or disposal. Any gain or loss arising on derecognition of the asset is recognised in the Statement of Profit and Loss in the year the asset is derecognized.

Assets under installation or under construction as at the Balance Sheet date are shown as Capital Work in Progress.

Depreciation is provided on Straight Line Method, as per the provisions of Schedule II of the Companies Act, 2013 or based on useful life estimated on the technical assessment. Asset class wise useful lives are as under:

Factory Buildings - 30 Years - 60 Years Non-Factory Buildings Plant and Machinery - 15 Years Computer - 3 Years Furniture and Fixtures - 10 Years Vehicles 8 Years Electrical Installation - 10 Years Office Equipment 5 Years

5.2 Intangible Assets & Amortization

Intangible Assets are recognised when it is probable that the future economic benefits that are attributable to the asset will flow to the enterprise and the cost of the asset can be measured reliably.

Intangible Assets are stated at cost of acquisition less accumulated amortisation and accumulated impairment losses, if any. Product development cost recognises on initial product registration charges, analysis and other relevant costs and are stated as intangible assets less accumulated amortisation and impairment losses.

Subsequent expenditure related to an item of Intangible Assets are added to its book value only if they increase the future benefits from the existing asset beyond its previously assessed standard of performance.

The Company amortizes Computer Software and Licences using the straight-line method over its estimated useful economic life, which is generally a period of 3 years.

5.3 Investment Properties

Property that is held for long-term rental yields or for capital appreciation or both is classified as Investment Property. Investment Property is measured at its cost, including related transaction costs and where applicable Borrowing Costs. Subsequent expenditure is capitalised to the asset's carrying amount only when it is probable that future economic benefits associated with the expenditure will flow to the Company and the cost of the item can be measured reliably. All other repairs and maintenance costs are expensed when incurred. When part of an Investment Property is replaced, the carrying amount of the replaced part is derecognized.

Investment Properties are depreciated using the straight-line method as per the provisions of Schedule II of the Companies Act, 2013 or based on useful life estimated on the technical assessment.

5.4 Inventories

Raw Materials, Consumables, Stores and Spares and Finished Goods are valued at lower of cost and net realizable value. Cost is determined on weighted average cost method.

Net realizable value is the estimated selling price in the ordinary course of business, less estimated costs of completion and estimated costs necessary to make the sale.

Inventories are valued at lower of cost or net realizable value.

Goods-in transit are valued at cost which represents the cost incurred up to the stage at which the goods are in transit.

5.5 Impairment of Non-Financial Assets

At each reporting date, the Company assesses whether there is any indication that an asset may be impaired. Where an indicator of impairment exists, the Company makes a formal estimate of recoverable amount. Where the carrying amount of an asset exceeds its recoverable amount the asset is considered impaired and is written down to its recoverable amount.

Recoverable amount is the greater of fair value less costs to sell and value in use. It is determined for an individual asset, unless the asset does not generate cash inflows that are largely independent of those from other assets or groups of assets, in which case, the recoverable amount is determined for the cash generating unit to which the asset belongs.

In assessing value in use, the estimated future cash flows are discounted to their present value using a pre-tax discount rate that reflects current market assessments of the time value of money and the risks specific to the asset.

5.6 Non-current Assets Held for Sale

Non-current Assets, or disposal groups comprising assets and liabilities, that are expected to be recovered through sale rather than through continuing use, are classified as Held for Sale. Immediately before classification as Held for Sale, the assets or components of the disposal group, are re-measured in accordance with the Company's Accounting Policies. Thereafter, the assets or disposal group, are measured at the lower of their carrying amount and fair value less costs to sell. Any impairment losses on initial classification as Held for Sale or subsequent gain on re measurement are recognized into the Statement of Profit and Loss. Gains are not recognized in excess of any cumulative impairment losses.

5.7 Financial Assets

Financial Assets comprise of investments in equity and debt securities, Trade Receivables, Cash and Cash Equivalents and Other Financial Assets.

Initial recognition:

All Financial Assets are recognized initially at fair value. Purchases or sales of Financial Asset that require delivery of assets within a time frame established by regulation or convention in the market place (regular way trades) are recognized on the trade date, i.e., the date that the Company commits to purchase or sell the assets.

Subsequent Measurement:

a) Financial Assets measured at amortised cost:

Financial Assets held within a business model whose objective is to hold Financial Assets in order to collect contractual cash

flows and the contractual terms of the Financial Assets give rise on specified dates to cash flows that are solely payments of principal and interest on the principal amount outstanding are measured at amortised cost using Effective Interest Rate (EIR) method. The EIR amortization is recognised as finance income in the Statement of Profit and Loss. The Company while applying above criteria has classified the following at amortised cost:

- · Trade Receivables
- · Cash and Cash Equivalents
- · Other Financial Assets

Financial Assets at Fair Value Through Other Comprehensive Income (FVTOCI):

Financial Assets held within a business model whose objective is to hold Financial Assets in order to collect contractual cash flows, selling the Financial Assets and the contractual terms of the Financial Assets give rise on specified dates to cash flows that are solely payments of principal and interest on the principal amount outstanding are measured at FVTOCI. Fair Value movements in Financial Assets at FVTOCI are recognised in Other Comprehensive Income. Equity instruments held for trading are classified at Fair Value Through Profit or Loss (FVTPL). For other equity instruments the Company classifies the same at FVTOCI. The classification is made on initial recognition and is irrevocable. Fair Value changes on equity investments at FVTOCI, excluding dividends are recognised in Other Comprehensive Income (OCI).

Financial Assets at Fair Value Through Profit or Loss (FVTPL)

Financial Assets are measured at Fair Value Through Profit or Loss if it does not meet the criteria for classification as measured at amortised cost or at Fair Value Through Other Comprehensive Income. All fair value changes are recognised in the Statement of Profit and Loss.

b) Investment in subsidiaries, joint ventures & associates are carried at cost in the separate Financial Statements.

Impairment of Financial Assets:

Financial Assets are tested for impairment based on the Expected Credit Losses.

a) Trade Receivables

An impairment analysis is performed at each reporting date. The Expected Credit Losses over life time of the asset are estimated by adopting the simplified approach using a provision matrix which is based on historical loss rates reflecting current condition and forecasts of future economic conditions. In this approach, assets are grouped on the basis of similar credit characteristics such as customer segment, past due status and other factors which are relevant to estimate the expected cash loss from these assets.

b) Other Financial Assets

Other Financial Assets are tested for impairment based on significant change in credit risk since initial recognition and impairment is measured based on probability of default over the life time when there is significant increase in credit risk.

De-recognition of Financial Assets:

A Financial Asset is derecognized only when:

 The Company has transferred the rights to receive cash flows from the Financial Asset or Where the entity has transferred an asset and transferred substantially all risks and rewards of ownership of the Financial Asset, in such cases the Financial Asset is derecognized. Where the entity has neither transferred a Financial Asset nor retains substantially all risks and rewards of ownership of the Financial Asset, the Financial Asset is also derecognized if the Company has not retained control of the Financial Asset.

5.8 Cash and Cash Equivalents

Cash and Cash Equivalents comprise cash at bank and in hand and short-term investments with an original maturity of three months or less. Deposits with banks are subsequently measured at amortized cost and short term investments are measured at fair value through Statement of Profit and Loss.

5.9 Share Capital

Equity Shares are classified as equity.

5.10 Financial Liabilities

Initial recognition

Financial Liabilities are recognized when, and only when, the Company becomes a party to the contractual provisions of the financial instrument. The Company determines the classification of its Financial Liabilities at initial recognition. All Financial Liabilities are recognized initially at fair value plus any directly attributable transaction costs, such as loan processing fees and issue expenses.

Subsequent measurement - at amortised cost

After initial recognition, Financial Liabilities are subsequently measured at amortised cost using the Effective Interest Rate (EIR) method. Gains and losses are recognised in profit or loss when the liabilities are de recognised, and through the amortization process.

De recognition

A financial liability is de recognised when the obligation under the liability is discharged or cancelled or expired. When an existing financial liability is replaced by another from the same lender on substantially different terms, or the terms of an existing liability are substantially modified, such an exchange or modification is treated as a de recognition of the original liability and the recognition of a new liability, and the difference in the respective carrying amounts is recognised in Statement of Profit and Loss.

5.11 Borrowing Costs

Borrowing Costs directly attributable to the acquisition, construction or production of an asset that necessarily takes a substantial period of time to get ready for its intended use or sale are capitalized as part of the cost of the respective asset. All other Borrowing Costs are expensed in the period they occur. Borrowing Costs consist of interest, exchange differences arising from foreign currency borrowings to the extent they are regarded as an adjustment to the interest cost and other costs that an entity incurs in connection with the borrowing of funds.

Investment income earned on the temporary investment of specific borrowings pending their expenditure on qualifying assets is deducted from the Borrowing Costs eligible for capitalization.

5.12 Employee Benefits

Employee Benefits are charged to the Statement of Profit and Loss for the year.

Retirement benefits in the form of Provident Fund are defined contribution scheme and such contributions are recognised, when the contributions to the respective funds are due. There are no other obligation other than the contribution payable to the respective

funds Gratuity liability is defined benefit obligation and is provided for on the basis of actuarial valuation on projected unit credit method made at the end of each financial year. Re-measurement in case of defined benefit plans gains and losses arising from experience adjustments and changes in actuarial assumptions are recognised in the period in which they occur, directly in Other Comprehensive Income and they are included in retained earnings in the Statement of Changes in Equity in the Balance Sheet.

Compensated absences are provided for on the basis of actuarial valuation on projected unit credit method made at the end of each financial year. Re-measurements as a result of experience adjustments and changes in actuarial assumptions are recognised in Statement of Profit and Loss.

The amount of Non-current and Current portions of Employee Benefits is classified as per the actuarial valuation at the end of each financial year.

5.13 Income Taxes

Income tax expense is comprised of current and deferred taxes. Current and deferred tax is recognized in net income except to the extent that it relates to a business combination or items recognized directly in equity or in Other Comprehensive Income. Current income taxes for the current period, including any adjustments to tax payable in respect of previous years, are recognized and measured at the amount expected to be recovered from or payable to the taxation authorities based on the tax rates that are enacted or substantively enacted by the end of the reporting period.

Deferred income tax assets and liabilities are recognized for temporary differences between the Financial Statements carrying amounts of existing assets and liabilities and their respective tax base using the tax rates that are expected to apply in the period in which the deferred tax asset or liability is expected to settle, based on the laws that have been enacted or substantively enacted by the end of reporting period.

Deferred tax assets and liabilities are not recognized if the temporary difference arises from goodwill or from the initial recognition (other than in a business combination) of other assets and liabilities in a transaction that affects neither the taxable income nor the accounting income. Deferred tax assets are generally recognized for all deductible temporary differences to the extent that it is probable that taxable income will be available against which they can be utilized. Deferred tax assets are reviewed at each reporting date and reduced accordingly to the extent that it is no longer probable that they can be utilized.

In the situations where the Company is entitled to a tax holiday under the Income-Tax Act, 1961 enacted in India or tax laws prevailing in the respective tax jurisdictions where it operates, no deferred tax (asset or liability) is recognized in respect of temporary differences which reverse during the tax holiday period, to the extent the Company's gross total income is subject to the deduction during the tax holiday period.

Deferred tax in respect of temporary differences which reverse after the tax holiday period is recognized in the year in which the temporary differences originate. However, the Company restricts recognition of deferred tax assets to the extent that it has become reasonably certain, that sufficient future taxable income will be available against which such deferred tax assets can be realized. For recognition of deferred taxes, the temporary differences which originate first are considered to reverse first.

Deferred tax assets and liabilities are offset when there is legally enforceable right of offset current tax assets and liabilities when the

deferred tax balances relate to the same taxation authority. Current tax asset and liabilities are offset where the entity has legally enforceable right to offset and intends either to settle on a net basis or to realize the asset and settle the liability simultaneously.

5.14 Minimum Alternate Tax (MAT)

MAT credit is recognised as an asset only when and to the extent there is convincing evidence that the Company will pay normal income tax during the specified period. In the year in which the MAT credit becomes eligible to be recognized as an asset in accordance with the recommendations contained in Guidance Note issued by the Institute of Chartered Accountants of India, the said asset is created by way of a credit to the statement of profit and loss and shown as MAT Credit Entitlement. The Company reviews the same at each Balance Sheet date and writes down the carrying amount of MAT Credit Entitlement to the extent there is no longer convincing evidence to the effect that Company will pay normal income tax during the specified period.

5.15 Leases

Effective April 1, 2019, the Company has applied Ind AS 116 using the modified retrospective approach and therefore the comparative information has not been restated and continues to be reported under Ind AS 17.

For contracts entered into or changed, on or after April 1, 2019, the Company assesses whether a contract is or contains a lease. A contract is or contains a lease if the contract conveys the right to control the use of an identified asset for a period of time in exchange for consideration. To assess whether a contract conveys the right to control the use of an identified asset, the Company assesses whether:

- the contract involves the use of an identified asset;
- the Company has the right to obtain substantially all of the economic benefits from use of the asset throughout the period of use; and
- the Company has the right to direct the use of the asset.

At inception or on reassessment of a contract that contains a lease component, the Company allocates the consideration in the contract to each lease component on the basis of their relative stand-alone prices. However, for the leases of land and buildings in which it is a lessee, the Company has elected not to separate non lease components and account for the lease and non-lease components as a single lease component.

For contracts entered into before April 1, 2019, the Company determined whether the arrangement was or contained a lease based on the assessment of whether:

- fulfilment of the arrangement was dependent on the use of a specific asset or assets; and
- the arrangement had conveyed a right to use the asset.

Company as a lessee

The Company recognises a Right-of-use Asset and a Lease Liability at the lease commencement date. The Right-of-use Asset is initially measured at cost, which comprises the initial amount of the Lease Liability adjusted for any lease payments made at or before the commencement date, plus any initial direct costs incurred and an estimate of costs to dismantle and remove the underlying asset or to restore the underlying asset or the site on which it is located, less any lease incentives received.

The Right-of-use Asset is subsequently depreciated using the straight-line method from the commencement date to the earlier of the end of the useful life of the Right-of-use Asset or the end of the lease term. The estimated useful lives of Right-of-use Assets are

determined on the same basis as those of Property, Plant and Equipment. In addition, the Right-of-use Asset is periodically reduced by impairment losses, if any, and adjusted for certain remeasurements of the Lease Liability.

The Lease Liability is initially measured at the present value of the lease payments that are not paid at the commencement date, discounted using the interest rate implicit in the lease or, if that rate cannot be readily determined, the Company's incremental borrowing rate. Generally, the Company uses its incremental borrowing rate as the discount rate.

Lease payments included in the measurement of the Lease Liability comprise the following:

- fixed payments, including in-substance fixed payments;
- variable lease payments that depend on an index or a rate, initially measured using the index or rate as at the commencement date;
- amounts expected to be payable under a residual value guarantee; and
- the exercise price under a purchase option that the Company is reasonably certain to exercise, lease payments in an optional renewal period if the Company is reasonably certain to exercise an extension option, and penalties for early termination of a lease unless the Company is reasonably certain not to terminate early.

The Lease Liability is measured at amortised cost using the effective interest method. It is remeasured when there is a change in future lease payments arising from a change in an index or rate, if there is a change in the Company's estimate of the amount expected to be payable under a residual value guarantee or if the Company changes its assessment of whether it will exercise a purchase, extension or termination option.

When the Lease Liability is remeasured in this way, a corresponding adjustment is made to the carrying amount of the Right-of-use Asset, or is recorded in Statement of Profit and Loss if the carrying amount of the Right-of-use Asset has been reduced to zero.

The Company presents Right-of-use Assets that do not meet the definition of investment property and Lease Liabilities as a separate line item on the face of the Balance Sheet.

Short-term leases and leases of low-value assets: The Company has elected not to recognise Right-of-use Assets and Lease Liabilities for short-term leases that have a lease term of 12 months or less and leases of low-value assets. The Company recognises the lease payments associated with these leases as an expense on a straight-line basis over the lease term.

As a lessor

Lease income from operating leases where the Company is a lessor is recognised in income on a straight-line basis over the lease term unless the receipts are structured to increase in line with expected general inflation to compensate for the expected inflationary cost increases. The respective Leased Assets are included in the Balance Sheet based on their nature.

5.16 Provisions

A provision is recognized if, as a result of a past event, the Company has a present legal or constructive obligation that can be estimated reliably and it is probable that an outflow of economic benefits will be required to settle the obligation. Provisions are measured at the present value of management's best estimate of the expenditure required to settle the present obligation at the end of the reporting period. The discount rate used to determine the present value is a

pre-tax rate that reflects current market assessments of the time value of money and the risks specific to the liability. The increase in the provision due to the passage of time is recognised as interest expense and is recorded over the estimated time period until settlement of the obligation. Provisions are reviewed and adjusted, when required, to reflect the current best estimate at the end of each reporting period.

The Company recognizes decommissioning provisions in the period in which a legal or constructive obligation is incurred. A corresponding decommissioning cost is added to the carrying amount of the associated Property, Plant and Equipment and it is depreciated over the estimated useful life of the asset.

5.17 Contingent Liabilities

Contingent Liability is disclosed in case of:

- A present obligation arising from past events, when it is not probable that an outflow of resources will be required to settle the obligation;
- A present obligation arising from past events, when no reliable estimate is possible;
- A possible obligation arising from past events whose existence will be confirmed by the occurrence or nonoccurrence of one or more uncertain future events beyond the control of the Company where the probability of outflow of resources is not remote.

5.18 Contingent Assets

Contingent Assets are not recognized but disclosed in the Financial Statements when an inflow of economic benefits is probable.

5.19 Fair Value Measurements

Company uses the following hierarchy when determining fair values:

- Level 1 Quoted prices (unadjusted) in active markets for identical assets or liabilities;
- Level 2 Inputs other than quoted prices included in Level 1 that are observable for the asset or liability, either directly (prices) or indirectly (derived from prices); and
- Level 3 Inputs for the asset or liability that are not based on observable market data.

The fair value of financial instruments traded in active markets is based on quoted market prices at the reporting dates. A market is regarded as active if quoted prices are readily and regularly available from an exchange, dealer, broker, industry group, pricing service, or regulatory agency and those prices represent actual and regularly occurring market transactions on an arm's length basis. The fair value for these instruments is determined using Level 1 inputs.

The fair value of financial instruments that are not traded in an active market (for example, over the counter derivatives) is determined by using valuation techniques. These valuation techniques maximize the use of observable market data where it is available and rely as little as possible on entity specific estimates. If all significant inputs required to fair value an instrument are observable, the instrument is fair valued using level 2 inputs.

If one or more of the significant inputs is not based on observable market data, the instrument is fair valued using Level 3 inputs. Specific valuation techniques used to value financial instruments include:

- Quoted market prices or dealer quotes for similar instruments
- The fair value of interest rate swaps is calculated as the present value of the estimated future cash flows based on observable yield curves

- The fair value of forward foreign exchange contracts is determined using forward exchange rates at the reporting dates, with the resulting value discounted back to present value
- Other techniques, such as discounted cash flow analysis, are used to determine fair value for the remaining financial instruments

5.20 Revenue Recognition

The Company recognises revenue from contracts with customers based on a five-step model, such as to, identifying the contracts with a customer, identifying the performance obligations in the contract, determine the transaction price, allocate the transaction price to the performance obligations in the contract and recognise revenue when (or as) the entity satisfies a performance obligation at a point in time or over time.

The Company satisfies a performance obligation and recognises revenue over time, if one of the following criteria is met:

- The customer simultaneously receives and consumes the benefits provided by the Company's performance as the Company performs; or
- The Company's performance creates or enhances an asset that the customer controls as the asset is created or enhanced; or
- The Company's performance does not create an asset with an alternative use to the Company and the entity has an enforceable right to payment for performance completed to date.

For performance obligations where one of the above conditions are not met, revenue is recognised at the point in time at which the performance obligation is satisfied.

5.21 Foreign Currency Transactions

Transactions in foreign currencies are translated to the functional currency of the Company, at exchange rates in effect at the transaction date. At each reporting date monetary assets and liabilities denominated in foreign currencies are translated at the exchange rate in effect at the date of the Financial Statements. The translation for other non-monetary assets is not updated from historical exchange rates unless they are carried at fair value.

5.22 Government Grants

Government Grants are recognised where there is reasonable assurance that the grant will be received and all attached conditions will be complied with. When the grant relates to an expense item, it is recognised as income on a systematic basis over the periods that the related costs, for which it is intended to compensate, are expensed.

5.23 Earnings Per Share

Basic Earnings Per Share are calculated by dividing the profit attributable to owners of the Company by the weighted average number of equity shares outstanding during the financial year, adjusted for bonus elements in equity shares issued during the year and excluding treasury shares.

Diluted Earnings Per Share adjust the figures used in the determination of Basic Earnings Per Share to take into account, the after income tax effect of interest and other financing costs associated with dilutive potential equity shares and the weighted average number of additional equity shares that would have been outstanding assuming the conversion of all dilutive potential equity shares.

5.24 Segmental Reporting

Operating Segments are reported in a manner consistent with the internal reporting provided to the chief operating decision makers, who are responsible for allocating resources and assessing performance of the Operating Segments.

6. Property, Plant and Equipment

Particulars	Freehold Land	Buildings	Plant & Equipment	Furniture and Fixtures	Office Equipment	Computers	Vehicles	Total
Gross Carrying Value Balance as at Anril 1 2021	1 739 72	4 625 78	11 161 49	160 65	76 666	68.05	02 692	18 740 66
Additions	286.10	134.05	339.78	3.62	3.30	13.67	18.15	798.67
Disposals / Deductions	1	1	(3.54)	7.70	4.19	ı	(2.67)	5.68
Balance as at March 31, 2022	2,025.82	4,759.83	11,497.73	171.97	229.76	81.72	778.18	19,545.01
Additions	28.99	81.11	138,56	15.97	3.34	10.79	165.48	444.24
Disposals / Deductions	1	1	(2.15)	1	ı	(1.07)	(9.40)	(12.62)
Balance as at March 31, 2023	2,054.81	4,840.94	11,634.14	187.94	233.10	91.44	934.26	19,976.63
Depreciation and Impairment								
Balance as at April 1, 2021	ı	287.21	1,712.37	32.78	59.62	36.98	316.09	2,445.05
Depreciation Expense	I	135.48	760.47	17.39	40.76	15.65	90.52	1,060.27
Depreciation on Disposals / Deductions	ı	İ	(0.30)	7.70	4.19	ļ	0.85	12.44
Balance as at March 31, 2022		422.69	2,472.54	57.87	104.57	52.63	407.46	3,517.76
Depreciation Expense	1	141.53	771.43	13.50	41.10	14.52	92.37	1,074.45
Depreciation on Disposals / Deductions	1	ı	(0.26)	1	ı	(0.56)	(8.67)	(6.49)
Balance as at March 31, 2023	1	564.22	3,243.71	71.37	145.67	66.59	491.16	4,582.72
Net Carrying Value								
As at March 31, 2022	2,025.82	4,337.14	9,025.19	114.10	125.19	29.09	370.72	16,027.25
As at March 31, 2023	2,054.81	4,276.72	8,390.43	116.57	87.43	24.85	443.10	15,393.91

s
gres
٦
<u>=</u>
Š
<u>≷</u>
朝
ت
_

	INS. III IAN
Particulars	Amount
Balance as at April 1, 2021	386.40
Additions	1,142.80
Capitalisations	(798.67)
Balance as at March 31, 2022	730.53
Additions	1,083
Capitalisations	(1,072)
Balance as at March 31, 2023	741.59

7A. Capital Work-in-Progress Ageing Schedule :

Rs. in lakh

Particulars	An	Amount in CWIP for a period of:				
	Less than 1 year	1 - 2 years	2 - 3 years	More than 3 years	Total	
As at 31st March,2023						
(i) Projects in Progress						
(a) Projects (b) Others	683.85 17.77	2.00	- 6.65	31.32	683.85 57.74	
(ii) Projects Temporarily suspended						
Total	701.62	2.00	6.65	31.32	741.59	
As at 31st March,2022						
(i) Projects in Progress						
(a) Projects (b) Others	692.55	6.65	31.32		- 730.52	
(ii) Projects Temporarily suspended						
Total	692.55	6.65	31.32	-	730.52	

8. Intangible Assets Rs. in lakh

Particulars	Computer Software
Gross Carrying Value Balance as at April 1, 2021 Additions Disposals / Deductions	90.63 8.07 -
Balance as at March 31, 2022	98.70
Additions Disposals / Deductions	-
Balance as at March 31, 2023	98.70
Depreciation and Impairment Balance as at April 1, 2021 Depreciation Expense Depreciation on Disposals / Deductions	51.06 27.10 -
Balance as at March 31, 2022	78.16
Depreciation Expense Depreciation on Disposals / Deductions	12.38
Balance as at March 31, 2023 Net Carrying Value	90.54
As at March 31, 2022	20.54
As at March 31, 2023	8.16

8A. Right-of-use asset Rs. in lakh

Particulars	Leasehold Land
Gross Carrying Value Balance as at April 1, 2021 Additions Disposals / Deductions	32.61 - -
Balance as at March 31, 2022	32.61
Additions Disposals / Deductions	627.51
Balance as at March 31,2023	660.12
Depreciation and Impairment Balance as at April 1, 2021 Depreciation Expense Depreciation on Disposals / Deductions	5.28 0.33 -
Balance as at March 31, 2022	5.61
Depreciation Expense Depreciation on Disposals / Deductions	21.19
Balance as at March 31,2023	26.80
Net Carrying Value As at March 31, 2022 As at March 31,2023	27.00 633.32

9. Investments Rs. in lakh

Darticulars		As at March 31, 2023		As at March 31, 2022	
Pari	Particulars		Amount	No. of Shares	Amount
l) (a)	Unquoted Investments: Investment in Equity Instruments of Subsidiaries NCL ASL Services Pvt. Ltd. (Formerly Span Tile Mfg. Co. Pvt. Ltd.), Rs. 100 each fully paid up	0.20	70.00	0.20	70.00
	Total	0.20	70.00	0.20	70.00
(b)	Investment in Equity Instruments of Associates held for sale NCL Veka Limited (Formerly NCL Wintech India Ltd.), Rs.10 fully paid-up	62.32	1,130.70	62.32	1,130.70
	Total	62.32	1,130.70	62.32	1,130.70
(c)	Investment in Joint Venture NCL Buildtek & NCL Industries JV	-	400.00	-	825.00
	Total	-	400.00	-	825.00
	Total		1,600.70		2,025.70

10. Other Financial Assets Rs. in lakh

Particulars	As at March 31, 2023	As at March 31, 2022
Non Current (unsecured, considered good, unless stated otherwise)		
Security Deposits	95.54	67.53
Total	95.54	67.53

11. Inventories Rs. in lakh

Particulars	As at March 31, 2023	As at March 31, 2022
Raw Materials and Packing Materials	3,591.46	4,009.02
Work-in-Progress	795.30	76.65
Finished Goods	1,051.26	1,320.35
Stores and Spares	449.70	373.23
Total	5,887.72	5,779.25

12. Trade Receivables Rs. in lakh

	Non C	urrent	Current	
Particulars	As at March 31, 2023	As at March 31, 2022	As at March 31, 2023	As at March 31, 2022
Unsecured, Considered good	977.12	1,239.05	8,442.34	8,232.75
Less: Provision for Credit Impaired	93.08	93.63	-	-
Total	884.04	1,145.42	8,442.34	8,232.75

12.1 Trade Receivables Ageing

As at March 31,2023

Rs. in lakh

Particulars	Less than 6 Months	6 Months - 1 Year	1-2 Years	2-3 Years	More than 3 Years	Total
Undisputed Trade receivables - due and considered good	4,895.11	1,085.11	929.68	1,321.89	210.55	8,442.34
Total	4,895.11	1,085.11	929.68	1,321.89	210.55	8,442.34

As at March 31,2022 Rs. in lakh

Particulars	Less than 6 Months	6 Months - 1 Year	1-2 Years	2-3 Years	More than 3 Years	Total
Undisputed Trade receivables - due and considered good	5,089.84	826.79	617.64	1,594.35	104.13	8,232.75
Total	5,089.84	826.79	617.64	1,594.35	104.13	8,232.75

13. Cash and Cash Equivalents

Rs. in lakh

Particulars	As at March 31, 20	As at March 31, 2022
Cash on Hand Balances with Banks	3.42	6.04
- In Current Accounts	260.80	6.43
- in Dividend Accounts	77.85	66.63
Total	342.07	79.10

14. Bank Balances

Particulars	As at March 31, 2023	As at March 31, 2022
In Deposit Accounts		
Deposits maturing for more than 3 months but less than 12 months	231.92	90.25
Margin Money	688.78	245.48
Total	920.70	335.73

15. Other Financial Assets Rs. in lakh

Particulars	As at March 31, 202	As at March 31, 2022
Advances to Employees	17.14	4.97
EMD & Security Deposits	5.92	5.91
Deposits	3.02	4.05
Deposit with Others	27.02	26.04
Interest Receivable	13.04	5.18
Insurance Claim Receivable *	293.91	293.91
Inter Corporate Loan Given	210.12	-
Dividend Receivable	40.92	-
Total	611.09	340.06

On October 1, 2020 a fire broke out in a shed located in Factory premises at Mattapally, Suryapet District, Telangana, wherein certain equipment and inventory items were stored. There has been no loss of life. The Assets and inventory items are fully insured with the National Insurance Company Limited and the Company is following up with the insurance company for settlement of the claim. Based on the conditions of insurance policy, an amount of Rs. 17.16 lakh has been provided for (exceptional item) in the financial year 2020-21 and the claim amount of Rs. 293.91 lakh (after adjusting salvage disposal value of Rs. 15.25 lakh) is shown above as receivable.

16. Current Tax Assets (Net)

Rs. in lakh

Particulars	As at March 31, 2023	As at March 31, 2022
Current Tax Assets (net)	119.06	6.35
Total	119.06	6.35

17. Other Current Assets

Rs. in lakh

Particulars	As at March 31, 2023	As at March 31, 2022
MAT Credit Entitlement	102.70	221.20
Advances for Purchase of Property, Plant and Equipment	295.31	230.61
Advances to Suppliers	675.86	1,044.24
Prepaid Expenses	326.11	357.52
Balances with Statutory / Government Authorities	831.42	2,094.59
Total	2,231.40	3,948.16

18. Equity Share Capital

Particulars	As at Marc	h 31, 2023	As at March 31, 2022		
Particulars	No. of Shares	Amount	No. of Shares	Amount	
Authorised Share Capital Equity Shares of Rs. 10 each	250.00	2,500.00	250.00	2,500.00	
Issued Share Capital Equity Shares of Rs. 10 each	127.45	1,274.54	127.45	1,274.54	
Subscribed and Paid up Share Capital Equity Shares of Rs. 10 each	115.70	1,156.97	115.70	1,156.97	
Total	115.70	1,156.97	115.70	1,156.97	

18.1 Reconciliation of the shares outstanding at the beginning and at the end of the reporting year

Rs. in lakh

	For the Ye	ear ended	For the Year ended	
Particulars	As at March 31, 2023		As at March 31, 2022	
	No. of Shares	Amount	No. of Shares	Amount
Opening Shares Outstanding	115.70	1,156.97	115.70	1,156.97
Add: Issued during the year	-	-	-	-
Closing Shares Outstanding	115.70	1,156.97	115.70	1,156.97

^{18.2} The Company has only one class of equity shares having a par value of Rs.10 per share. Each holder of equity shares is entitled to one vote per share at the general meetings of the Company. The Company declares and pays dividends in Indian Rupees.

In the event of liquidation of the Company, the holders of equity shares will be entitiled to receive remaining assets of the Company, after distribution of all preferential amounts in the proporation of the number of equity shares held by the shareholders.

18.3 Details of shareholders, holding more than 5% shares in the Company

Rs. in lakh

Name of the Shareholder	As at Marc	h 31, 2023	As at March 31, 2022		
Name of the Shareholder		% Holding	No. of Shares	% Holding	
Sri. K. Ravi	7.01	6.06	7.01	6.06	
Sri. K. Gautam	7.76	6.71	7.72	6.67	
Smt. K. Pooja	8.32	7.19	8.28	7.16	
Sri. Ashven Datla	5.65	4.88	8.50	7.35	

18.4 Details of Shares held by promoters

SI.	No. of the Clark H.	As at March	31, 2023	As at March	31, 2022	Chang	ge During th	e Year
No.	Name of the Shareholder	No. of Shares	Amount	No. of Shares	Amount	Sales	Purchase	% of Change
1	Pooja Kalidindi	8.32	7.19	8.28	7.16	-	0.04	0.03
2	Gautam Kalidindi	7.76	6.71	7.72	6.67	-	0.04	0.04
3	Kalidindi Ravi	7.01	6.06	7.01	6.06	-	-	-
4	Kalidindi Roopa	5.65	4.88	5.61	4.85	-	0.04	0.04
5	Ashven Datla	5.65	4.88	8.50	7.35	2.85	-	(2.46)
6	Kalidindi Shilpa	5.61	4.85	5.61	4.85	-	-	-
7	Anuradha Kalidindi	4.61	3.98	4.61	3.98	-	-	-
8	Madhu Kalidindi	3.90	3.37	3.90	3.37	-	-	-
9	Goradia Vinodrai Vachharaj Goradia Charulata Vinodrai	2.08	1.79	2.08	1.79	-	-	-
10	Goradia Charulata Vinodrai Goradia Vinodrai Vachharaj	1.98	1.71	1.98	1.71	-	-	-
11	Divya Penumacha	1.50	1.30	1.50	1.30	-	-	-
12	Kanumilli Sudheer	1.34	1.16	1.34	1.16	-	-	-
13	Vijaya Lakshmi Kanumilli	1.16	1.00	1.16	1.00	-	-	-
14	Madhavi Penumasta	1.05	0.90	1.05	0.90	-	-	-
15	K Mallika	0.99	0.85	0.99	0.85	-	-	-
16	G Jyothi	0.97	0.84	0.97	0.84	-	-	-
17	Varma P A K	0.97	0.84	0.97	0.84	-	-	-
18	Padma Gottumukkala	0.96	0.83	0.96	0.83	-	-	-
19	Penmetsa Narasimha Raju	-	-	0.93	0.80	0.93	-	(0.80)
20	Sridevi Manthena	0.88	0.76	0.88	0.76	-	-	-
21	Penmetsa Vara Lakshmi	-	-	0.85	0.73	0.85	-	(0.73)
22	Geeta Goradia Nirhmal V Goradia	0.83	0.71	0.83	0.71	-	-	-

Rs. in lakh

								ks. In Iakn
23	Nirmala Kanumilli	0.82	0.71	0.82	0.71	-	-	-
24	Aditi Krishna Sundari Penumatcha	0.66	0.57	0.66	0.57	-	-	-
25	Meera B Goradia Bimal V Goradia	0.58	0.50	0.58	0.50	-	-	-
26	Somaraju Sakhineti	0.57	0.49	0.57	0.49	-	-	-
27	P Aparna Krishna	0.50	0.43	0.50	0.43	-	-	-
28	Parvati Sakhineti	0.50	0.43	0.50	0.43	-	-	-
29	Penumatsa Satyanarayana Raju	0.45	0.39	0.45	0.39	-	-	-
30	Bimal Goradia Meera Goradia	0.32	0.28	0.32	0.28	-	-	-
31	Utkal B Goradia Hiral U Goradia	0.31	0.27	0.31	0.27	-	-	-
32	Kanumilli Malathi	0.29	0.25	0.29	0.25	-	-	-
33	Surapaneni Madhavi	0.27	0.23	0.27	0.23	-	-	-
34	Nirhmal V Goradia Geeta Goradia	0.24	0.21	0.24	0.21	-	-	-
35	Valli P	0.24	0.21	0.24	0.21	-	-	-
36	Penmetcha Manoj Raj	0.23	0.19	0.23	0.19	-	-	-
37	Vijaya Raghavan Endlur	0.20	0.18	0.20	0.18	-	-	-
38	Kalidindi Abhiram Chandra	0.18	0.16	0.18	0.16	-	-	-
39	Ashwin Goradia Bharti Goradia	0.14	0.12	0.14	0.12	-	-	-
40	Sai Sreedhar Kanumilli	0.13	0.11	0.13	0.11	-	-	-
41	Bharti Goradia Ashwin Goradia	0.10	0.09	0.10	0.09	-	-	-
42	Subba Raju Bhupatiraju	0.10	0.08	0.05	0.04	-	0.04	0.04
43	G.T. Sandeep	0.08	0.07	0.08	0.07	-	-	-
44	Hiral Utkal Goradia Utkal Bimal Goradia	0.05	0.04	0.05	0.04	-	-	-
45	"Meera Bimal GoradiaBimal V Goradia"	0.01	0.00	0.01	0.00	-	-	-
46	Bharti A Goradia	0.00	0.00	0.00	0.00	-	-	-
47	Diti Ashwin Goradia	0.00	0.00	0.00	0.00	-	-	-
48	Nishi Ashwin Goradia	0.00	0.00	0.00	0.00	-	-	-
	Total Shares held by promoters	70.19	60.67	74.64	64.52	4.63	0.17	(3.85)

19. Borrowings Rs. in lakh

	Non C	Current	Current	
Particulars	As at March 31, 2023	As at March 31, 2022	As at March 31, 2023	As at March 31, 2022
Secured at Amortised Costs				
Term Loans				
YES Bank - Rupee Term Loan	3,284.52	4,173.78	1,758.50	1,244.38
Vehicle Loans from Banks - Hire Purchase	82.52	2.14	27.51	109.87
Unsecured Loans				
Fixed Deposits from Public and Shareholders				
(includes interest due of Rs. 167.76 lakh, March 31, 2021 Rs.128.09 lakh)	1,464.07	1,558.33	1,046.86	1,093.18
Deposits from Dealers	92.14	149.49	-	-
•	4,923.25	5,883.74	2,832.87	2,447.43
Current portion of Financial Liabilities are disclosed under the head	_	_	2.832.87	2,447.43
Other Financial Liabilities (Note 24)			_,;;2:2:0;	,
Less: Unamortised upfront fees and other borrowing cost	23.85	13.85	-	-
Total	4,899.40	5,869.89	-	-

(a) The details of Term Loans from Banks and Financial Institutions are as under:

Rs. in lakh

Particulars	Outstanding as on March 31, 2023	Outstanding as on March 31, 2022	Sanction Amount	Initial Commencement of instalments
YES Bank - Guaranteed Emergency Credit Line(GECL)-1	1,314.29	1,792.11	1,820.00	February, 2022
YES Bank - Guaranteed Emergency Credit Line(GECL)-2	890.15	-	900.00	April, 2023
YES Bank- Term Loan II	2,871.08	3,626.04	5,000.00	June, 2020
Axis Bank Limited - Vehicle Loan	-	107.21	600.00	January, 2018
HDFC Bank Limited - Vehicle Loan	112.03	4.02	127.38	December, 2019 & April, 2022
State Bank of India - Vehicle Loan	-	0.79	17.00	October, 2017

[&]quot;The interest rate for the above borrowings ranges from 7.25% p.a. to 11.90% p.a. depending on the terms of loan sanction. Terms and Conditions attached to the borrowings:"

- (a) Term Loans from State Bank of India were taken over by YES Bank Limited Limit Rs. 3100 lacs and are fully secured by;
 - (1) Exclusive Charge on the Property, Plant and Equipment (present & future) of the Company both moveable and immoveable.
 - (2) Equitable Mortgage of Factory Land situated at various locations and Equitable Mortgage of commercial space belonging to the Company, situated at Secunderabad, Telangana.
 - (3) Pledge of shares held by Promoters in NCL Holdings (A&S) Limited.
 - (4) Personal Guarantees of Promoters 1. Ms. Pooja . K, 2. Mr. Bimal V Goradia, 3. Mr. Gautam K, 4. Aditya Krishna Varma P and 5. Mr. Bh. Subba Raju
 - (5) Corporate Guarantee of NCL Holdings (A&S) Limited.
 - (6) Second paripassu by way of Hypothecation of current assets.
- (b) State Bank of India (Guaranteed Emergency Credit Line-2) were taken over by YES Bank Limited Both GECL Loans amounting to Rs. 2500 lacs and shall rank on second charge basis with the existing credit facilities. The loan carries an interest of 9.25% and repayable in 48 monthly instalments after a moratorium of 12 months
- (c) Vehicle Loans from Axis Bank Limited, HDFC Bank Limited and State Bank of India are availed for the purpose of acquisition of vehicles and are secured by primary charges created out of such loan facilities.
- (d) Fixed Deposits are unsecured, bearing an interest rate ranges from 8% to 9.50% p.a. depending upon tenure of the deposit.
- (e) Deposits from Dealers are unsecured, bearing an interest rate ranges from 8% p.a. to 10% p.a.
- (f) Working Capital facilities from State Bank of India are taken over by YES Bank Limited and secured by;
 - (1) Primary Security: Exclusive Charge (Hypothecation) of all chargeable Current Assets (present & future) of the Company, including stocks of Raw Materials, Work-in-Progress, Stores and Spares, Packing Materials, Finished Goods and Receivables.
 - (2) Collateral security: Assets referred in (a)(1) to (a)(5) of above

20. Provisions Rs. in lakh

		urrent	Current	
Particulars	As at March 31, 2023	As at March 31, 2022	As at March 31, 2023	As at March 31, 2022
Provision for Gratuity	754.56	678.26	103.81	96.77
Provision for Compensated Absences	66.89	147.98	8.19	23.02
Total	821.45	826.24	112.00	119.79

21. Deferred Tax Liabilities (Net)

Particulars	As at March 31, 2023	As at March 31, 2022
Deferred Tax Liabilities Relating to Accumulated Depreciation for Tax Purpose	1,739.07	1,510.70
	1,739.07	1,510.70
Deferred Tax Assets Relating to Unused Tax Losses / Depreciation Expenses Allowable on Payment Basis	281.62	253.00
	281.62	253.00
Total	1,457.45	1,257.70

22. Current Borrowings Rs. in lakh

Particulars	As at March 31, 2023	As at March 31, 2022
Indian Rupee loans from Banks - Secured		
Working Capital Facilities from YES Bank Limited [Note 19 (i)]	4,563.00	4,519.80
Total	4,563.00	4,519.80

23. Trade Payables Rs. in lakh

Particulars	As at March 31, 2023	As at March 31, 2022
Outstanding dues to Micro Enterprises and Small Enterprises	416.79	748.73
Outstanding dues to Creditors other than Micro Enterprises and Small Enterprises	3,437.14	3,647.15
Total	3,853.93	4,395.88

23.1 Trade Payables Ageing

As at March 31, 2023

Rs. in lakh

Part	ticulars	Less than 1 Year	1-2 Years	2-3 Years	More than 3 Years	Total
Amo	ounts which have fallen due:					
a)	Outstanding dues to Micro Enterprises and Small Enterprises	416.79	-	-	-	416.79
b)	Outstanding dues to Creditors other than Micro Enterprises and Small Enterprises	3,331.14	106.00	-	-	3,437.14
	Total	3,747.93	106.00	•	•	3,853.93

Rs. in lakh As at March 31, 2022

Par	ticulars	Less than 1 Year	1-2 Years	2-3 Years	More than 3 Years	Total
Am	ounts which have fallen due:					
a)	Outstanding dues to Micro Enterprises and Small Enterprises	757.88	-	-	-	757.88
b)	Outstanding dues to Creditors other than Micro Enterprises and Small Enterprises	3,629.20	8.81	-	-	3,638.01
	Total	4,387.08	8.81	_	-	4,395.89

24. Current Maturities Rs. in lakh

Particulars	As at March 31, 2023	As at March 31, 2022
Valued at Amortised Cost		
Current maturities of non current borrowings from Bank - Secured (Note 19)	1,786.01	1,354.25
Current maturities of non current borrowings Others - Unsecured (Note 19)	1,046.86	1,093.18
Total	2,832.87	2,447.43

25. Other Financial Liabilities

Rs. in lakh

Particulars	As at March 31, 2023	As at March 31, 2022
Valued at Amortised Cost		
Inter Corporate Loan Received Unpaid Dividends * Other Payables - Expenses Dividend Payable	605.89 77.85 2,265.88 173.55	1,813.83 66.63 1,666.16 289.24
Total	3,123.17	3,835.86

^{*} Unpaid Dividends will be credited to Investors Education and Protection Fund as and when due.

26. Other Current Liabilities

Rs. in lakh

Particulars	As at March 31, 2023	As at March 31, 2022
Advances Received from Customers	750.83	1,118.68
Statutory Dues	201.63	137.30
Total	952.46	1,255.98

27. Revenue from Operations

Rs. in lakh

Par	ticulars	For the year ended March 31, 2023	For the year ended March 31, 2022
Α	SALE OF PRODUCTS Manufactured Goods Traded Goods	51,254.20 654.92	45,440.30 649.48
	Total (A)	51,909.12	46,089.78
В	Sale of Services Job Work Services	128.62	225.14
	Total (B)	128.62	225.14
С	Other Operating Revenue Sale of Containers and Scrap	359.48	175.50
	Total (C)	359.48	175.50
	Revenue from Operations (Gross) (A+B+C)	52,397.22	46,490.42
	Less: GST	7,362.01	5,742.13
	Total	45,035.21	40,748.29

28. Other Income

Rs. in lakh

Particulars	For the year er March 31, 20	
Interest Income Other Income Dividend Income	183.83 102.52 40.93	2 19.43
Total	327.28	B 74.46

29. Cost of Materials Consumed

Particulars	For the year ended March 31, 2023	For the year ended March 31, 2022
Opening Stock at the beginning of the year Add: Purchases	4,009.02 25,152.64 29,161.66	2,714.64 26,220.75 28,935.39
Less: Closing Stock at the end of the year	3,591.46	4,009.02
Total	25,570.20	24,926.37

30. Changes in Inventories of Finished Goods, Work in - Progress

Rs. in lakh

Particulars	As at March 31, 2023	As at March 31, 2022
Opening Stock :		
Work-in-Progress Finished Goods	76.64 1,320.35	81.46 841.63
Closing Stock :		
Work-in-Progress	795.30	76.65
Finished Goods	1,051.26	1,320.35
Net (Increase) / Decrease	(449.57)	(473.91)

31. Other Manufacturing Expenses

Rs. in lakh

Particulars	As at March 31, 202	As at March 31, 2022
Consumption of Stores and Spares	911.81	626.49
Power and Fuel Charges	2,233.12	1,608.29
Insurance	31.55	31.32
Packing, Forwarding etc.	147.37	161.50
Installation Expenses / Mining	1,627.59	743.26
Repairs & Maintenance :		
(a) Plant & Equipment	311.28	216.45
(b) Buildings	3.96	14.85
(c) Others	1.92	5.10
Total	5,268.60	3,407.26

32. Employee Benefits Expenses

Rs. in lakh

Particulars	As at March 31, 202	As at March 31, 2022
Salaries, Wages, Bonus and Other Benefits	4,728.14	4,242.97
Managerial Remuneration	203.63	167.40
Contribution to Provident and Other Funds	338.21	326.42
Staff Welfare Expenses	144.61	111.53
Total	5,414.59	4,848.32

33. Finance Costs

Particulars	As at March 31, 202	As at March 31, 2022
Interest Expenses on:		
- Working Capital Loan	435.62	259.84
- Deposits	283.81	239.62
- Dealership Deposits	9.46	11.58
- Hire Purchase and Others	165.37	105.67
- Term Loans	608.17	398.04
Loan Processing Charges	41.98	19.75
Bank Charges	117.75	44.88
Total	1,662.16	1,079.3

34. Depreciation and Amortisation Expenses

Rs. in lakh

Particulars	For the year ended March 31, 2023	For the year ended March 31, 2022
Depreciation on Property, Plant and Equipment Amortisation of Intangiable Assets/Right-of-use assets	1,074.44 33.56	1,060.57 27.10
Total	1,108.00	1,087.67

35. Other Expenses

Rs. in lakh

Particulars	For the year ended March 31, 2023	For the year ended March 31, 2022
Rent	291.82	197.53
Licence, Fee & Taxes	114.96	64.98
Research & Development Expenses	30.30	26.53
Printing & Stationery	20.90	21.62
Consultancy & Professional Charges	159.59	160.72
Auditors' Remuneration :		
(a) Audit Fee	3.50	3.50
(b) Tax Audit Fee	1.50	1.50
(c) Out of Pocket Expenses	1.84	0.73
Remuneration to Cost Auditors	0.75	0.75
Remuneration to Internal Auditors	4.51	3.50
Derecognisation of Financial Assets (Bad Debts)	59.81	99.99
Provision for Credit Impaired Trade Receivables	-	(87.90)
CSR Expenses	22.62	42.63
Directors Sitting Fee	11.77	12.50
Directors Travelling & Conveyance	5.10	2.06
Travelling & Conveyance	342.15	264.50
Office Maintenance	131.05	90.79
Communication Expenses	49.56	38.99
Vehicle Maintenance	30.13	27.41
Security Services	126.39	101.97
Sales Promotion	867.68	732.37
Sales Commission	139.77	144.94
Freight Outward	2,107.61	3,402.05
Total	4,523.31	5,353.66

36. Exceptional Items

Rs. in lakh

Particulars	For the year ended March 31, 2023	For the year ended March 31, 2022
Profit on Sale of Assets	1.74	809.56
Sales Tax Incentive	-	12.68
Total	1.74	822.24

37. Tax Expense

Particulars	ne year ended rch 31, 2023	For the year ended March 31, 2022
Current Tax	303.69	-
Current Tax - MAT	-	118.50
MAT Credit Entitilement	-	(118.50)
Deferred Tax	174.50	279.56
Total	478.19	279.56

38. Other Comprehensive Income

Rs. in lakh

Particulars	For the year ended March 31, 2023	For the year ended March 31, 2022
Remeasurement Gain on Net Defined Benefit Liability Deferred Tax effect on Remeasurement Costs on Net Defined Benefit Liability	86.71 (25.25)	18.67 (4.85)
Total	61.46	13.82

39. Contingent Liabilities - Not probable and therefore not provided for

Rs. in lakh

Par	ticulars	For the year ended March 31, 2023	For the year ended March 31, 2022
Α.	Claims disputed by the Company Various demands raised, which in the opinion of the management are not tenable and are pending with various Forums / Authorities	58.82	202.44
B.	Outstanding Corporate Guarantees Given to IREDA with respect to term loan to Khandaleru Power Company Limited	500.00	500.00
C.	Outstanding Guarantees Given by Banks on behalf of Company	571.43	379.91

40. Disclosures required under Section 22 of MSMED Act 2006 under the Chapter on Delayed Payments to Micro and Small Enterprises"

Rs. in lakh

Particulars	For the year ended March 31, 2023	For the year ended March 31, 2022
Amount remaining unpaid to micro, small and medium enterprises at the end of the year		
Principal Amount Interest thereon	416.79	748.73 -
Total	416.79	748.73

41. Earnings Per Share (EPS)

Particulars		For the year ended March 31, 2023	For the year ended March 31, 2022
Total Operations for the year			
Profit / (Loss) after Tax Less: Adjustments for the purpose of diluted Earnings per Share		1,344.80	695.98
Net Profit / (Loss) for calculation of basic EPS	(A)	1,344.80	695.98
Net Profit as above		1,344.80	695.98
Less: Exceptional Items		1.74	822.24
Tax Impact on Exceptional Items			-
Net Profit / (Loss) for calculation of basic EPS after Exceptional Items	(B)	1,343.06	(126.26)
Net Profit / (Loss) as above	(C)	1,344.80	695.98
Weighted average number of Equity Shares for Basic EPS (Refer Note 18) Effect of dilution:	(D)	115.70	115.70
Weighted Average number of Equity shares for Diluted EPS	(E)	115.70	115.70
Basic EPS (Rs.)	(A)/(D)	11.62	6.02
Basic EPS excluding exceptional items (Rs.)	(B)/(D)	11.61	(1.09)
Diluted EPS on the basis of Total Operations (Rs.)	(C)/(E)	11.62	6.02

42. Employee Benefits Defined Benefit Plans

The Company has a defined benefit gratuity plan. Every employee who has completed five years or more of service gets a gratuity on departure at 15 days salary for each completed year of service subject to a maximum of Rs. 20.00 lakh. The plan for the same is unfunded. Rs. in lakh

	Gratuity	
Particulars	As at March 31, 2023	As at March 31, 2022
Net Employee Benefit Expense recognized in the employee cost in		
statement of Profit & Loss		
urrent Service Cost	95.47	84.87
terest Cost on benefit obligation	48.61	44.17
rpected Return on Plan Assets	-	-
ub Total	144.08	129.04
ecognised in Other Comprehensive Income		
et actuarial (gain) / loss recognized in the year		
i. Demographic Assumptions on obligation	-	-
ii. Financial Assumptions on obligation	(26.16)	(13.15)
iii. Experience Adjustments on obligation	46.56	(9.83)
iv. Financial Assumptions on Plan Assets	-	
ıb Total	20.40	(22.98)
et Benefit Expense	164.48	106.06
lance Sheet		
enefit Asset / Liability		
esent Value of Defined Benefit Obligation	858.37	775.01
ir Value of Plan Assets	<u> </u>	
ssets / (Liability) recognized in the Balance Sheet	(858.37)	(775.01)
nange in the Present Value of the Defined Benefit Obligation		
ening Defined Benefit Obligation	775.01	746.88
nefit transferred in	-	
nefit transferred out	-	
nefits paid	(81.12)	(77.93)
penses Recognised in Statement of Profit and Loss		
rrent Service Cost	95.47	84.87
erest Cost on Benefit Obligation	48.61	44.17
cognised in Other Comprehensive Income	20.40	(22.00)
tuarial (gain) / loss on obligation osing Defined Benefit Obligation	20.40 858.37	(22.98)
	636.37	775.0
nange in the Fair Value of Plan Assets Dening Fair Value of Plan Assets		
ontributions by employer	[]
nefits Paid	(81.12)	(77.93
penses Recognised in Statement of Profit and Loss	(01.12)	(77.75)
pected return		
cognised in Other Comprehensive Income	_	
tuarial (gain) / loss on plan assets	_	
osing fair value of plan assets	(81.12)	(77.93)
imber of employees	923	849
ssumptions		
scount Rate (%)	6.69%	6.44%
timated Rate of Return on Plan Assets	-	-
rition Rate (%)	11.00%	11.00%
pected rate of salary increase (%)	10.00%	10.00%
spected Average Remaining Service (no. of years)	7.06	6.90

43. Leases

Operating Lease: Company as lessee

The Company has entered into certain cancellable operating lease agreements mainly for office premises, land and infrastructure facilities, which are renewable on mutual agreement with the parties. There is an escalation clause in the lease arrangements during the lease period in line with the expected general inflation. The lease rentals charged during the year as per the agreements are as follows:

Rs. in lakh

Particulars	As at March 31, 2023	As at March 31, 2022
Future minimum lease payments under Cancellable Leases		
Not later than one year	304.90	175.11
Later than one year and not later than five years	685.91	333.14
Later than five years	-	26.94

- a. Operating Lease Payment recognised in Statement of Profit and Loss amounting to Rs. 291.83 lakh (Previous Year Rs. 197.53 lakh).
- General description of leasing arrangement
 - i. Lease Assets: Company's offices consisting of infrastructure facilities, special amenities and car parking lots.
 - ii. Future lease rentals are determined at the rates prescribed in the arrangement. These lease payments to be esclated as 5% to 10% on the previous year payments.
 - iii The Company entered into a Lease agreement with RICO at Neemrana for 99 years for two plots of Industrial Land SP-21 and SP-25. These lease agreements commensed from 18.11.2019 and 13.01.2020 respectively for 99 years. RICO has stipulated certain upfront payments. The company sought some clarifications from RIICO which were finally completed in FY. 2022-23. The company has made regular payments from time to time in the intervening period. Thus, the Asset were capitalized as a Right-to-use Assets during FY. 2022-23 as per IND AS.116. The Lease Agreements also stipulated annual lease rents of Rs. 849/- and Rs. 805/- for plots SP-21 and SP- 25. As these annual lease rents are too small and not material, they are being charged off to Profit and Loss Account.

44. Capital and other Commitments

Rs. in lakh

Particulars	As at March 31, 2023	As at March 31, 2022
Estimated amount of contracts not provided for	245.87	348.84

45. Corporate Social Responsibility

- a. Gross amount required to be spent by the Company during the year 2022-23 is Rs. 9.50 lakhs and for the year 2021-22 is Rs. 39.72 lakhs
- b. Amount spent during the year on:

Particulars		As at March 31, 2023	As at March 31, 2022
i.	Construction / Acquisition of any asset - Promoting of Education	-	3.03
ii.	On purposes other than (i) above - Promoting of Education	22.26	31.74
iii.	"Providing on job training for ITI Candidates"	-	4.99
	Total amount spent on CSR	22.26	39.76
	CSR relating to FY 2020-21 incurred / paid in FY 2022-23		
iv.	Incurred for various other activities	0.36	2.88
V.	Advance paid for various other activities	-	3.46
	Total	0.36	6.34
	Total amount spent on CSR	22.62	46.09

Rs. in lakh

Particulars		As at March 31, 2023	As at March 31, 2022
a)	Amount required to be spent by the Company during the year :	9.50	39.72
b	Amount of expenditure incurred :	22.62	46.09
c)	Shortfall at the end of the year :	-	-
d)	*Total of previous year Shortfall :	3.77	3.77
e)	Reasons for the Shortfall :	-	-
f)	Nature of CSR Activities :	-	-
i.	Construction / Acquisition of any asset - Promoting of Education	-	3.03
ii.	On purposes other than (i) above - Promoting of Education	22.26	31.74
iii.	"Providing on job training for ITI Candidates"	-	4.99
iv.	Incurred for various other activities	0.36	2.88
V.	Advance paid for various other activities	-	3.46
Tota	al amount spent on CSR	22.62	46.09
g)	Details of Related Party Transactions, eg., Contribution to a Trust controlled by the Company in relation to CSR expenditure as per relevant Accounting Standard:	-	-
h)	Where a provision is made with respect to a liability incurred by entering into a contractual obligation, the movements in the provision during the year should be shown separately:	-	-

^{*}The unspent amount of Rs. 3.77 lakhs was transferred to Swacch Bharat Khosh Fund on 13.04.2023.

46. Segment reporting

Based on "the management approach" as defined in Ind AS 108, the Chief Decision Maker evaluates the Company's performance and allocates resources based on an analysis of various performance indicators by business segments.

Accordingly, information has been presented for each business segment. The accounting principles used in the preparation of the Financial Statements are consistently applied to record revenue and expenditure in individual business segments and are as set out in the significant accounting policies.

Business segments of the Company and products / services in each segment are:

- 1. Windoors (Colour Coated GI Profiles (CCGI), uPVC and Aluminium Doors & Windows, ABS Doors)
- 2. Coatings (Wall Putties, Paints and Textures)
- 3. Walls (Aerated Fly Ash Blocks)

Segment Revenue and Expense;

- A) Revenue and expenses directly attributable to segments are reported under each reportable segment. All other expenses which are not attributable or allocable to segments have been disclosed as unallocable expenses.
- B) Assets and Liabilities that are directly attributable or allocable to segments are disclosed under each reportable segment. All other assets and liabilities are disclosed as unallocable.
- C) Assets and Liabilities relating to Corporate Office / Corporate Investment portfolios are disclosed as unallocable."

For the period ended March 31, 2023

Particulars	Coatings	Walls	Windoors	Unallocable	Total
Segment Revenue from External Customers					
Within India	10,155.30	12,501.03	22,378.88	-	45,035.21
Outside India					-
Inter Segment Revenue					-
Total Segment Revenue	10,155.30	12,501.03	22,378.88	-	45,035.21
Segment Result					
Within India	1,342.15	204.28	2,000.75	(63.77)	3,483.41
Outside India					-
Total Segment Result	1,342.15	204.28	2,000.75	(63.77)	3,483.41
Finance Costs	-	-	-	1,662.16	1,662.16
Other un allocated Income / Expenses (net)					-
Profit before Tax from ordinary activities	1,342.15	204.28	2,000.75	(1,725.93)	1,821.25

For the period ended March 31, 2022

Rs. in lakh

Particulars	Coatings	Walls	Windoors	Unallocable	Total
Segment Revenue from External Customers					
Within India	9,681.62	12,119.83	18,946.84	-	40,748.29
Outside India					-
Inter Segment Revenue					-
Total Segment Revenue	9,681.62	12,119.83	18,946.84	-	40,748.29
Segment Result					
Within India	878.66	(460.31)	833.00	(18.67)	1,232.68
Outside India					-
Total Segment Result	878.66	(460.31)	833.00	(18.67)	1,232.68
Finance Costs	-	-	-	1,079.38	1,079.38
Other un allocated Income / Expenses (net)					-
Profit before Tax from ordinary activities	878.66	(460.31)	833.00	(1,098.05)	153.30

Segment Assets and Liabilities

As at March 31, 2023

Rs. in lakh

Particulars	Coatings	Walls	Windoors	Unallocable	Total
Assets	5,457.79	11,868.69	18,924.50	1,660.71	37,911.69
Liabilities	6,595.54	5,569.54	7,391.01	3,059.64	22,615.73

As at March 31, 2022

Rs. in lakh

Particulars	Coatings	Walls	Windoors	Unallocable	Total
Assets	7,370.85	11,932.98	17,321.78	2,139.76	38,765.37
Liabilities	3,832.20	6,387.36	10,410.37	3,898.64	24,528.57

47. Financial Risk Management Objectives and Policies

a. Capital Management

The objective of the Company's capital management structure is to ensure sufficient liquidity to support its business and provide adequate return to shareholders. Management monitors the long term cash flow requirements including externally imposed capital requirements of the business in order to assess the requirement for changes to the capital structure to meet the said objective. As part of this monitoring, the management considers the cost of capital and the risks associated with each class of capital and makes adjustments to the capital structure, where appropriate, in light of changes in economic conditions and the risk characteristics of the underlying assets. The funding requirement is met through a combination of equity, internal accruals, borrowings or undertake other restructuring activities as appropriate.

No changes were made in the objectives, policies or processes during the year ended March 31, 2023.

The Company's capital and net debt were made up as follows:

Rs. in lakh

Particulars	March 31, 2023	March 31, 2022
Net debt (Debt less Cash and Cash equivalent)	6,469.50	7,902.49
Total Equity	15,295.96	14,236.80

Financial Risk Management Framework

Company's principal financial liabilities comprise Borrowings, Trade Payables and Other Financial Liabilities. The main purpose of these Financial Liabilities is to finance the Company's operations and projects under implementation. The Company's principal Financial Assets include Trade Receivables, Loans, Cash and Bank Balances and Other Financial Assets.

Risk Exposures and Responses

The Company is exposed to Market Risk, Credit Risk and Liquidity Risk. The Board of Directors reviews policies for managing each of these risks, which are summarised below.

i Market Risk

Market Risk is the risk that the fair value of future cash flows of a financial instrument will fluctuate because of changes in market prices. Market prices comprise two types of risk i.e. Interest Rate Risk and Commodity Risk.

Interest Rate Risk

The Company obtains financing through borrowings. The Company`s policy is to obtain the most favourable interest rates available.

The Company's exposure to Interest Rate Risk relates primarily to interest bearing Financial Liabilities. Interest Rate Risk is managed by the Company on an on-going basis with the primary objective of limiting the extent to which interest expense could be affected by an adverse movement in interest rates.

Sensitivity Analysis

An increase / decrease of 100 basis points in interest rate at the end of the reporting period for the variable financial instruments would (decrease) / increase profit before taxation for the year by the amounts shown below. This analysis assumes all other variables remain constant.

Rs. in lakh

Post Los	Profit / (Loss)	before Taxation
Particulars	March 31, 2023	March 31, 2022
Financial Liabilities - Borrowings		
+ 1% (100 basis points)	1,642.27	1,103.49
-1% (100 basis points)	(1,642.27)	(1,103.49)

There is no hedging instruments to mitigate this risk

Commodity Risk

The Company has Commodity Price Risk, primarily related to manufacturing items and consumables. The Company monitors its purchases closely to optimise the price.

ii. Credit Risk

Credit risk is the risk that counter party will not meet its obligations under a financial instrument or customer contract, leading to a financial loss. The company is exposed to credit risk from its operating activities (primarily for trade and other receivables) and from its financing activities, including short term deposits with banks and financial institutions, and other financial assets.

Credit Risk Management

The Company assesses the Credit Risk for each class of Financial Assets based on the assumptions, inputs and factors specific to the class of Financial Assets.

The risk parameters are same for all Financial Assets for all periods presented. The Company considers the probability of default upon initial recognition of asset and whether there has been a significant increase in Credit Risk on an on-going basis throughout each reporting period. In general, it is presumed that Credit Risk has significantly increased since initial recognition if the payments are more than 30 days past due. A default on a Financial Asset is when the counterparty fails to make contractual payments when they fall due. This definition of default is determined by considering the business environment in which entity operates and other macro-economic factors.

Trade Receivables: The Company's exposure to Credit Risk is influenced mainly by the individual characteristics of each customer. The demographics of the customer, including the default risk of the industry and country in which the customer operates, also has an influence on credit risk assessment. Credit Risk is managed through credit approvals, establishing credit limits and continuously monitoring the creditworthiness of customers to which the Company grants credit terms in the normal course of business.

Bank Deposits: The Credit Risk is considered negligible, since the counterparties are reputable banks with high quality external credit ratings.

Other Financial Assets: The Company ensures concentration of credit does not significantly impair the Financial Assets since the customers to whom the exposure of credit is taken are well established and reputed industries engaged in their respective field of business. The creditworthiness of customers to which the Company grants credit in the normal course of the business is monitored regularly.

The maximum exposure for Credit Risk at the reporting date is the carrying value of Financial Assets as stated in the Balance Sheet. The Company does not hold any credit derivatives to offset its credit exposure.

iii. Liquidity Risk

Liquidity Risk arises from the Financial Liabilities of the Company and the Company's subsequent ability to meet its obligations to repay its Financial Liabilities as and when they fall due. The Company regularly monitors its risk to a shortage of funds.

The Company's objective is to maintain a balance between continuity of funding and flexibility through the use of working capital facilities and borrowings. The Company has reviewed the borrowings maturing within 12 months.

The following table details the remaining contractual maturities of the Company's Financial Liabilities at the end of the reporting period, which are based on the contractual undiscounted cash flows and the earliest date the Company is required to pay:

Rs. in lakh

Particulars	Weighted average interest rate (%)	Less than 1 Year	More than 1 year
March 31, 2023			
Borrowings - Variable Interest Rate	10.55%	4,563.00	-
Borrowings - Fixed Interest Rate	11.15%	2,832.87	4,899.40
Trade Payables & Other Financial Liabilities	-	3,853.93	-
Total		11,249.80	4,899.40
March 31, 2022			
Borrowings - Variable Interest Rate	10.55%	4,519.80	-
Borrowings - Fixed Interest Rate	11.15%	2,447.43	5,869.89
Trade Payables & Other Financial Liabilities	-	4,395.88	-
Total		11,363.11	5,869.89

Financial Instruments by Category

For amortised cost instruments, carrying value represents the best estimate of fair value.

Particulars	March 31, 2023	March 31, 2022
raiticulai S	Amortised Cost	Amortised Cost
Financial Assets		
Investments	1,600.70	2,025.70
Trade Receivables	8,442.34	8,232.75
Cash and Cash Equivalents	342.07	79.10
Bank Balances	920.70	335.73
Other Financial Assets	706.63	407.58
Total	12,012.44	11,080.86
Financial Liabilities		
Borrowings	9,462.40	10,389.69
Trade Payables	3,853.93	4,395.88
Other Financial Liabilities	2,832.87	2,447.43
Total	16,149.20	17,233.00

48. Related Party Transactions for the year ended March 31, 2023

a) Names of Related Parties and description of relationship.

S.No. Subsidiary Company

1 NCL ASL Services Private Limited (Formerly Span Tile Mfg. Co. Pvt. Ltd.)

S.No. Associate Company

1 NCL Veka Private Limited (Formerly NCL Veka Limited)

S.No. Joint Venture Firm

1 NCL Buildtek & NCL Industries JV

S.No. Key Management Personnel and Relatives

- 1 Bh. Subba Raju Managing Director
- 2 Kamlesh Suresh Gandhi Chairman & Independent Director (Chairman w.e.f. 30.07.2022)
- 3 Rajni Mishra Chairperson & Independent Director (Resigned w.e.f. 31.05.2022)
- 4 Kalidindi Madhu Vice Chairman & Director (Resigned w.e.f. 10.11.2022)
- 5 Kalidindi Ravi Director
- 6 Kalidindi Gautam Director (Appointed w.e.f. 10.11.2022)
- 7 Aditya Krishna Varma Penumatcha Director (Redesignated as Director from Wholetime Director w.e.f. 30.07.2022)
- 8 Ashven Datla Director
- 9 Satya Subram Kapula Wholetime Director
- 10 D. Niranjan Reddy Independent Director
- 11 Kallepalli Narasaraju Independent Director (Resigned w.e.f. 10.02.2022)
- 12 Venkata Jagannadha Raju Vatsavayi Wholetime Director (Appointed w.e.f. 01.08.2021)
- P. Madhavi Director (Appointed w.e.f. 10.02.2022)
- 14 Madhavi Bangalore Chief Financial Officer (Appointed w.e.f. 10.02.2022)
- 15 U. Divya Bharathi Company Secretary
- 16 Roopa Bhupatiraju Relative
- 17 Pooja Kalidindi Relative
- 18 Sonali Gandhi Relative
- 19 K. Rajani Relative
- 20 K. Susmitha Bindu Relative
- 21 K. Venkata Vishnu Raju- Independent Director (Appointed w.e.f. 30.07.2022)

S.No. Enterprises Controlled or significantly influenced by Key Management Personnel or their Close Family Members

- 1 NCL Industries Limited
- 2 Khandaleru Power Company Limited
- 3 NCL Homes Limited
- 4 NCL Green Habitats Private Limited
- 5 Kakatiya Industries Private Limited
- 6 NCL Holdings (A&S) Limited

Related Party Transactions

Particulars	Subsidiary	Subsidiary Companies	Associate Companies	Companies	Joint Venture Firm	ture Firm	Key Man Person Rela	Key Management Personnel and Relatives	Enterprises Controlled capprises Controlled significantly influenced by Key Management Personnel or their close family members	interprises Controlled or significantly influenced by Key Management Personnel or their close family members
	2022-23	2021-22	2022-23	2021-22	2022-23	2021-22	2022-23	2021-22	2022-23	2021-22
Purchases of Goods / Materials Sales of Goods / Materials	352.34	233.58	4,985.54 317.76	6,332.04	507.41 350.78	270.84 240.66	3.11	1.10	2,717.86 98.81	3,160.04
Expenses: Remuneration / Commission / Sitting Fee Rent / Other expenses Interest on Deposits Interest on Loans & Advances / ICDs taken	1 1 1 1	8.50 - 6.01	1 1 1 1	1 1 1 1	41.98	1 1 1 1	309.41 11.53 6.03	321.47 10.98 7.20	51.32	41.23
Income : Sharing of Expenses Interest on Loans & Advances / ICDs given	10.90	27.80	1 1	1 1	161.06	3.09	1 1	1 1	75.29	15.39
Other Receipts: Deposits Received Loans & Advances / ICDs received Receipt of Loans & Advances / ICDs given	1 1 1	137.20	1 1 1	1 1 1	1 1 1	1 1 1	3.00	10.00	130.00	1,800.00 410.00
Other Payments: Reimbursement of expenses / (Reimbursement of expenses received) Repayment of Deposits Repayment of Loans & Advances / ICDs received	1 1 1	137.20	1 1 1	1 1 1	1 1 1	1 1 1	1.10 21.00	5.36 37.25	1,200.00	1 1 00 0 1
Balances Oustanding : Payables :	1	•	i	•	1	•	1	1	00.00	0.00
Payables against Purchases / Sales Deposits Payables Loans & Advances / ICDs Payables	221.52	155.85	677.92	1,254.56	358.13	1 1 1	38.00	56.00	- 909:20	1,815.38
Receivables against Purchases / Sales	ı	ı	ı	ı	ı	546.48	1.69	3.76	185.58	277.63
Loans & Advances / ICUS Receivables Investments Made (including Investment Advances)	70.00	70.00	1,130.70	1,130 70	400.00	825.00	1 1	1 1	210.14	1 1

49. Analytical Ratios :

			Rai	tios		Reasons for
Particulars	Numerator	Denominator	As at March 31, 2023	As at March 31, 2022	Variance	>25% Variance
a) Current Ratio	Current Assets	Current Liabilities	1.21	1.13	7%	
b) Debt-Equity Ratio	Total Debt	Shareholders Equity	0.80	0.90	-11%	
c) Debt-Service Coverage Ratio	Earnings Available for Debt Service	Debt Service	0.91	0.81	12%	
d) Return on Equity Ratio	Net Profit after Taxes	Average Shareholders Equity	8.52%	4.89%	74%	Due to Increase in Profitability
e) Inventory Turnover Ratio	Sales	Inventory	4.54	5.28	-14%	
f) Trade Receivables Turnover Ratio	Net Credit Sales	Average Trade Receivables	5.55	5.03	10%	
g) Trade Payables Turnover Ratio	Purchases of Services and other Expenses	Average Trade Payables	6.44	6.40	1%	
h) Net Capital Turnover Ratio	Net Sales	Average Working Capital	9.58	9.70	-1%	
i) Net Profit Ratio	Net Profit	Net Sales	2.92%	1.71%	71%	Due to Increase in Profitability
j) Return on Capital Employed	Earnings before Interest and Taxes	Capital Employed	12.41%	4.55%	173%	Due to Increase in Profitability
k) Return on Investment	Income generated from Investments	Time Weighted Average Investments	17.66%	16.47%	7%	

50. Other Disclosures

- (i) The Company does not have any Benami property, where any proceeding has been initiated or pending against the Company for holding any Benami property.
- (ii) The Company does not have any charges or satisfaction of charges which is yet to be registered with ROC beyond the statutory period.
- (iii) The Company has not traded or invested in Crypto currency or Virtual Currency during the financial year.
- (iv) The Company has not received any fund from any person(s) or entity(is), including foreign entities (Funding Party) with the understanding (whether recorded in writing or otherwise) that the Company shall: (a) directly or indirectly lend or invest in other persons or entities identified in any manner whatsoever by or on behalf of the Funding Party (Ultimate Beneficiaries) or (b) provide any guarantee, security or the like on behalf of the Ultimate Beneficiaries.
- (v) Company has not advanced or loaned or invested funds to any other person(s) or entity(is), including foreign entities (Intermediaries) with the understanding that the Intermediary shall: (a) directly or indirectly lend or invest in other persons or entities identified in any manner whatsoever by or on behalf of the company (Ultimate Beneficiaries) or (b) provide any guarantee, security or the like to or on behalf of the Ultimate Beneficiaries
- (vi) The Company does not have any transaction which is not recorded in the books of accounts that has been surrendered or disclosed as income during the year in the tax assessments under the Income Tax Act, 1961 (such as, search or survey or any other relevant provisions of the Income Tax Act, 1961.
- (vii) The Company is not declared as willful defaulter by any bank or financial institution (as defined under the Companies Act, 2013) or consortium thereof or other lender in accordance with the guidelines on willful defaulters issued by the Reserve Bank of India.
- (viii) The Company has complied with the number of layers for its holding in downstream companies prescribed under clause (87) of section 2 of the Companies Act, 2013 read with the Companies (Restriction on number of Layers) Rules, 2017.
- (ix) The Company does not have any transaction which is not recorded in the books of accounts that have been surrendered or disclosed as income during the year in the tax assessments under the Income Tax Act, 1961
- (x) The Company has not revalued any of its Property, Plant and Equipment (including Right-of-Use Assets) during the year.
- (xi) The company is not having any transactions with companies struck off under section 248 of the Companies Act, 2013 or section 560 of the Companies Act, 1956.

51. Previous year figures have been regrouped / reclassified where ever necessary, to conform to those of the current year.

The accompanying Notes are an integral part of the Consolidated Financial Statements

As per our report attached For Anant Rao & Mallik Chartered Accountants Firm Regn. No.006266S

For and on behalf of the Board

NCL Buildtek Limited

(formerly NCL Alltek & Seccolor Ltd.)

V. Anant Rao Partner Membership No. 022644 **Bh. Subba Raju**Managing Director
DIN-08408400

K. Satya Subram Executive Director DIN: 07573350

Place: Hyderabad Date: June 09, 2023 **B. Madhavi** Chief Financial Officer U. Divya Bharathi
Company Secretary

To
The Members
NCL BUILDTEK LIMITED
(Formerly NCL ALLTEK & SECCOLOR LIMITED)
Hyderabad.

June 9, 2023

Report on the Consolidated Ind AS Financial Statements

Opinion:

We have audited the accompanying Consolidated Ind AS financial statements of M/s. NCL BUILDTEK LIMITED (Formerly NCL Alltek & Seccolor Limited) and its subsidiaries (the Holding Company and its subsidiaries together referred to as "the Group"), which comprises the Balance Sheet as at March 31, 2023, the Statement of Profit and Loss (including Other Comprehensive Income), Statement of Cash Flows and the Statement of Changes in Equity for the year then ended, and notes to the Consolidated Ind AS financial statements, including a summary of significant accounting policies and other explanatory information. (Hereinafter referred to as "the Consolidated Ind AS financial statements")

In our opinion and to the best of our information and according to the explanations given to us, the aforesaid Consolidated Ind AS financial statements give the information required by the Act in the manner so required and give a true and fair view in conformity with the accounting principles generally accepted in India

- a) in the case of Consolidated Balance Sheet, of the state of affairs of the Company as at 31st March, 2023;
- b) in the case of Consolidated Statement of Profit and Loss, of the Profit for the year then ended;
- c) in the case of Consolidated Cash Flow Statement, of the cash flows of the Company for the year;
- d) in the case of Consolidated Statement of Changes in Equity, of the changes in Equity, for the year ended on that date

Basis for Opinion:

We conducted our audit in accordance with the Standards on Auditing (SAs) specified under section 143(10) of the Companies Act, 2013. Our responsibilities under those Standards are further described in the Auditor's Responsibilities for the Audit of the Consolidated Ind AS financial statements section of our report. We are independent of the Company in accordance with the Code of Ethics issued by the Institute of Chartered Accountants of India together with the ethical requirements that are relevant to our audit of the Consolidated Ind AS financial statements under the provisions of the Companies Act, 2013 and the Rules thereunder, and we have fulfilled our other ethical responsibilities in accordance with these requirements and the Code of Ethics. We believe that the audit evidence we have obtained is sufficient and appropriate to provide a basis for our opinion.

Management's Responsibility for the Consolidated Ind AS Financial Statements:

The Holding Company's Board of Directors is responsible for the preparation of these consolidated Ind AS financial statements in terms of the requirements of the Companies Act 2013 (hereinafter referred to as "the Act") that give a true and fair view of the consolidated financial position, consolidated financial performance and consolidated cash flows of the Group in accordance with the accounting principles generally accepted in India, including Accounting Standards specified under Section 133 of the

Act, read with Rule 7 of the Companies (Accounts) Rules, 2014. The respective Board of Directors of companies included in the Group are responsible for maintenance of adequate accounting records in accordance with the provisions of the Act for safeguarding the assets of the Group and for preventing and detecting frauds and other irregularities; selection and application of appropriate accounting policies; making judgements and estimates that are reasonable and prudent; and design, implementation and maintenance of internal financial controls, that were operating effectively for ensuring the accuracy and completeness of accounting records, relevant to the preparation and presentation of the consolidated Ind AS financial statements that give a true and fair view and are free from material misstatement, whether due to fraud or error, which have been used for the purpose of preparation of the consolidated Ind AS financial statements by the Directors of the Holding Company, as aforesaid.

Auditor's Responsibility for the Consolidated Ind AS Financial Statements :

Our responsibility is to express an opinion on these consolidated Ind AS financial statements based on our audit. We have taken into account the provisions of the Act, the accounting and auditing standards and matters, which are required to be included in the audit report under the provisions of the Act, and the Rules made there under.

We conducted our audit in accordance with the Standards on Auditing specified under Section 143(10) of the Act. Those Standards require that we comply with ethical requirements and plan and perform the audit to obtain reasonable assurance about whether the consolidated Ind AS financial statements are free from material misstatement.

An audit involves performing procedures to obtain audit evidence about the amounts and the disclosures in the Consolidated Ind AS financial statements. The procedures selected depend on the auditor's judgment, including the assessment of the risks of material misstatement of the Consolidated Financial Statements, whether due to fraud or error.

In making those risk assessments, the auditor considers internal financial control relevant to the Holding Company's preparation of the consolidated Ind AS financial statements that give a true and fair view in order to design audit procedures that are appropriate in the circumstances. An audit also includes evaluating the appropriateness of the accounting policies used and the reasonableness of the accounting estimates made by the Holding Company's Board of Directors, as well as evaluating the overall presentation of the consolidated Ind AS financial statements.

Report on Other Legal and Regulatory Requirements:

- 1. As required by Section 143 (3) of the Act, based on our audit we report, to the extent applicable, that:
 - a) We have sought and obtained all the information and explanations, which to the best of our knowledge and belief were necessary for the purposes of our audit of aforesaid Consolidated Ind AS Financial Statements.
 - b) In our opinion, proper books of account as required by law relating to preparation of the aforesaid consolidated Ind AS financial statements have been kept so far as it appears from our examination of those books and the reports of the other auditors.
 - c) The Consolidated Balance Sheet, the Consolidated Statement of Profit and Loss (including other comprehensive income), The Consolidated Cash Flow Statement and Consolidated Statement of Changes in Equity dealt with by this Report are in agreement with the

books of account maintained for the purpose of preparation of the Consolidated Ind AS Financial Statements.

- d) In our opinion, the aforesaid Consolidated Ind AS Financial Statements comply with the Accounting Standards specified under Section 133 of the Act, read with Rule 7 of the Companies (Accounts) Rules, 2014.
- e) On the basis of the relevant assertion contained in the audit reports on standalone Ind AS financial statements of each subsidiary company, none of the Directors of any such company are disqualified as on 31st March, 2023 from being appointed as a director of that company in terms of Section 164 (2) of the Act.
- f) With respect to the adequacy of the internal financial controls over financial reporting of the Holding Company and subsidiary companies and the operating effectiveness of such controls, refer to our separate Report in "Annexure A".
- g) With respect to the other matters to be included in the Auditor's Report in accordance with Rule 11 of the Companies (Audit and Auditors) Rules, 2014, in our opinion and to the best of our information and according to the explanations given to us:
 - The Consolidated Financial Statements disclose the impact of pending litigations on the consolidated financial position of the Holding Company and its subsidiaries Refer Note 39 to the Consolidated Ind AS Financial Statements;
 - The Holding Company and its subsidiary companies have no long term contracts including derivative contracts, accordingly they have not made any provision relating to material foreseeable losses in the Consolidated Financial Statements;
 - iii. There has been no delay in transferring amounts, required to be transferred, to the Investor Education and Protection Fund by the Holding Company and its subsidiary companies;
 - iv. Based on our audit procedures which we considered reasonable and appropriate in the circumstances, nothing has come to our notice that has caused us to believe that the various matters mentioned in `Disclosures of other Statutory Information' annexed to the Notes to accounts, contain any material mis-statement;
 - v. The company has not declared or paid any dividend during the year in contravention of the provisions of section 123 of the Companies Act, 2013.
 - Proviso to Rule 3(1) of the Companies (Accounts) Rules, 2014 for maintaining books of account using accounting software which has a feature of recording audit trail (edit log) facility is applicable to the Company with effect from April 1, 2023, and accordingly, reporting under Rule 11(g) of Companies (Audit and Auditors) Rules, 2014 is not applicable for the financial year ended March 31, 2023.

For ANANT RAO & MALLIK

Chartered Accountants Firm Regn. No. 006266S

Partner Membership No. 022644 UDIN: 22022644AKGXSY8309

V. ANANT RAO

Annexure - A to the Independent Auditors' Report

The Annexure referred to in Paragraph 1 (f) under the heading of "Report on Other Legal and Regulatory Requirements" of our report of even date to the members of NCL Buildtek Limited (Formerly NCL ALLTEK & SECCOLOR LIMITED) for the year ended 31st March, 2023:

Report on the Internal Financial Controls Over Financial Reporting under Clause (i) of Sub-section 3 of Section 143 of the Companies Act, 2013 ("the Act")

In conjunction with our audit of the consolidated Ind AS financial statements of M/s. NCL BUILDTEK LIMITED (Formerly NCL ALLTEK & SECCOLOR LIMITED) ("the Holding Company") as of and for the year ended March 31, 2023, we have audited the internal financial controls over financial reporting of the Holding Company and its subsidiary companies as on that date.

Management's Responsibility for Internal Financial Controls:

The respective Board of Directors of the Holding company and its subsidiary companies are responsible for establishing and maintaining internal financial controls based on the internal controls over financial reporting criteria established by the company considering the essential components of internal control stated in the Guidance Note on Audit of Internal Financial Controls Over Financial Reporting issued by the Institute of Chartered Accountants of India ('ICAI'). These responsibilities include the design, implementation and maintenance of adequate internal financial controls that were operating effectively for ensuring the orderly and efficient conduct of its business, including adherence to respective company's policies, the safeguarding of its assets, the prevention and detection of frauds and errors, the accuracy and completeness of the accounting records, and the timely preparation of reliable financial information, as required under the Companies Act, 2013.

Auditors' Responsibility for Internal Financial Controls:

Our responsibility is to express an opinion on the Company's internal financial controls over financial reporting based on our audit. We conducted our audit in accordance with the Guidance Note on Audit of Internal Financial Controls Over Financial Reporting (the "Guidance Note") and the Standards on Auditing, issued by ICAI and deemed to be prescribed under section 143(10) of the Companies Act, 2013, to the extent applicable to an audit of internal financial controls, both applicable to an audit of Internal Financial Controls and, both issued by the Institute of Chartered Accountants of India.

Those Standards and the Guidance Note require that we comply with ethical requirements and plan and perform the audit to obtain reasonable assurance about whether adequate internal financial controls over financial reporting was established and maintained and if such controls operated effectively in all material respects.

Our audit involves performing procedures to obtain audit evidence about the adequacy of the internal financial controls system over financial reporting and their operating effectiveness. Our audit of internal financial controls over financial reporting included obtaining an understanding of internal financial controls over financial reporting, assessing the risk that a material weakness exists, and testing and evaluating the design and operating effectiveness of internal control based on the assessed risk. The procedures selected depend on the auditor's judgement, including the assessment of the risks of material misstatement of the Consolidated Ind AS financial statements, whether due to fraud or error.

Place: Hyderabad

We believe that the audit evidence we have obtained and audit evidence obtained by other auditor in terms of their report referred to in the other matters paragraph below, is sufficient and appropriate to provide a basis for our audit opinion on the Company's internal financial controls system over financial reporting.

Meaning of Internal Financial Controls Over Financial Reporting

A company's internal financial control over financial reporting is a process designed to provide reasonable assurance regarding the reliability of financial reporting and the preparation of Consolidated Ind AS financial statements for external purposes in accordance with generally accepted accounting principles. A company's internal financial control over financial reporting includes those policies and procedures that:

- pertain to the maintenance of records that, in reasonable detail, accurately and fairly reflect the transactions and dispositions of the assets of the company;
- (2) provide reasonable assurance that transactions are recorded as necessary to permit preparation of Consolidated Ind AS financial statements in accordance with generally accepted accounting principles, and that receipts and expenditures of the company are being made only in accordance with authorisations of management and directors of the company; and
- (3) provide reasonable assurance regarding prevention or timely detection of unauthorized acquisition, use, or disposition of the company's assets that could have a material effect on the Consolidated Ind AS financial statements.

Inherent Limitations of Internal Financial Controls Over Financial Reporting:

Because of the inherent limitations of internal financial controls over financial reporting, including the possibility of collusion or improper management override of controls, material misstat ments due to error or fraud may occur and not be detected. Also, projections of any evaluation of the internal financial controls over financial reporting to future periods are subject to the risk that the internal financial control over financial reporting may become inadequate because of changes in conditions, or that the degree of compliance with the policies or procedures may deteriorate.

Opinion

In our opinion, the Holding Company and its subsidiary companies, have, in all material respects, an adequate internal financial controls system over financial reporting and such internal financial controls over financial reporting were operating effectively as at March 31, 2023, based on "the internal control over financial reporting criteria established by the Company considering the essential components of internal control stated in the Guidance Note on Audit of Internal Financial Controls Over Financial Reporting issued by the Institute of Chartered Accountants of India.

For ANANT RAO & MALLIK

Chartered Accountants Firm Regn. No. 006266S

V. ANANT RAO

Partner Membership No. 022644 UDIN: 22022644AKGXSY8309

Place: Hyderabad Date: June 09, 2023

Rs. in lakh

SI. No.	Particulars	Note No.	As at March 31, 2023	As at March 31, 2022
ı	ASSETS			
1	Non-Current Assets			
	(a) Property, Plant and Equipment	6	15,399.15	16,032.92
	(b) Capital Work-in-Progress	7	741.59	730.52
	(c) Intangible Assets	8	8.15	20.53
	(d) Right-of-use asset	8A	633.33	27.02
	(e) Financial Assets			
	(i) Investments	9	3,053.94	2,829.79
	(ii) Others Financial Assets	10	95.55	67.53
	(iii) Trade Receivables	12	884.04	1,145.42
	(f) Goodwill on Consolidation		49.54	49.54
	Total Non-Current Assets		20,865.29	20,903.27
2	Current Assets			
	(a) Inventories	11	5,887.73	5,779.24
	(b) Financial Assets			
	(i) Trade Receivables	12	8,443.29	8,233.70
	(ii) Cash and Cash Equivalents	13	342.89	82.18
	(iiii) Bank Balances	14	920.70	335.73
	(iv) Other Financial Assets	15	571.14	340.79
	(c) Current Tax Assets (Net)	16	118.77	9.11
	(d) Other Current Assets	17	2,231.36	3,948.15
	Total Current Assets		18,515.88	18,728.90
	Total Assets		39,381.17	39,632.17
II	EQUITY AND LIABILITIES A Equity (a) Equity Share Capital (b) Other Equity Total Equity	18	1,156.97 15,800.99 16,957.96	1,156.97 14,083.03 15,240.00
	B Liabilities		·	,
1	Non-Current Liabilities (a) Financial Liabilities (i) Borrowings	19	4,899.40	5,869.89
	(b) Provisions	20	826.23	829.34
	(c) Deferred Tax Liabilities (Net)	21	1,456.59	1,257.27
	Total Non-Current Liabilities		7,182.22	7,956.50
2	Current Liabilities (a) Financial Liabilities			
	(i) Borrowings	22	4,562.99	4,519.80
	(ii) Trade Payables	23		
	Dues to MSMEs		1,120.24	748.73
	Dues to Others		2,519.08	3,495.12
	(b) Current Maturities	24	2,832.86	2,447.43
	(c) Other Financial Liabilities	25	3,136.26	3,845.46
	(d) Provisions	20	112.07	119.85
	(e) Other Current Liabilities (Net)	26	957.49	1,259.28
	Total Current Liabilities		15,240.99	16,435.67
	Total Liabilities		22,423.21	24,392.17
	Total Equity and Liabilities		39,381.17	39,632.17

Summary of Significant Accounting Policies

The accompanying Notes are an integral part of the Consolidated Financial Statements

As per our report attached For Anant Rao & Mallik **Chartered Accountants** Firm Regn. No.006266S

For and on behalf of the Board **NCL Buildtek Limited** (formerly NCL Alltek & Seccolor Ltd.)

V. Anant Rao Partner

Membership No. 022644

Place: Hyderabad Date : June 09, 2023 Bh. Subba Raju Managing Director DIN-08408400

B. Madhavi Chief Financial Officer K. Satya Subram **Executive Director** DIN: 07573350

STATEMENT OF PROFIT AND LOSS FOR THE YEAR ENDED MARCH 31, 2023 ◆ CONSOLIDATED

Rs. in lakh

SI. No.	Particulars	Note No.	As at March 31, 2023	As at March 31, 2022
ı	REVENUE			
	(a) Revenue from Operations	27	45,035.20	40,748.29
	(b) Other Income	28	277.23	78.20
	Total Revenue (I)		45,312.43	40,826.49
ш	EXPENSES			
	(a) Cost of Materials Consumed	29	25,570.20	24,926.37
	(b) Purchases of Traded Goods		443.95	440.70
	(c) Changes in Inventories of Finished Goods, Work-in-Progress	30	(449.58)	(473.91)
	(d) Other Manufacturing Expenses	31	4,991.09	3,248.81
	(e) Employee Benefits Expenses	32	5,594.81	4,962.06
	(f) Finance Costs	33	1,662.17	1,073.43
	(g) Depreciation and Amortisation Expenses	34	1,108.48	1,088.12
	(h) Other Expenses	35	4,543.35	5,369.36
	Total Expenses (II)		43,464.47	40,634.94
Ш	Profit / (Loss) before Exceptional / Extraordinary Items (I-II)		1,847.96	191.55
IV	Exceptional / Extraordinary Items	36	1.74	929.42
V	Profit / (Loss) before Tax (III+IV)		1,849.70	1,120.97
VI	Tax Expense	37		
	(a) Current Tax		321.87	33.00
	(b) Current Tax - MAT		-	118.50
	(c) MAT Credit Entitilement		-	(118.50)
	(d) Deferred Tax		173.89	283.86
	Total Tax Expense (VI)		495.76	316.86
VII	Profit / (Loss) after Tax, before share of Profit of Associate (V-VI)		1,353.94	804.11
VIII	Share of Profit of Associate		614.13	420.86
ΙX	Share of Profit of Joint Venture		(38.87)	(59.19)
Х	Profit after Tax (VII + VIII + IX)		1,929.20	1,165.78
ΧI	Other Comprehensive Income			
	(a) Re-measurement (loss) / gain on Employee Defined Benefit Plans	38	87.41	16.87
	(b) Tax Expense	38	(25.44)	(4.35)
	Other Comprehensive Income (XI)		61.97	12.52
XII	Total Comprehensive Income for the year (X + XI)		1,991.17	1,178.30
XIII	Earnings Per Share (of Rs. 10 each) (Basic & Diluted)	41		
7	(a) Excluding Exceptional Items (in Rs.)		16.66	2.06
	(b) Including Exceptional Items (in Rs.)		16.67	10.08

Summary of Significant Accounting Policies 1-5 The accompanying Notes are an integral part of the Consolidated Financial Statements

As per our report attached For Anant Rao & Mallik **Chartered Accountants** Firm Regn. No.006266S

For and on behalf of the Board **NCL Buildtek Limited** (formerly NCL Alltek & Seccolor Ltd.)

V. Anant Rao Partner Membership No. 022644

> B. Madhavi Chief Financial Officer

Bh. Subba Raju

DIN-08408400

Managing Director

K. Satya Subram **Executive Director** DIN: 07573350

Place: Hyderabad Date : June 09, 2023

A. Equity Share Capital Rs. in lakh

Particulars	Amount
Balance as at March 31, 2021 Changes in Equity Share Capital during the year	1,156.97
Balance as at March 31, 2022 Changes in Equity Share Capital during the year	1,156.97
Balance as at March 31, 2023	1,156.97

B. Other Equity Rs. in lakh

		Reserves a	nd Surplus		
Particulars	Securities Premium	General Reserve	Retained Earnings	Items of Other Comprehensive Income	Total
Balance as at March 31, 2021	345.17	11,808.94	997.94	41.92	13,193.97
Profit / (Loss) for the year	-	-	1,165.78	-	1,165.78
Other Comprehensive Income for the year, net of Income Tax Dividend to Equity Shareholders	-	-	-	12.52	12.52
- Dividend on Equity Shares	-	-	(289.24)	-	(289.24)
Balance as at March 31, 2022	345.17	11,808.94	1,874.48	54.44	14,083.03
Profit / (Loss) for the year	-	-	1,929.20	-	1,929.20
Other Comprehensive Income for the period / year, net of Income Tax	-	-	-	61.97	61.97
Adjustment of Income of Associate of Prior Period	-	-	-	-	-
Adjustment of Income of Joint Venture of Prior Period	-	-	73.89	-	73.89
Transfer to General Reserve	-	75.96	(75.96)	-	-
Dividend to Equity Shareholders					
- Dividend on Equity Shares	-	-	(173.55)	-	(173.55)
Interim Dividend to Equity Shareholders					
- Interim Dividend on Equity Shares	-	-	(173.55)	-	(173.55)
Balance as at March 31, 2023	345.17	11,884.90	3,454.51	116.41	15,800.99

The accompanying Notes are an integral part of the Financial Statements

As per our report attached For Anant Rao & Mallik **Chartered Accountants** Firm Regn. No.006266S

For and on behalf of the Board **NCL Buildtek Limited** (formerly NCL Alltek & Seccolor Ltd.)

V. Anant Rao Partner Membership No. 022644 Bh. Subba Raju Managing Director DIN-08408400

K. Satya Subram **Executive Director** DIN: 07573350

Place: Hyderabad Date : June 09, 2023 B. Madhavi Chief Financial Officer

A. Cash Flow from Operating Activities Profile before Tax Adjustments for: Depreciation of Property, Plant and Equipment Amortisation of Intangible Assets Interest Income and Notional Income Finance Costs Increase Increase Increase Income Income Operating Profit before Working Capital changes Changes in Working Capital - Adjustments for Currease) / decrease in Operating Assets: Inventories Inventori		For the year ended March 31, 2023	Particulars
Profit before Tax 1,911.65 Adjustments for: Depreciation of Property, Plant and Equipment 1,077.490 Amortisation of Intargible Assets 133.57 Interest Income and Notional Income (183.90) Finance Cocts 1,662.16 Loss on Sale of Property, Plant and Equipment Derecognisation of Financial Assets 59.81 Adjustment for Exceptional Items (1.74) Operating Profit before Working Capital changes 4,556.45 Changes in Working Capital - Adjustments for (increase) / decrease in Operating Assets: Inventories (108.48) Trade Recelvables (8.02.2) Thorn-Current Financial Assets (22.24.7) Non-Current Financial Assets (22.24.7) Non-Current Financial Assets (28.02) Other Current Financial Assets (28.02) Other Current Financial Liabilities and Provisions (604.54) Other Financial Liabilities and Provisions (312.65) Cash (used in) / generated from Operating Activities - (A) (32.87.58) Net Cash (used in) / generated from Operating Activities - (A) (33.938.45) B. Cash Flow from Investing Activities Purchase of Property, Plant and Equipment, including Intangible Assets, Capital Work-in-Progress and Capital Advances (11.47.54) Proceeds from set of Property, Plant and Equipment (48.66) Interest Received on Fixed Deposits (11.47.54) Proceeds from Set of Property, Plant and Equipment (48.66) Interest Received on Fixed Deposits (11.47.54) Proceeds from Long Term Borrowings (11.48.66) Proceeds from Long Term Borrowings (11.49.60) Proceeds from Long Term Borro			A. Cash Flow from Operating Activities
Depreciation of Property, Plant and Equipment Amortisation of Intargible Assets Interest Income and Notional Income Finance Costs Loss on Sale of Property, Plant and Equipment Derecognisation of Financial Assets Adjustment for Exceptional Items Operating Profit before Working Capital changes Changes in Working Capital - Adjustments for (increase) / decrease in Operating Assets: Inventories Trade Receivables Current Financial Assets Other Current Financial Assets Other Current Financial Assets Other Current Financial Assets Other Current Financial Liabilities and Provisions Cash (used in) / generated from Operating Activities - (A) Net Cash (used in) / generated from Operating Activities - (A) Receivable of Property, Plant and Equipment including Intangible Assets, Capital Work-in-Progress and Capital Advances Proceeds from sale of Property, Plant and Equipment including Intangible Assets, Capital Work-in-Progress and Capital Advances Proceeds from sale of Property, Plant and Equipment including Intangible Assets, Capital Work-in-Progress and Capital Advances Proceeds from sale of Property, Plant and Equipment including Intangible Assets, Capital Work-in-Progress and Capital Advances Proceeds from Investing Activities - (B) C. Cash Flow from Investing Activities Interest Received on Fixed Deposits Inferest Received Deposits Inferest Received On Fixed Deposits Inferest Received Deposits Inferest Receive	1,133.49	1,911.65	· ·
Depreciation of Property, Plant and Equipment Amortisation of Intangible Assets Interest Income and Notional Income Finance Costs Loss on Sale of Property, Plant and Equipment Derecognisation of Financial Assets Adjustment for Exceptional Items Operating Profit before Working Capital changes Changes in Working Capital - Adjustments for (Increase) / decrease in Operating Assets: Inventories Inventories Trade Recelvables Current Financial Assets Other Current Financial Liabilities Trade Payables Other Financial Liabilities and Provisions Cash (used in) / generated from Operating Activities - (A) Net Cash (used in) / generated from Operating Activities - (A) Recelvable (Increase) Cash (used in) / generated from Operating Activities - (A) Recelvable (Increase of Property, Plant and Equipment Including Intangible Assets, Capital Work-in-Progress and Capital Advances Proceeds from sale of Property, Plant and Equipment Including Intangible Assets, Capital Work-in-Progress and Capital Advances Proceeds from sale of Property, Plant and Equipment Including Intangible Assets, Capital Work-in-Progress and Capital Advances Proceeds from Investing Activities - (B) Repayment of Long Term Borrowings 1,1207.61 Repayment of Long Term Borrowings 1,1207.61 Repayment of Long Term Borrowings 1,207.61 Repayment of Long Te			Adjustments for:
Amortisation of Intangible Assets Interest Income and Notional Income Finance Cocts Loss on Sale of Property, Plant and Equipment Derecognisation of Financial Assets Adjustment for Exceptional Items (1.74) Operating Profit before Working Capital changes Changes in Working Capital - Adjustments for (increase) / decrease in Operating Assets: Inventories Inventories Inventories (108.48) Trade Receivables Current Financial Assets (2022.47) Non-Current Financial Assets (2022.47) Non-Current Financial Assets (2022.47) Non-Current Financial Assets (2020.0) Current Financial Assets (2020.0) Other Current Assets - Adjustments for increase / (decrease) in Operating Liabilities: Trade Payables Other Current Financial Liabilities and Provisions (312.65) Cash (used in) / generated from Operations Income Taxes paid (207.58) Net Cash (used in) / generated from Operating Activities - (A) Purchase of Property, Plant and Equipment, including Intangible Assets, Capital Work-in-Progress and Capital Advances Proceeds from sale of Property, Plant and Equipment Interest Received on Fixed Deposits Interest Received o	1,061.03	1.074.90	
Interest Income and Notional Income	27.11		· · · · · · · · · · · · · · · · · · ·
Finance Costs Loss on Sale of Property, Plant and Equipment Derecognisation of Financial Assets Adjustment for Exceptional Items (1.74) Operating Profit before Working Capital changes Changes in Working Capital - Adjustments for (Increase) / decrease in Operating Assets: Inventories Inventories Trade Receivables Current Financial Assets Other Current Financial Assets Other Current Financial Assets Other Current Assets - Adjustments for increase / (decrease) in Operating Liabilities: Trade Payables Other Current Financial Liabilities and Provisions - Adjustments for increase / (decrease) in Operating Liabilities: Trade Payables Other Current Financial Liabilities (709-25) Other Current Financial Liabilities and Provisions Cash (used in) / generated from Operations (287-58) Net Cash (used in) / generated from Operating Activities - (A) B. Cash Flow from Investing Activities Purchase of Property, Plant and Equipment, including Intangible Assets, Capital Work-in-Progress and Capital Advances Purchase of Property, Plant and Equipment (1.747-54) Investment in Joint Venture At 86 Interest Received on Fixed Deposits Investment in Joint Venture Net Cash used in Investing Activities - (B) C. Cash Flow from Financing Activities Proceeds from Long Term Borrowings Repayment of Long Term Borrowings Repayment of Long Term Borrowings Proceeds from Long Term Borrowings Proceeds from Long Term Borrowings Proceeds from Investing Activities - (B) C. Cash Flow from Financing Activities - (C) Net Cash (used in) / from Financing Activities - (C) Repayment of Long Term Borrowings Repayment of Lon	(55.39)		· ·
Loss on Sale of Property, Plant and Equipment Derecognisation of Financial Assets Adjustment for Exceptional Items Operating Profit before Working Capital changes Changes in Working Capital - Adjustments for (increase) / decrease in Operating Assets: Inventories Inventories Inventories (R02) Current Financial Assets Other Current Financial Assets Other Current Assets Other Current Financial Assets Other Current Assets Other Current Assets Other Current Assets Other Current Financial Liabilities - Adjustments for increase / (decrease) in Operating Liabilities: Trade Payables Other Financial Liabilities Other Financial Liabilities Other Financial Liabilities Other Current Financial Liabilities Other Current Financial Liabilities Other Current Financial Liabilities Income Taxes paid Income Taxes	, ,		
Derecognisation of Financial Assets Adjustment for Exceptional Items Operating Profit before Working Capital changes Changes in Working Capital - Adjustments for (increase) / decrease in Operating Assets: Inventories Inventories Inventories (8.02) Current Financial Assets (8.02) Current Financial Assets (222.47) Non-current Financial Assets (28.02) Other Current Assets - Adjustments for increase / (decrease) in Operating Liabilities: Trade Payables Other Funnical Liabilities Other Funnical Liabilities Other Funnical Liabilities and Provisions (312.65) Cash (used in) / generated from Operating Liabilities - (A) Not Cash (used in) / generated from Operating Activities - (A) B. Cash Flow from Investing Activities Purchase of Property, Plant and Equipment, including Intangible Assets, Capital Work-in-Progress and Capital Advances Proceeds from sale of Property, Plant and Equipment Investment in Joint Venture 4.86 Interest Received on Fixed Deposits Increase Increase of Property Plant and Equipment Net Cash used in Investing Activities - (B) C. Cash Flow from Financing Activities Proceeds from Long Term Borrowings Froceeds from (repayment of) Short Term Borrowings (net) Dividend and Dividend Distribution Tax paid Finance Costs Net Cash (used in) / from Financing Activities - (C) Net Cash and Cash Equivalents at the beginning of the year (Refer Note 14 & 15) Cash and Cash Equivalents at the end of the year (Refer Note 14 & 15) Components of Cash and Cash Equivalents: Cash on Hand Balances with Banks In Current Accounts 261.51	1,073.41	1,002.10	
Adjustment for Exceptional Items Operating Profit before Working Capital changes Changes in Working Capital - Adjustments for (increase) / decrease in Operating Assets: Inventories Inventories (108.48) Trade Receivables Trade Receivables Other Current Financial Assets Other Current Assets Other Current Assets Other Current Assets Other Current Assets Other Financial Liabilities - Adjustments for increase / (decrease) in Operating Liabilities: Trade Payables Other Financial Liabilities Other Current Financial Liabilities Other Current Financial Liabilities Other Current Financial Liabilities Other Current Financial Liabilities and Provisions (287.59) Other Current Financial Liabilities Other Current Financial Liabilities and Provisions (287.58) Cash (used in) / generated from Operations Income Taxes paid (287.58) Net Cash (used in) / generated from Operating Activities - (A) B. Cash Flow from Investing Activities Purchase of Property, Plant and Equipment, including Intangible Assets, Capital Work-in-Progress and Capital Advances Proceeds from sale of Property, Plant and Equipment Horst Received on Fixed Deposits Interest Received on Fixed Deposits Other Cash used in Investing Activities - (B) C. Cash Flow from Financing Activities Proceeds from Long Term Borrowings 1,207.61 Repayment of Long Term Borrowings 1,207.61 Repayment of Long Term Borrowings (347.09) Proceeds from Long Term Borrowings (1,782.65) Proceeds from Long Term Borrowings (1,782.65) Proceeds from Long Term Borrowings (347.09) Dividend and Dividend Distribution Tax paid Finance Costs (1,782.65) Proceeds from Long Term Borrowings (2,551.09) Net (decrease) / increase in Cash and Cash Equivalents - (A+B+C) (2,551.09) Net (decrease) / increase in Cash and Cash Equivalents - (A+B+C) (2,551.09) Net (decrease) / increase in Cash and Cash Equivalents - (A+B+C) (2,551.09) Net (decrease) / increase in Cash and Cash Equivalents - (A+B+C) (2,551.09)	(3.23)		
Operating Profit before Working Capital - Adjustments for (increase) / decrease in Operating Assets: Inventories (80.2) Current Financial Assets (222.47) Non-Current Financial Assets (28.02) Other Current Financial Assets (28.02) - Adjustments for increase / (decrease) in Operating Liabilities: Trade Payables (604.54) Other Financial Liabilities (709.25) Other Current Financial Liabilities (709.25) Other Current Financial Liabilities and Provisions (312.65) Cash (used in) / generated from Operations (287.58) Income Taxes paid (287.58) Net Cash (used in) / generated from Operating Activities - (A) (3.938.45) B. Cash Flow from Investing Activities Purchase of Property, Plant and Equipment, including Intangible Assets, Capital Work-in-Progress and Capital Advances Proceeds from sale of Property, Plant and Equipment (167.64) Interest Received on Fixed Deposits (17.64) Investment in Joint Venture (425.00) Net Cash used in Investing Activities - (B) (541.64) C. Cash Flow from Financing Activities Proceeds from Long Term Borrowings Repayment of Long Term Borrowings (1.782.65) Proceeds from Long Term Borrowings (1.782.65) Proceeds from (repayment of) Short Term Borr	100.24		· · · · · · · · · · · · · · · · · · ·
Changes in Working Capital - Adjustments for (increase) / decrease in Operating Assets: Inventories (8.02) Trade Receivables (222.47) Non-Current Financial Assets (222.47) Non-Current Financial Assets (222.47) Non-Current Financial Assets (28.02) Other Current Assets (28.02) Other Current Assets (28.02) Other Financial Liabilities (709.25) Other Current Financial Activities Purchase of Property, Plant and Equipment, including Intangible Assets, Capital Work-in-Progress and Capital Advances (1,147.54) Interest Received on Fixed Deposits Proceeds from Sale of Property, Plant and Equipment (1,86) Interest Received on Fixed Deposits (1,147.54) Interest Received on Fixed Deposits (1,66) Interest Received on Fixed Deposits (1,147.54) Interest Received on F	(929.43)		
- Adjustments for (increase) / decrease in Operating Assets: Inventories (8.0.2) Current Financial Assets (222.47) Non-Current Financial Assets (28.0.2) Other Current Assets (28.0.2) Other Current Assets (28.0.2) Other Current Assets (604.54) - Adjustments for increase / (decrease) in Operating Liabilities: Trade Payables (604.54) Other Financial Liabilities and Provisions (312.65) Cash (used in) / generated from Operations (287.58) Net Cash (used in) / generated from Operating Activities - (A) (39.38.45) B. Cash Flow from Investing Activities Purchase of Property, Plant and Equipment, including Intangible Assets, Capital Work-in-Progress and Capital Advances (11.47.54) Proceeds from sale of Property, Plant and Equipment (11.47.54) Investment in Joint Venture (425.00) Net Cash Low din Investing Activities - (B) (541.64) C. Cash Flow from Financing Activities - (B) (541.64) C. Cash Flow from Long Term Borrowings (1.782.65) Proceeds from Long Term Borrowings (1.782.65) Proceeds from Long Term Borrowings (1.782.65) Proceeds from / (repayment of) Short Term Borrowings (1.782.65) Proceeds from / (repayment of) Short Term Borrowings (1.782.65) Proceeds from / (repayment of) Short Term Borrowings (1.782.65) Proceeds from / (repayment of) Short Term Borrowings (1.782.65) Proceeds from / (repayment of) Short Term Borrowings (net) (34.7.09) Finance Costs (1.672.16) Net Cash (used in) / from Financing Activities - (C) (2.551.09) Net (decrease) / increase in Cash and Cash Equivalents - (A + B + C) (3.551.09) Net (decrease) / increase in Cash and Cash Equivalents - (A + B + C) (3.551.09) Net (decrease) / increase in Cash and Cash Equivalents - (A + B + C) (3.551.09) Net (decrease) / increase in Cash and Cash Equivalents - (A + B + C) (3.551.09) Net (decrease) / increase in Cash and Cash Equivalents - (A + B + C) (3.551.09) Net (decrease) / increase in Cash and Cash Equivalents - (A + B + C) (3.551.09)	2,407.23	4,556.45	Operating Profit before Working Capital changes
- Adjustments for (increase) / decrease in Operating Assets: Inventories (8.0.2) Current Financial Assets (222.47) Non-Current Financial Assets (28.0.2) Other Current Assets (28.0.2) Other Current Assets (28.0.2) Other Current Assets (5.0.2) - Adjustments for increase / (decrease) in Operating Liabilities: Trade Payables (604.54) Other Financial Liabilities and Provisions (312.65) Cash (used in) / generated from Operations (287.58) Net Cash (used in) / generated from Operating Activities - (A) (39.38.45) B. Cash Flow from Investing Activities Purchase of Property, Plant and Equipment, including Intangible Assets, Capital Work-in-Progress and Capital Advances (11.47.54) Proceeds from sale of Property, Plant and Equipment (11.47.54) Investment in Joint Venture (425.00) Net Cash used in Investing Activities - (B) (541.64) C. Cash Flow from Financing Activities - (B) (541.64) C. Cash Flow from Long Term Borrowings (1.782.65) Proceeds from / (repayment of) Short Term Borrowings (net) (347.09) Finance Costs (1.672.16) Net Cash (used in) / from Financing Activities - (C) (2.551.09) Net (decrease) / increase in Cash and Cash Equivalents - (A + B + C) (3.50.00) Net (decrease) / increase in Cash and Cash Equivalents - (A + B + C) (3.50.00) Net (decrease) / increase in Cash and Cash Equivalents - (A + B + C) (3.50.00) Net (decrease) / increase in Cash and Cash Equivalents - (A + B + C) (3.50.00) Net (decrease) / increase in Cash and Cash Equivalents - (A + B + C) (3.50.00) Net (decrease) / increase in Cash and Cash Equivalents - (A + B + C) (3.50.00) Net (decrease) / increase in Cash and Cash Equivalents - (A + B + C) (3.50.00) Net (decrease) / increase in Cash and Cash Equivalents - (A + B + C) (3.50.00) Net (decrease) / increase in Cash and Cash Equivalents - (A + B + C) (3.50.00) Net (decrease) / increase in Cash and Cash Equivalents - (A + B + C) (3.50.00)			Changes in Working Capital
Inventories Trade Receivables Current Financial Assets (222.47) Non-Current Financial Assets (228.02) Other Current Assets 1,663.01 - Adjustments for increase / (decrease) in Operating Liabilities: Trade Payables Other Financial Liabilities Other Current Financial Liabilities and Provisions Other Current Financial Liabilities and Provisions Other Current Financial Liabilities and Provisions (312.65) Cash (used in) / generated from Operating Activities - (A) 8. Cash Flow from Investing Activities Purchase of Property, Plant and Equipment, including Intangible Assets, Capital Work-in-Progress and Capital Advances Purchase of Property, Plant and Equipment Investment in Joint Venture 4.86 Interest Received on Fixed Deposits Investment in Joint Venture Net Cash used in Investing Activities - (B) C. Cash Flow from Financing Activities Proceeds from Long Term Borrowings Proceeds from Joint Venture 1,207.61 Repayment of Long Term Borrowings 1,207.61 Repayment of Long Term Borrowings 1,207.61 Repayment of Long Term Borrowings Proceeds from Inferm Borrowings Proceeds from Joint Firm Borrowings Proceeds from Joint Firm Borrowings Proceeds from Joint Firm Borrowings 1,207.61 Repayment of Long Term Borrowings 1,207.61 Repayment of Long Term Borrowings Proceeds from Joint Firm Borrowings 1,207.61 Repayment of Long Term Borrowing			
Trade Receivables Current Financial Assets (222.47) Non-Current Financial Assets (28.02) Other Current Assets 1,663.01 - Adjustments for increase / (decrease) in Operating Liabilities: Trade Payables Other Financial Liabilities and Provisions Other Current Financial Liabilities and Provisions Other Current Financial Liabilities and Provisions Cash (used in) / generated from Operations Income Taxes paid Net Cash (used in) / generated from Operating Activities - (A) B. Cash Flow from Investing Activities Purchase of Property, Plant and Equipment, including Intangible Assets, Capital Work-in-Progress and Capital Advances Proceeds from sale of Property, Plant and Equipment Interest Received on Fixed Deposits Income Tinancing Activities - (B) C. Cash Flow from Financing Activities Proceeds from Long Term Borrowings Proceeds from Long Term Borrowings Interest Received on Fixed Deposits Income Costs Interest Received on Fixed Deposits Income Costs Interest Received on Fixed Deposits Interest	(1,893.53)	(108.48)	• • • • • • • • • • • • • • • • • • • •
Current Financial Assets Non-Current Financial Assets (222.47) Non-Current Financial Assets (28.02) Other Current Assets - Adjustments for increase / (decrease) in Operating Liabilities: Trade Payables Other Financial Liabilities Other Financial Liabilities and Provisions Cash (used in) / generated from Operations Income Taxes paid Net Cash (used in) / generated from Operating Activities - (A) B. Cash Flow from Investing Activities Purchase of Property, Plant and Equipment, including Intangible Assets, Capital Work-in-Progress and Capital Advances Proceeds from sale of Property, Plant and Equipment Interest Received on Fixed Deposits Interest Received on Fixed De	(634.43)	1 ' '	
Non-Current Financial Assets Other Current Assets 1,663.01 - Adjustments for increase / (decrease) in Operating Liabilities: Trade Payables Other Financial Liabilities Other Financial Liabilities Other Current Financial Liabilities Other Current Financial Liabilities and Provisions (312.65) Cash (used in) / generated from Operations Income Taxes paid (287.58) Net Cash (used in) / generated from Operating Activities - (A) 3,938.45 B. Cash Flow from Investing Activities Purchase of Property, Plant and Equipment, including Intangible Assets, Capital Work-in-Progress and Capital Advances Proceeds from sale of Property, Plant and Equipment Interest Received on Fixed Deposits Investment in Joint Venture At 25.00 Net Cash used in Investing Activities - (B) C. Cash Flow from Financing Activities Proceeds from Ing Term Borrowings Repayment of Long Term Borrowings Proceeds from Ing Term Borrowings Inance Costs Other Cash (used in) / from Financing Activities - (C) Ret Cash (used in) / from Financing Activities - (C) At 2.00	37.96	1 ' '	
Other Current Assets - Adjustments for increase / (decrease) in Operating Liabilities: Trade Payables Other Financial Liabilities and Provisions Cash (used in) / generated from Operations Income Taxes paid		1 ' '	
- Adjustments for increase / (decrease) in Operating Liabilities: Trade Payables Other Financial Liabilities (709.25) Other Current Financial Liabilities and Provisions Cash (used in) / generated from Operations Income Taxes paid Net Cash (used in) / generated from Operating Activities - (A) B. Cash Flow from Investing Activities Purchase of Property, Plant and Equipment, including Intangible Assets, Capital Work-in-Progress and Capital Advances Purchase of Property, Plant and Equipment in Joint Venture Proceeds from sale of Property, Plant and Equipment Investment in Joint Venture Acts used in Investing Activities - (B) C. Cash Flow from Financing Activities - (B) C. Cash Flow from Financing Activities Proceeds from Long Term Borrowings Proceeds from Long Term Borrowings Proceeds from / (repayment of) Short Term Borrowings (1,782.65) Proceeds from / (repayment of) Short Term Borrowings (1,672.16) Net Cash (used in) / from Financing Activities - (C) Ret Cash and Cash Equivalents at the beginning of the year (Refer Note 14 & 15) Cash and Cash Equivalents at the end of the year (Refer Note 14 & 15) Components of Cash and Cash Equivalents: Cash on Hand Balances with Banks In Current Accounts (604.54) (207.92.55) (312.65) (207.61) (207.	(18.95)	·	
Trade Payables Other Financial Liabilities Other Current Financial Liabilities and Provisions Other Current Financial Liabilities and Provisions Other Current Financial Liabilities and Provisions Cash (used in) / generated from Operations Income Taxes paid Net Cash (used in) / generated from Operating Activities - (A) B. Cash Flow from Investing Activities Purchase of Property, Plant and Equipment, including Intangible Assets, Capital Work-in-Progress and Capital Advances Proceeds from sale of Property, Plant and Equipment Interest Received on Fixed Deposits Investment in Joint Venture Atsonation Net Cash used in Investing Activities - (B) C. Cash Flow from Financing Activities Proceeds from Long Term Borrowings Proceeds from Long Term Borrowings Proceeds from I (repayment of) Short Term Borrowings (net) Finance Costs Net Cash (used in) / from Financing Activities - (C) Net (decrease) / increase in Cash and Cash Equivalents - (A + B + C) Cash and Cash Equivalents at the beginning of the year (Refer Note 14 & 15) Cash and Cash Equivalents at the end of the year (Refer Note 14 & 15) Cash and Cash Equivalents at the end of the year (Refer Note 14 & 15) Cash on Hand Balances with Banks In Current Accounts 261.51	(1,483.70)	1,663.01	Other Current Assets
Other Financial Liabilities Other Current Financial Liabilities and Provisions Cash (used in) / generated from Operations Income Taxes paid Net Cash (used in) / generated from Operating Activities - (A) B. Cash Flow from Investing Activities Purchase of Property, Plant and Equipment, including Intangible Assets, Capital Work-in-Progress and Capital Advances Proceeds from sale of Property, Plant and Equipment Investment in Joint Venture Net Cash used in Investing Activities - (B) C. Cash Flow from Financing Activities Proceeds from Long Term Borrowings Proceeds from Long Term Borrowings Repayment of Long Term Borrowings Proceeds from / (repayment of) Short Term Borrowings (net) Dividend and Dividend Distribution Tax paid Finance Costs Net Cash (used in) / from Financing Activities - (C) Net (decrease) / increase in Cash and Cash Equivalents - (A+B+C) Cash and Cash Equivalents at the beginning of the year (Refer Note 14 & 15) Lach and Cash Equivalents at the end of the year (Refer Note 14 & 15) Components of Cash and Cash Equivalents: Cash on Hand Balances with Banks In Current Accounts (709.25) (205.51.09) (709.25) (205.51.09) (205.51.09)			- Adjustments for increase / (decrease) in Operating Liabilities:
Other Current Financial Liabilities and Provisions Cash (used in) / generated from Operations Income Taxes paid Net Cash (used in) / generated from Operating Activities - (A) 3,938.45 B. Cash Flow from Investing Activities Purchase of Property, Plant and Equipment, including Intangible Assets, Capital Work-in-Progress and Capital Advances Proceeds from sale of Property, Plant and Equipment Interest Received on Fixed Deposits Interest Received on Fixed Deposits Interest Received on Fixed Deposits Investment in Joint Venture Net Cash used in Investing Activities - (B) C. Cash Flow from Financing Activities Proceeds from Long Term Borrowings Proceeds from Long Term Borrowings Interest Repayment of Long Term Borrowings Interest Repayment Repayment of Long Term Borrowings Interest Received on Fixed Depayment Interest Repayment Interest Repaym	92.37	(604.54)	Trade Payables
Cash (used in) / generated from Operations Income Taxes paid Net Cash (used in) / generated from Operating Activities - (A) 3,938.45 B. Cash Flow from Investing Activities Purchase of Property, Plant and Equipment, including Intangible Assets, Capital Work-in-Progress and Capital Advances Proceeds from sale of Property, Plant and Equipment Interest Received on Fixed Deposits Interest Received on Fixed Deposits Investment in Joint Venture Net Cash used in Investing Activities - (B) C. Cash Flow from Financing Activities Proceeds from Long Term Borrowings Proceeds from Long Term Borrowings Proceeds from / (repayment of) Short Term Borrowings (1,782.65) Dividend and Dividend Distribution Tax paid Finance Costs Net Cash (used in) / from Financing Activities - (C) Net (decrease) / increase in Cash and Cash Equivalents - (A+B+C) Cash and Cash Equivalents at the beginning of the year (Refer Note 14 & 15) Components of Cash and Cash Equivalents: Cash on Hand Balances with Banks In Current Accounts 4,226.03 3,938.45 4,226.03 4,11,47.54) 4,18.00 4,19.00 4,	2,188.5	(709.25)	Other Financial Liabilities
Cash (used in) / generated from Operations Income Taxes paid Net Cash (used in) / generated from Operating Activities - (A) 3,938.45 B. Cash Flow from Investing Activities Purchase of Property, Plant and Equipment, including Intangible Assets, Capital Work-in-Progress and Capital Advances Proceeds from sale of Property, Plant and Equipment Interest Received on Fixed Deposits Interest Received on Fixed Deposits Investment in Joint Venture Net Cash used in Investing Activities - (B) C. Cash Flow from Financing Activities Proceeds from Long Term Borrowings Proceeds from / (repayment of) Short Term Borrowings (1,782.65) Proceeds from / (repayment of) Short Term Borrowings (16,72.16) Net Cash (used in) / from Financing Activities - (C) Net (decrease) / increase in Cash and Cash Equivalents - (A+B+C) Cash and Cash Equivalents at the beginning of the year (Refer Note 14 & 15) Components of Cash and Cash Equivalents: Cash on Hand Balances with Banks In Current Accounts 4,226.03 4,738.8 4,226.03 4,11,47.54) 4,17.91 4,17	290.97	1 ' '	Other Current Financial Liabilities and Provisions
Income Taxes paid Net Cash (used in) / generated from Operating Activities - (A) 8. Cash Flow from Investing Activities Purchase of Property, Plant and Equipment, including Intangible Assets, Capital Work-in-Progress and Capital Advances Proceeds from sale of Property, Plant and Equipment Interest Received on Fixed Deposits Interest Received on Fixed Deposits Investment in Joint Venture Net Cash used in Investing Activities - (B) C. Cash Flow from Financing Activities Proceeds from Long Term Borrowings Proceeds from Long Term Borrowings Proceeds from / (repayment of) Short Term Borrowings (net) Dividend and Dividend Distribution Tax paid Finance Costs Net Cash (used in) / from Financing Activities - (C) Net (decrease) / increase in Cash and Cash Equivalents - (A+B+C) Cash and Cash Equivalents at the beginning of the year (Refer Note 14 & 15) Components of Cash and Cash Equivalents: Cash on Hand Balances with Banks In Current Accounts 261.51	986.51		
Net Cash (used in) / generated from Operating Activities - (A) B. Cash Flow from Investing Activities Purchase of Property, Plant and Equipment, including Intangible Assets, Capital Work-in-Progress and Capital Advances Proceeds from sale of Property, Plant and Equipment Interest Received on Fixed Deposits Investment in Joint Venture Net Cash used in Investing Activities - (B) C. Cash Flow from Financing Activities Proceeds from Long Term Borrowings Repayment of Long Term Borrowings Proceeds from / (repayment of) Short Term Borrowings (net) Dividend and Dividend Distribution Tax paid Finance Costs Net Cash (used in) / from Financing Activities - (C) Net (decrease) / increase in Cash and Cash Equivalents - (A+B+C) Cash and Cash Equivalents at the beginning of the year (Refer Note 14 & 15) Components of Cash and Cash Equivalents: Cash on Hand Balances with Banks In Current Accounts 261.51	(114.13)	· .	· · · · · · · · · · · · · · · · · · ·
B. Cash Flow from Investing Activities Purchase of Property, Plant and Equipment, including Intangible Assets, Capital Work-in-Progress and Capital Advances Proceeds from sale of Property, Plant and Equipment Interest Received on Fixed Deposits Investment in Joint Venture Net Cash used in Investing Activities - (B) C. Cash Flow from Financing Activities Proceeds from Long Term Borrowings Repayment of Long Term Borrowings Proceeds from / (repayment of) Short Term Borrowings (net) Dividend and Dividend Distribution Tax paid Finance Costs Net Cash (used in) / from Financing Activities - (C) Net (decrease) / increase in Cash and Cash Equivalents - (A+B+C) Cash and Cash Equivalents at the beginning of the year (Refer Note 14 & 15) Components of Cash and Cash Equivalents: Cash on Hand Balances with Banks In Current Accounts	872.38		·
Purchase of Property, Plant and Equipment, including Intangible Assets, Capital Work-in-Progress and Capital Advances Proceeds from sale of Property, Plant and Equipment Interest Received on Fixed Deposits Interest Received on Fixed Deposits Interest Received in Investing Activities - (B) C. Cash Flow from Financing Activities Proceeds from Long Term Borrowings Repayment of Long Term Borrowings Proceeds from Interest Borrowings Proceeds from Interest Borrowings Proceeds from Interest Borrowings Proceeds from Interest Borrowings Interest B		,	
Work-in-Progress and Capital Advances Proceeds from sale of Property, Plant and Equipment 4.86 Interest Received on Fixed Deposits 176.04 Investment in Joint Venture 425.00 Net Cash used in Investing Activities - (B) C. Cash Flow from Financing Activities Proceeds from Long Term Borrowings 1,207.61 Repayment of Long Term Borrowings Proceeds from / (repayment of) Short Term Borrowings (net) 1,782.65) Proceeds from / (repayment of) Short Term Borrowings (net) 2,347.09) Finance Costs 1,672.16) Net Cash (used in) / from Financing Activities - (C) 2,551.09) Net (decrease) / increase in Cash and Cash Equivalents - (A+B+C) Cash and Cash Equivalents at the beginning of the year (Refer Note 14 & 15) Cash and Cash Equivalents at the end of the year (Refer Note 14 & 15) Components of Cash and Cash Equivalents: Cash on Hand 3.53 Balances with Banks In Current Accounts			
Proceeds from sale of Property, Plant and Equipment Interest Received on Fixed Deposits Interest Received on Fixed Deposits Investment in Joint Venture Net Cash used in Investing Activities - (B) C. Cash Flow from Financing Activities Proceeds from Long Term Borrowings Repayment of Long Term Borrowings Proceeds from / (repayment of) Short Term Borrowings (net) Dividend and Dividend Distribution Tax paid Finance Costs Net Cash (used in) / from Financing Activities - (C) Net (decrease) / increase in Cash and Cash Equivalents - (A + B + C) Cash and Cash Equivalents at the beginning of the year (Refer Note 14 & 15) Components of Cash and Cash Equivalents: Cash on Hand Balances with Banks In Current Accounts 4.86 In 1,604 Info.04 Info.04 Info.04 Info.04 Info.04 Info.04 Info.04 Info.05 Info.04 Info.05 Info.05 Info.06 Info.09			
Interest Received on Fixed Deposits Investment in Joint Venture Adsolved Investment in Joint Venture At 25.00 Net Cash used in Investing Activities - (B) C. Cash Flow from Financing Activities Proceeds from Long Term Borrowings Proceeds from Long Term Borrowings Activities Proceeds from / (repayment of) Short Term Borrowings (net) Adsolved Invited Investing Investment Investmen	(853.64)	(1,147.54)	
Investment in Joint Venture Net Cash used in Investing Activities - (B) C. Cash Flow from Financing Activities Proceeds from Long Term Borrowings Repayment of Long Term Borrowings Proceeds from / (repayment of) Short Term Borrowings (net) Dividend and Dividend Distribution Tax paid Finance Costs Net Cash (used in) / from Financing Activities - (C) Net Cash (used in) / from Financing Activities - (C) Net (decrease) / increase in Cash and Cash Equivalents - (A + B + C) Cash and Cash Equivalents at the beginning of the year (Refer Note 14 & 15) Components of Cash and Cash Equivalents: Cash on Hand Balances with Banks In Current Accounts 261.51	1,042.73	4.86	Proceeds from sale of Property, Plant and Equipment
Net Cash used in Investing Activities - (B) C. Cash Flow from Financing Activities Proceeds from Long Term Borrowings Proceeds from Long Term Borrowings Proceeds from / (repayment of) Short Term Borrowings (net) Proceeds from / (repayment of) Short Term Borrowings (net) Dividend and Dividend Distribution Tax paid Finance Costs (1,672.16) Net Cash (used in) / from Financing Activities - (C) (2,551.09) Net (decrease) / increase in Cash and Cash Equivalents - (A + B + C) Cash and Cash Equivalents at the beginning of the year (Refer Note 14 & 15) Cash and Cash Equivalents at the end of the year (Refer Note 14 & 15) Components of Cash and Cash Equivalents: Cash on Hand Balances with Banks In Current Accounts 261.51	68.71	176.04	Interest Received on Fixed Deposits
C. Cash Flow from Financing Activities Proceeds from Long Term Borrowings Repayment of Long Term Borrowings Proceeds from / (repayment of) Short Term Borrowings (net) Dividend and Dividend Distribution Tax paid Finance Costs Net Cash (used in) / from Financing Activities - (C) (2,551.09) Net (decrease) / increase in Cash and Cash Equivalents - (A+B+C) Cash and Cash Equivalents at the beginning of the year (Refer Note 14 & 15) Cash and Cash Equivalents at the end of the year (Refer Note 14 & 15) Components of Cash and Cash Equivalents: Cash on Hand Balances with Banks In Current Accounts 261.51	(825.00)	425.00	Investment in Joint Venture
Proceeds from Long Term Borrowings Repayment of Long Term Borrowings Proceeds from / (repayment of) Short Term Borrowings (net) Dividend and Dividend Distribution Tax paid Finance Costs (1,672.16) Net Cash (used in) / from Financing Activities - (C) (2,551.09) Net (decrease) / increase in Cash and Cash Equivalents - (A+B+C) Cash and Cash Equivalents at the beginning of the year (Refer Note 14 & 15) Cash and Cash Equivalents at the end of the year (Refer Note 14 & 15) Components of Cash and Cash Equivalents: Cash on Hand Balances with Banks In Current Accounts 1,207.61 (1,782.65) (1,782.65) (347.09) 43.20 (2,551.09) 845.69 1,263.60	(567.20)	(541.64)	Net Cash used in Investing Activities - (B)
Proceeds from Long Term Borrowings Repayment of Long Term Borrowings Proceeds from / (repayment of) Short Term Borrowings (net) Dividend and Dividend Distribution Tax paid Finance Costs (1,672.16) Net Cash (used in) / from Financing Activities - (C) (2,551.09) Net (decrease) / increase in Cash and Cash Equivalents - (A+B+C) Cash and Cash Equivalents at the beginning of the year (Refer Note 14 & 15) Cash and Cash Equivalents at the end of the year (Refer Note 14 & 15) Components of Cash and Cash Equivalents: Cash on Hand Balances with Banks In Current Accounts 1,207.61 (1,782.65) (1,782.65) (347.09) 43.20 (2,551.09) 845.69 1,263.60			C. Coch Flour from Financina Activities
Repayment of Long Term Borrowings Proceeds from / (repayment of) Short Term Borrowings (net) Dividend and Dividend Distribution Tax paid Finance Costs (1,672.16) Net Cash (used in) / from Financing Activities - (C) (2,551.09) Net (decrease) / increase in Cash and Cash Equivalents - (A + B + C) Cash and Cash Equivalents at the beginning of the year (Refer Note 14 & 15) Cash and Cash Equivalents at the end of the year (Refer Note 14 & 15) Components of Cash and Cash Equivalents: Cash on Hand Balances with Banks In Current Accounts (1,782.65) 43.20 (24,551.09) Ret (decrease) / increase in Cash and Cash Equivalents - (A + B + C) (2,551.09) 845.69 1,263.60	1 // 7 22	1 207 / 1	
Proceeds from / (repayment of) Short Term Borrowings (net) Dividend and Dividend Distribution Tax paid Finance Costs (1,672.16) Net Cash (used in) / from Financing Activities - (C) Net (decrease) / increase in Cash and Cash Equivalents - (A+B+C) Cash and Cash Equivalents at the beginning of the year (Refer Note 14 & 15) Cash and Cash Equivalents at the end of the year (Refer Note 14 & 15) Components of Cash and Cash Equivalents: Cash on Hand Balances with Banks In Current Accounts 43.20 (347.09) (1,672.16) (2,551.09) 845.69 417.91 3.53	1,667.32		· · · · · · · · · · · · · · · · · · ·
Dividend and Dividend Distribution Tax paid Finance Costs (1,672.16) Net Cash (used in) / from Financing Activities - (C) (2,551.09) Net (decrease) / increase in Cash and Cash Equivalents - (A+B+C) Cash and Cash Equivalents at the beginning of the year (Refer Note 14 & 15) Cash and Cash Equivalents at the end of the year (Refer Note 14 & 15) Components of Cash and Cash Equivalents: Cash on Hand Balances with Banks In Current Accounts (347.09) (1,672.16) (2,551.09) 845.69 417.91 3.53	(2,801.23)	1 ' '	1 3 3
Finance Costs Net Cash (used in) / from Financing Activities - (C) Net (decrease) / increase in Cash and Cash Equivalents - (A+B+C) Cash and Cash Equivalents at the beginning of the year (Refer Note 14 & 15) Cash and Cash Equivalents at the end of the year (Refer Note 14 & 15) Components of Cash and Cash Equivalents: Cash on Hand Balances with Banks In Current Accounts (1,672.16) (2,551.09) 845.69 417.91 3.53	2,020.48		
Net Cash (used in) / from Financing Activities - (C) (2,551.09) Net (decrease) / increase in Cash and Cash Equivalents - (A+B+C) Cash and Cash Equivalents at the beginning of the year (Refer Note 14 & 15) Cash and Cash Equivalents at the end of the year (Refer Note 14 & 15) Components of Cash and Cash Equivalents: Cash on Hand Balances with Banks In Current Accounts (2,551.09) 845.69 417.91 3.53	(289.24)	1 ' '	·
Net (decrease) / increase in Cash and Cash Equivalents - (A+B+C) Cash and Cash Equivalents at the beginning of the year (Refer Note 14 & 15) Cash and Cash Equivalents at the end of the year (Refer Note 14 & 15) Components of Cash and Cash Equivalents: Cash on Hand Balances with Banks In Current Accounts 845.69 417.91 1,263.60	(1,084.17)	(1,672.16)	Finance Costs
Cash and Cash Equivalents at the beginning of the year (Refer Note 14 & 15) Cash and Cash Equivalents at the end of the year (Refer Note 14 & 15) Components of Cash and Cash Equivalents: Cash on Hand Balances with Banks In Current Accounts 417.91 1,263.60 3.53	(486.84)	(2,551.09)	Net Cash (used in) / from Financing Activities - (C)
Cash and Cash Equivalents at the beginning of the year (Refer Note 14 & 15) Cash and Cash Equivalents at the end of the year (Refer Note 14 & 15) Components of Cash and Cash Equivalents: Cash on Hand Balances with Banks In Current Accounts 417.91 1,263.60 3.53	(181.66)	845.69	Net (decrease) / increase in Cash and Cash Equivalents - (A+B+C)
Cash and Cash Equivalents at the end of the year (Refer Note 14 & 15) Components of Cash and Cash Equivalents: Cash on Hand Balances with Banks In Current Accounts 1,263.60 3.53	599.57		• • • • • • • • • • • • • • • • • • •
Components of Cash and Cash Equivalents: Cash on Hand Balances with Banks In Current Accounts 3.53 261.51	417.91		
Cash on Hand 3.53 Balances with Banks In Current Accounts 261.51		,	
Balances with Banks In Current Accounts 261.51	/ 20	2 52	
In Current Accounts 261.51	6.29	3.53	
In Dividend Accounts	9.25		
	66.63	77.85	In Dividend Accounts
In Deposit Accounts 920.71	335.74	920.71	In Deposit Accounts
Total Cash and Cash Equivalents 1,263.60	417.91	1.263.60	Total Cash and Cash Equivalents

CASH FLOW STATEMENT FOR THE YEAR ENDED MARCH 31, 2023 ◆ CONSOLIDATED

Rs. in lakh

Particulars	For the year ended March 31, 2023	For the year ended March 31, 2022
Changes in liabilities arising from financing activities, including both changes arising from cash and non-cash changes		
Long Term Borrowings	7,732.27	8,317.32
Short Term Borrowings	4,563.00	4,519.80
Total	12,295.27	12,837.12
Total Movement	(541.85)	875.82
Non Cash Changes:		
(a) Dividend Paid	(347.09)	(289.24)
(b) Interest charged during the year	(1,662.16)	(1,073.41)
Changes in Financing Cash Flows	(2,551.10)	(486.83)

Partner

The above Cash Flow Statement has been prepared under the 'Indirect Method' as set out in the Ind AS-7 on Cash Flow Statements.

The accompanying Notes are an integral part of the Financial Statements

As per our report attached For Anant Rao & Mallik **Chartered Accountants**

Firm Regn. No.006266S V. Anant Rao

Membership No. 022644

Place: Hyderabad Date : June 09, 2023 For and on behalf of the Board **NCL Buildtek Limited**

(formerly NCL Alltek & Seccolor Ltd.)

Bh. Subba Raju Managing Director DIN-08408400

B. Madhavi Chief Financial Officer K. Satya Subram **Executive Director** DIN: 07573350

Notes and other explanatory information to Consolidated Ind AS Financial Statements for the year ended March 31, 2023

Significant Accounting Policies:

1. Corporate Information

NCL Buildtek Ltd (formerly NCL Alltek & Seccolor Limited (CIN U72200TG1986PLC006601) is an Unlisted Public Limited Company. The Company is engaged in manufacturing and selling Spray Plasters, Paints, Skim Coat, Steel Profiles, Doors, Windows (Steel, ABS, uPVC and Aluminium) and Fly Ash Bricks. The Company is organized into three divisions namely:

Windoors: The Company manufactures colour coated GI windows, and over a period started manufacturing ABS Doors in collaboration with KOS, South Korea, uPVC Doors & Windows in collaboration with Veka AG, Germany, and high-end Aluminium Windows in partnership with SCHUCO, Germany.

Coatings:

NCL Buildtek was the first Company in India to manufacture Putty (Acrylic) and textured paint. The company has developed several products during last 3 decades which includes putties, textures, emulsion paints, tile adhesives and masonry glue etc.

Walls:

The company has set up its first AAC Block unit near Kavuluru region, Ibrahimpatnam Mandal, Krishna District of Andhra Pradesh. To cater to the demand Company has set up one more unit in Nellore District of Andhra Pradesh. The total capacity of both the units put together is about 7,49,600 Cubic meter.

Services:

Providing services to buildings and building materials manufacturing units.

2. Basis of Preparation

This note provides the list of the Significant Accounting Policies adopted in the preparation of these Ind AS Financial Statements. These policies have been consistently applied to all the years presented, unless otherwise stated.

Compliance with Ind AS

The Financial Statements comply in all material aspects with Indian Accounting Standards (Ind AS) notified under Section 133 of the Companies Act, 2013 (the Act) read with Companies (Indian Accounting Standards) Rules, 2015, Companies (Accounts) Rules, 2014, and other relevant amendments and provisions of the Act.

Historical cost convention

The Financial Statements have been prepared on a historical cost basis, except for the following:

- Certain financial assets and liabilities (including derivative instruments) and contingent consideration that is measured at fair value
- Assets held for sale measured at fair value less cost to sell:
- Defined benefit plans plan assets measured at fair value; and
- Share-based payments.

Current / Non - Current Classification

Any Asset or Liability is classified as current if it satisfies any of the following conditions:

- Asset / Liability is expected to be realised / settled in the Group's normal operating cycle
- Asset is intended for sale or consumption
- Asset / Liability is held primarily for the purpose of trading

- Asset is a cash or cash equivalent unless it is restricted from being exchanged or used to settle a liability for at least twelve months after the reporting date
- In case of a Liability, the Group does not have an unconditional right to defer settlement of the liability for at least twelve months after the reporting date

Operating cycle for the business activities of the Group covers the duration of the specific project / contract / product line / service including the defect liability period wherever applicable and extends up to the realisation of receivables (including retention monies) within the agreed credit period normally applicable to the respective lines of business. For the purpose of this classification, the Group has ascertained its normal operating cycle as twelve months or the duration of the project / contract, which is based on the nature of business and time between acquisition of assets and inventories for processing and their realisation in Cash and Cash Equivalents.

Principles of consolidation

These Financial Statements have been prepared on the following basis:

i. Subsidiaries

Subsidiaries are all entities over which the Company has control. The Company controls an entity when the Company is exposed to, or has rights to, variable returns from its involvement with the entity and has the ability to affect those returns through its power to direct the relevant activities of the entity. Subsidiaries are fully consolidated from the date on which control is transferred to the Company. They are deconsolidated from the date the control ceases. The acquisition method of accounting is used to account for business combination by the Group.

Acquisition method of accounting

The Company combines the separate Financial Statements of the parent and its subsidiaries line by line adding together like items of assets, liabilities, contingent liability, equity, income and expenses. Intercompany transactions, balances and unrealised gains on transactions between group companies are eliminated. Unrealised losses are also eliminated unless the transaction provides evidence of an impairment of the transferred asset. The excess of cost to the Company of its investments in the subsidiary companies over its share of equity of the subsidiary companies, at the dates on which the investments in the subsidiary companies were made, is recognized as Goodwill, being an asset in the Consolidated Financial Statements and is tested for impairment on annual basis. On the other hand, where the share of equity in the subsidiary companies as on the date of investment is in excess of cost of investments of the Company, it is recognized as Capital Reserve and shown under the head Reserves and Surplus, in the Consolidated Financial Statements. The Goodwill / Capital Reserve is determined separately for each subsidiary company. Non-controlling interests in the net assets of the consolidated subsidiaries consist of the amount of equity attributable to the minority shareholders at the date on which investments in the subsidiary companies were made and further movements in their share in the equity, subsequent to the dates of investments. Net profit / loss for the year of the subsidiaries attributable to minority interest is identified and adjusted against the profit after tax of the Group, in order to arrive at the income attributable to shareholders.

ii. Associates

Associates are all entities over which the Company has significant influence but no control or joint control. Investments in associates are accounted for using the equity method of accounting, after initially being recognised at cost.

Equity method of accounting

Under the equity method of accounting, the investments are initially recognised at cost and adjusted thereafter to recognise the Company's share of the post-acquisition profits or losses of the investee in profit and loss, and the Company's share of Other Comprehensive Income of the investee in Other Comprehensive Income. Dividends received or receivable from associates are recognized as a reduction in the carrying amount of the investment. When the Group's share of losses in an equity accounted investment equals or exceeds its interest in the entity, including any other unsecured long-term receivables, the Group does not recognise further losses, unless it has incurred obligations or made payments on behalf of the other entity. Unrealised gains on transactions between the Group and its associates are eliminated to the extent of the Group's interest in these entities. Unrealised losses are also eliminated unless the transaction provides evidence of an impairment of the asset transferred. Accounting Policies of equity accounted investees have been changed where necessary and practicable to ensure consistency with the policies adopted by the Group. The carrying amount of the equity accounted investments are tested for impairment.

iii. Changes in the Group's ownership interests in subsidiaries

Changes in the Group's ownership interests in subsidiaries that do not result in the Company losing control over the subsidiaries are accounted for as equity transactions. A change in ownership interest results in an adjustment between the carrying amounts of the controlling and non controlling interests or reflect their relative interests in the subsidiary. Any difference between the amount by which the non-controlling interests are adjusted and the fair value of the consideration paid or received is recognised directly in equity and attributed to owners of the Company.

When the Company ceases to consolidate or equity account for an investment because of a loss of control, or significant influence, any retained interest in the entity is re-measured to its fair value with the change in carrying amount recognised in profit and loss. The fair value becomes the initial carrying amount for the purposes of subsequent accounting for the retained interest.

3. Significant Accounting Estimates and Judgments

Estimates, assumptions concerning the future and judgments are made in the preparation of the Financial Statements. They affect the application of the Group's accounting policies, reporting amounts of assets, liabilities, income and expense and disclosures made. Although these estimates are based on management's best knowledge of current events and actions, actual result may differ from those estimates.

The critical accounting estimates and assumptions used and areas involving a high degree of judgments are described below:

Use of estimates and assumptions

In the process of applying the entity's accounting policies, management had made the following estimates and assumptions that have the significant effect on the amounts recognised in the Financial

Statements. The estimates and assumptions used in accompanying Financial Statements are based upon management's evaluation of the relevant facts and circumstances as of the date of the Financial Statements are reviewed on an ongoing basis. Actual results may differ from the estimates and assumptions used in preparing the accompnying Financial Statements. Any revision to accounting estimates is recognised prospectively in current and future periods.

a. Property, Plant and Equipment & Intangible Assets

Key estimates related to long-lived assets (Property, Plant and Equipment, Mineral Leaseholds and Intangible Assets) include useful lives, recoverability of carrying values and the existence of any retirement obligations. As a result of future decisions, such estimates could be significantly modified. The useful lives are applied as per Schedule II of Companies Act, 2013 and estimated based upon our historical experience, engineering estimates and industry information. These estimates include an assumption regarding periodic maintenance and an appropriate level of annual capital expenditures to maintain the assets.

Employee Benefits - Measurement of Defined Benefit Obligation

Management assesses post-employment and other employee benefit obligations using the projected unit credit method based on actuarial assumptions which represent management's best estimates of the variables that will determine the ultimate cost of providing post-employment and other employee benefits.

c. Income Tax

The Group recognizes tax liabilities based upon self-assessment as per the tax laws. When the final tax outcome of these matters is different from the amounts that were initially recognised, such differences will impact the income tax and deferred tax provisions in the period in which such determination is made.

4. Critical judgments made in applying accounting policies

a. Lease Classifications

The Group evaluates if an arrangement qualifies to be a lease as per the requirements of Ind AS 116. Identification of a lease requires significant judgment. The Group uses significant judgement in assessing the lease term (including anticipated renewals) and the applicable discount rate.

The Group determines the lease term as the non-cancellable period of a lease, together with both periods covered by an option to extend the lease if the Group is reasonably certain to exercise that option; and periods covered by an option to terminate the lease if the Group is reasonably certain not to exercise that option. In assessing whether the Group is reasonably certain to exercise an option to extend a lease, or not to exercise an option to terminate a lease, it considers all relevant facts and circumstances that create an economic incentive for the Group to exercise the option to extend the lease, or not to exercise the option to terminate the lease. The Group revises the lease term if there is a change in the non-cancellable period of a lease.

The discount rate is generally based on the incremental borrowing rate specific to the lease being evaluated or for a portfolio of leases with similar characteristics.

b. Expected Credit Loss

Expected Credit Losses of the Group are based on an evaluation of the collectability of receivables. A considerable amount of judgment is required in assessing the ultimate realization of these receivables, including their current credit worthiness, past collection history of each customer and ongoing dealings with them. If the financial conditions of the counterparties with which

the Group contracted were to deteriorate, resulting in an impairment of their ability to make payments, additional Expected Credit Loss may be required.

5. Significant Accounting Policies

5.1 Property, Plant and Equipment and Depreciation

All items of Property, Plant and Equipment are initially recorded at cost. The cost of an item of plant and equipment is recognized as an asset if, and only if, it is probable that future economic benefits associated with the item will flow to the Group and the cost of the item can be measured reliably.

Cost includes its purchase price (after deducting trade discounts and rebates), import duties & non-refundable purchase taxes, any costs directly attributable to bringing the asset to the location & condition necessary for it to be capable of operating in the manner intended by management, Borrowing Costs on qualifying assets and asset retirement costs. When parts of an item of Property, Plant and Equipment have different useful lives, they are accounted for as separate items (major components) of Property, Plant and Equipment.

The activities necessary to prepare an asset for its intended use or sale extend to more than just physical construction of the asset. It may also include technical (DPR, environmental, planning, land acquisition and geological study) and administrative work such as obtaining approvals before the commencement of physical construction.

The cost of replacing a part of an item of Property, Plant and Equipment is capitalized if it is probable that the future economic benefits of the part will flow to the Group and that its cost can be measured reliably. The carrying amount of the replaced part is derecognized.

Costs of day-to-day repairs and maintenance costs are recognized into the Statement of Profit and Loss as incurred.

Subsequent to recognition, Property, Plant and Equipment are measured at cost less accumulated depreciation and any accumulated impairment losses.

The carrying values of Property, Plant and Equipment are reviewed for impairment when events or changes in circumstances indicate that the carrying value may not be recoverable.

The residual values, estimated useful lives and depreciation method are reviewed at each financial year-end and adjusted prospectively, if appropriate.

An item of Property, Plant and Equipment is derecognized upon disposal or when no future economic benefits are expected from its use or disposal. Any gain or loss arising on derecognition of the asset is recognised in the Statement of Profit and Loss in the year the asset is derecognized.

Assets under installation or under construction as at the Balance Sheet date are shown as Capital Work in Progress.

Depreciation is provided on Straight Line Method, as per the provisions of Schedule II of the Companies Act, 2013 or based on useful life estimated on the technical assessment. Asset class wise useful lives are as under:

Factory Buildings 30 Years Non-Factory Buildings 60 Years Plant and Machinery 15 Years Computer 3 Years Furniture and Fixtures 10 Years Vehicles 8 Years **Electrical Installation** 10 Years Office Equipment 5 Years

Statements. The estimates and assumptions used in accompanying Financial Statements are based upon management's evaluation of the relevant facts and circumstances as of the date of the Financial Statements are reviewed on an ongoing basis. Actual results may differ from the estimates and assumptions used in preparing the accompnying Financial Statements. Any revision to accounting estimates is recognised prospectively in current and future periods.

5.2 Intangible Assets & Amortization

Intangible Assets are recognised when it is probable that the future economic benefits that are attributable to the asset will flow to the enterprise and the cost of the asset can be measured reliably.

Intangible Assets are stated at cost of acquisition less accumulated amortisation and accumulated impairment losses, if any. Product development cost recognises on initial product registration charges, analysis and other relevant costs and are stated as intangible assets less accumulated amortisation and impairment losses.

Subsequent expenditure related to an item of Intangible Assets are added to its book value only if they increase the future benefits from the existing asset beyond its previously assessed standard of performance.

The Group amortizes Computer Software and Licences using the straight-line method over its estimated useful economic life, which is generally a period of 3 years.

5.3 Investment Properties

Property that is held for long-term rental yields or for capital apprecition or both is classified as Investment Property. Investment Property i measured at its cost, including related transaction costs and where applicable Borrowing Costs. Subsequent expenditure is capitalised to the asset's carrying amount only when it is probable that future economic benefits associated with the expenditure will flow to the Group and the cost of the item can be measured reliably. All other repairs and maintenance costs are expensed when incurred. When part of an Investment Property is replaced, the carrying amount of the replaced part is derecognized.

Investment Properties are depreciated using the straight-line method as per the provisions of Schedule II of the Companies Act, 2013 or based on useful life estimated on the technical assessment.

5.4 Inventories

Raw Materials, Consumables, Stores and Spares and Finished Goods are valued at lower of cost and net realizable value. Cost is determined on weighted average cost method.

Net realizable value is the estimated selling price in the ordinary course of business, less estimated costs of completion and estimated costs necessary to make the sale.

Inventories are valued at lower of cost or net realizable value.

Goods-in transit are valued at cost which represents the cost incurred up to the stage at which the goods are in transit.

5.5 Impairment of Non-Financial Assets

At each reporting date, the Group assesses whether there is any indication that an asset may be impaired. Where an indicator of impairment exists, the Group makes a formal estimate of recoverable amount. Where the carrying amount of an asset exceeds its recove able amount the asset is considered impaired and is written down to its recoverable amount.

Recoverable amount is the greater of fair value less costs to sell and value in use. It is determined for an individual asset, unless the asset does not generate cash inflows that are largely independent of those from other assets or groups of assets, in which case, the recoverable amount is determined for the cash generating unit to which the asset belongs.

In assessing value in use, the estimated future cash flows are discounted to their present value using a pre-tax discount rate that reflects current market assessments of the time value of money and the risks specific to the asset.

5.6 Non-current Assets Held for Sale

Non-current Assets, or disposal groups comprising assets and liabilities, that are expected to be recovered through sale rather than through continuing use, are classified as Held for Sale. Immediately before classification as Held for Sale, the assets or components of the disposal group, are re-measured in accordance with the Group's Accounting Policies. Thereafter, the assets or disposal group, are measured at the lower of their carrying amount and fair value less costs to sell. Any impairment losses on initial classification as Held for Sale or subsequent gain on re-measurement are recognized into the Statement of Profit and Loss. Gains are not recognized in excess of any cumulative impairment losses.

5.7 Financial Assets

Financial Assets comprise of investments in equity and debt securities, Trade Receivables, Cash and Cash Equivalents and Other Financial Assets.

Initial recognition:

All Financial Assets are recognized initially at fair value. Purchases or sales of Financial Asset that require delivery of assets within a time frame established by regulation or convention in the market place (regular way trades) are recognized on the trade date, i.e., the date that the Group commits to purchase or sell the assets.

Subsequent Measurement:

a) Financial Assets measured at amortised cost:

Financial Assets held within a business model whose objective is to hold Financial Assets in order to collect contractual cash flows and the contractual terms of the Financial Assets give rise on specified dates to cash flows that are solely payments of principal and interest on the principal amount outstanding are measured at amortised cost using Effective Interest Rate (EIR) method. The EIR amortization is recognised as finance income in the Statement of Profit and Loss. The Group while applying above criteria has classified the following at amortised cost:

- Trade Receivables
- · Cash and Cash Equivalents
- Other Financial Assets

b) Financial Assets at Fair Value Through Other Comprehensive Income (FVTOCI):

Financial Assets held within a business model whose objective is to hold Financial Assets in order to collect contractual cash flows, selling the Financial Assets and the contractual terms of the Financial Assets give rise on specified dates to cash flows that are solely payments of principal and interest on the principal amount outstanding are measured at FVTOCI. Fair Value movements in Financial Assets at FVTOCI are recognised in Other Comprehensive Income. Equity instruments held for trading are classified at Fair Value Through Profit or Loss (FVTPL). For other equity instruments the Group classifies the same at FVTOCI. The classification is made on initial recognition and is irrevocable. Fair Value changes on equity investments at FVTOCI, excluding dividends are recognised in Other Comprehensive Income (OCI).

c) Financial Assets at Fair Value Through Profit or Loss (FVTPL)

Financial Assets are measured at Fair Value Through Profit or Loss if it does not meet the criteria for classification as measured at

amortised cost or at Fair Value Through Other Comprehensive Income. All fair value changes are recognised in the Statement of Profit and Loss.

d) Investment in subsidiaries, joint ventures & associates are carried at cost in the separate Financial Statements.

Impairment of Financial Assets:

Financial Assets are tested for impairment based on the Expected Credit Losses.

a) Trade Receivables

An impairment analysis is performed at each reporting date. The Expected Credit Losses over life time of the asset are estimated by adopting the simplified approach using a provision matrix which is based on historical loss rates reflecting current condition and forecasts of future economic conditions. In this approach, assets are grouped on the basis of similar credit characteristics such as customer segment, past due status and other factors which are relevant to estimate the expected cash loss from these assets.

b) Other Financial Assets

Other Financial Assets are tested for impairment based on significant change in credit risk since initial recognition and impairment is measured based on probability of default over the life time when there is significant increase in credit risk.

De-recognition of Financial Assets:

A Financial Asset is derecognized only when:

- The Group has transferred the rights to receive cash flows from the Financial Asset or
- The contractual right to receive cash flows from Financial Asset is expired or
- Retains the contractual rights to receive the cash flows of the Financial Asset, but assumes a contractual obligation to pay the cash flows to one or more recipients.

Where the entity has transferred an asset and transferred substantially all risks and rewards of ownership of the Financial Asset, in such cases the Financial Asset is derecognized. Where the entity has neither transferred a Financial Asset nor retains substantially all risks and rewards of ownership of the Financial Asset, the Financial Asset is also derecognized if the Group has not retained control of the Financial Asset.

5.8 Cash and Cash Equivalents

Cash and Cash Equivalents comprise cash at bank and in hand and short-term investments with an original maturity of three months or less. Deposits with banks are subsequently measured at amortized cost and short-term investments are measured at fair value through Statement of Profit and Loss.

5.9 Share Capital

Equity Shares are classified as equity.

5.10 Financial Liabilities

Initial recognition

Financial Liabilities are recognized when, and only when, the Group becomes a party to the contractual provisions of the financial instrument. The Group determines the classification of its Financial Liabilities at initial recognition. All Financial Liabilities are recognized initially at fair value plus any directly attributable transaction costs, such as loan processing fees and issue expenses.

Subsequent measurement - at amortised cost

After initial recognition, Financial Liabilities are subsequently measured at amortised cost using the Effective Interest Rate (EIR) method. Gains and losses are recognised in profit or loss when the liabilities are de recognised, and through the amortization process.

Derecognition

A financial liability is de recognised when the obligation under the liability is discharged or cancelled or expired. When an existing financial liability is replaced by another from the same lender on substantially different terms, or the terms of an existing liability are substantially modified, such an exchange or modification is treated as a de recognition of the original liability and the recognition of a new liability, and the difference in the respective carrying amounts is recognised in Statement of Profit and Loss.

5.11 Borrowing Costs

Borrowing Costs directly attributable to the acquisition, construction or production of an asset that necessarily takes a substantial period of time to get ready for its intended use or sale are capitalized as part of the cost of the respective asset. All other Borrowing Costs are expensed in the period they occur. Borrowing Costs consist of interest, exchange differences arising from foreign currency borrowings to the extent they are regarded as an adjustment to the interest cost and other costs that an entity incurs in connection with the borrowing of funds.

Investment income earned on the temporary investment of specific borrowings pending their expenditure on qualifying assets is deducted from the Borrowing Costs eligible for capitalization.

5.12 Employee Benefits

Employee Benefits are charged to the Statement of Profit and Loss for the year.

Retirement benefits in the form of Provident Fund are defined contribution scheme and such contributions are recognised, when the contributions to the respective funds are due. There are no other obligation other than the contribution payable to the respective funds Gratuity liability is defined benefit obligation and is provided for on the basis of actuarial valuation on projected unit credit method made at the end of each financial year. Re-measurement in case of defined benefit plans gains and losses arising from experience adjustments and changes in actuarial assumptions are recognised in the period in which they occur, directly in Other Comprehensive Income and they are included in retained earnings in the Statement of Changes in Equity in the Balance Sheet.

Compensated absences are provided for on the basis of actuarial valuation on projected unit credit method made at the end of each financial year. Re-measurements as a result of experience adjustments and changes in actuarial assumptions are recognised in Statement of Profit and Loss.

The amount of Non-current and Current portions of Employee Benefits is classified as per the actuarial valuation at the end of each financial year.

5.13 Income Taxes

Income tax expense is comprised of current and deferred taxes. Current and deferred tax is recognized in net income except to the extent that it relates to a business combination or items recognized directly in equity or in Other Comprehensive Income. Current income taxes for the current period, including any adjustments to tax payable in respect of previous years, are recognized and measured at the amount expected to be recovered from or payable to the taxation authorities based on the tax rates that are enacted or substantively enacted by the end of the reporting period.

Deferred income tax assets and liabilities are recognized for temporary differences between the Financial Statements carrying amounts of existing assets and liabilities and their respective tax base using the tax rates that are expected to apply in the period in which the deferred tax asset or liability is expected to settle, based on the laws that have been enacted or substantively enacted by the end of reporting period.

Deferred tax assets and liabilities are not recognized if the temporary difference arises from goodwill or from the initial recognition (other than in a business combination) of other assets and liabilities in a transaction that affects neither the taxable income nor the accounting income. Deferred tax assets are generally recognized for all deductible temporary differences to the extent that it is probable that taxable income will be available against which they can be utilized. Deferred tax assets are reviewed at each reporting date and reduced accordingly to the extent that it is no longer probable that they can be utilized.

In the situations where the Group is entitled to a tax holiday under the Income-Tax Act, 1961 enacted in India or tax laws prevailing in the respective tax jurisdictions where it operates, no deferred tax (asset or liability) is recognized in respect of temporary differences which reverse during the tax holiday period, to the extent the Group's gross total income is subject to the deduction during the tax holiday period.

Deferred tax in respect of temporary differences which reverse after the tax holiday period is recognized in the year in which the temporary differences originate. However, the Group restricts recognition of deferred tax assets to the extent that it has become reasonably certain, that sufficient future taxable income will be available against which such deferred tax assets can be realized. For recognition of deferred taxes, the temporary differences which originate first are considered to reverse first.

Deferred tax assets and liabilities are offset when there is legally enforceable right of offset current tax assets and liabilities when the deferred tax balances relate to the same taxation authority. Current tax asset and liabilities are offset where the entity has legally enforceable right to offset and intends either to settle on a net basis or to realize the asset and settle the liability simultaneously.

5.14 Minimum Alternate Tax (MAT)

MAT credit is recognised as an asset only when and to the extent there is convincing evidence that the Group will pay normal income tax during the specified period. In the year in which the MAT credit becomes eligible to be recognized as an asset in accordance with the recommendations contained in Guidance Note issued by the Institute of Chartered Accountants of India, the said asset is created by way of a credit to the statement of profit and loss and shown as MAT Credit Entitlement. The Group reviews the same at each Balance Sheet date and writes down the carrying amount of MAT Credit Entitlement to the extent there is no longer convincing evidence to the effect that Group will pay normal income tax during the specified period.

5.15 Leases

Effective April 1, 2019, the Group has applied Ind AS 116 using the modified retrospective approach and therefore the comparative information has not been restated and continues to be reported under Ind AS 17.

For contracts entered into or changed, on or after April 1, 2019, the Group assesses whether a contract is or contains a lease. A contract is or contains a lease if the contract conveys the right to control the use of an identified asset for a period of time in exchange for consideration. To assess whether a contract conveys the right to control the use of an identified asset, the Group assesses whether:

• the contract involves the use of an identified asset;

- thhe Group has the right to obtain substantially all of the economic benefits from use of the asset throughout the period of use; and
- · the Group has the right to direct the use of the asset.

At inception or on reassessment of a contract that contains a lease component, the Group allocates the consideration in the contract to each lease component on the basis of their relative stand-alone prices. However, for the leases of land and buildings in which it is a lessee, the Group has elected not to separate non-lease components and account for the lease and non-lease comp nents as a single lease component.

For contracts entered into before April 1, 2019, the Group determined whether the arrangement was or contained a lease based on the assessment of whether:

- fulfilment of the arrangement was dependent on the use of a specific asset or assets; and
- the arrangement had conveyed a right to use the asset.

Group as a lessee

The Group recognises a Right-of-use Asset and a Lease Liability at the lease commencement date. The Right-of-use Asset is initially measured at cost, which comprises the initial amount of the Lease Liability adjusted for any lease payments made at or before the commencement date, plus any initial direct costs incurred and an estimate of costs to dismantle and remove the underlying asset or to restore the underlying asset or the site on which it is located, less any lease incentives received.

The Right-of-use Asset is subsequently depreciated using the straight-line method from the commencement date to the earlier of the end of the useful life of the Right-of-use Asset or the end of the lease term. The estimated useful lives of Right-of-use Assets are determined on the same basis as those of Property, Plant and Equipment. In addition, the Right-of-use Asset is periodically reduced by impairment losses, if any, and adjusted for certain remeasurements of the Lease Liability.

The Lease Liability is initially measured at the present value of the lease payments that are not paid at the commencement date, discounted using the interest rate implicit in the lease or, if that rate cannot be readily determined, the Group's incremental borrowing rate. Generally, the Group uses its incremental borrowing rate as the discount rate.

Lease payments included in the measurement of the Lease Liability comprise the following:

- · fixed payments, including in-substance fixed payments;
- variable lease payments that depend on an index or a rate, initially measured using the index or rate as at the commencement date;
- amounts expected to be payable under a residual value guarantee; and
- the exercise price under a purchase option that the Group is reasonably certain to exercise, lease payments in an optional renewal period if the Group is reasonably certain to exercise an extension option, and penalties for early termination of a lease unless the Group is reasonably certain not to terminate early.

The Lease Liability is measured at amortised cost using the effective interest method. It is remeasured when there is a change in future lease payments arising from a change in an index or rate, if there is a change in the Group's estimate of the amount expected to be payable under a residual value guarantee or if the Group changes its assessment of whether it will exercise a purchase, extension or termination option.

When the Lease Liability is remeasured in this way, a corresponding adjustment is made to the carrying amount of the Right-of-use Asset, or is recorded in Statement of Profit and Loss if the carrying amount of the Right-of-use Asset has been reduced to zero.

The Group presents Right-of-use Assets that do not meet the definition of investment property and Lease Liabilities as a separate line item on the face of the Balance Sheet.

Short-term leases and leases of low-value assets: The Group has elected not to recognise Right-of-use Assets and Lease Liabilities for short-term leases that have a lease term of 12 months or less and leases of low-value assets. The Group recognises the lease payments associated with these leases as an expense on a straight line basis over the lease term.

As a lessor

Lease income from operating leases where the Group is a lessor is recognised in income on a straight-line basis over the lease term unless the receipts are structured to increase in line with expected general inflation to compensate for the expected inflationary cost increases. The respective Leased Assets are included in the Balance Sheet based on their nature.

5.16 Provisions

A provision is recognized if, as a result of a past event, the Group has a present legal or constructive obligation that can be estimated reliably and it is probable that an outflow of economic benefits will be required to settle the obligation. Provisions are measured at the present value of management's best estimate of the expenditure required to settle the present obligation at the end of the reporting period. The discount rate used to determine the present value is a pre-tax rate that reflects current market assessments of the time value of money and the risks specific to the liability. The increase in the provision due to the passage of time is recognised as interest expense and is recorded over the estimated time period until settlement of the obligation. Provisions are reviewed and adjusted, when required, to reflect the current best estimate at the end of each reporting period.

The Group recognizes decommissioning provisions in the period in which a legal or constructive obligation is incurred. A corresponding decommissioning cost is added to the carrying amount of the associated Property, Plant and Equipment and it is depreciated over the estimated useful life of the asset.

5.17 Contingent Liabilities

Contingent Liability is disclosed in case of:

- A present obligation arising from past events, when it is not probable that an outflow of resources will be required to settle the obligation;
- A present obligation arising from past events, when no reliable estimate is possible;
- A possible obligation arising from past events whose existence will be confirmed by the occurrence or non-occurrence of one or more uncertain future events beyond the control of the Group where the probability of outflow of resources is not remote.

5.18 Contingent Assets

Contingent Assets are not recognized but disclosed in the Financial Statements when an inflow of economic benefits is probable.

5.19 Fair Value Measurements

Group uses the following hierarchy when determining fair values:

 Level 1- Quoted prices (unadjusted) in active markets for identical assets or liabilities:

- Level 2- Inputs other than quoted prices included in Level 1 that are observable for the asset or liability, either directly (prices) or indirectly (derived from prices); and
- Level 3 Inputs for the asset or liability that are not based on observable market data.

The fair value of financial instruments traded in active markets is based on quoted market prices at the reporting dates. A market is regarded as active if quoted prices are readily and regularly available from an exchange, dealer, broker, industry group, pricing service, or regulatory agency and those prices represent actual and regularly occurring market transactions on an arm's length basis. The fair value for these instruments is determined using Level 1 inputs.

The fair value of financial instruments that are not traded in an active market (for example, over the counter derivatives) is determined by using valuation techniques. These valuation techniques maximize the use of observable market data where it is available and rely as little as possible on entity specific estimates. If all significant inputs required to fair value an instrument are observable, the instrument is fair valued using level 2 inputs.

If one or more of the significant inputs is not based on observable market data, the instrument is fair valued using Level 3 inputs. Specific valuation techniques used to value financial instruments include:

- · Quoted market prices or dealer quotes for similar instruments
- The fair value of interest rate swaps is calculated as the present value of the estimated future cash flows based on observable yield curves
- The fair value of forward foreign exchange contracts is determined using forward exchange rates at the reporting dates, with the resulting value discounted back to present value
- Other techniques, such as discounted cash flow analysis, are used to determine fair value for the remaining financial instruments.

5.20 Revenue Recognition

The Group recognises revenue from contracts with customers based on a five-step model, such as to, identifying the contracts with a customer, identifying the performance obligations in the contract, determine the transaction price, allocate the transaction price to the performance obligations in the contract and recognise revenue when (or as) the entity satisfies a performance obligation at a point in time or over time.

The Group satisfies a performance obligation and recognises revenue over time, if one of the following criteria is met:

- The customer simultaneously receives and consumes the benefits provided by the Group's performance as the Group performs; or
- The Group's performance creates or enhances an asset that the customer controls as the asset is created or enhanced; or
- The Group's performance does not create an asset with an alternative use to the Group and the entity has an enforceable right to payment for performance completed to date.

For performance obligations where one of the above conditions are not met, revenue is recognised at the point in time at which the performance obligation is satisfied.

5.21 Foreign Currency Transactions

Transactions in foreign currencies are translated to the functional currency of the Group, at exchange rates in effect at the transaction date. At each reporting date monetary assets and liabilities denominated in foreign currencies are translated at the exchange rate in effect at the date of the Financial Statements. The translation for other non-monetary assets is not updated from historical exchange rates unless they are carried at fair value.

5.22 Government Grants

Government Grants are recognised where there is reasonable assurance that the grant will be received and all attached conditions will be complied with. When the grant relates to an expense item, it is recognised as income on a systematic basis over the periods that the related costs, for which it is intended to compensate, are expensed.

5.23 Earnings Per Share

Basic Earnings Per Share are calculated by dividing the profit attributable to owners of the Group by the weighted average number of equity shares outstanding during the financial year, adjusted for bonus elements in equity shares issued during the year and excluding treasury shares.

Diluted Earnings Per Share adjust the figures used in the determin tion of Basic Earnings Per Share to take into account, the after income tax effect of interest and other financing costs associated with dilutive potential equity shares and the weighted average number of additional equity shares that would have been outstanding assuming the conversion of all dilutive potential equity shares.

5.24 Segmental Reporting

Operating Segments are reported in a manner consistent with the internal reporting provided to the chief operating decision makers, who are responsible for allocating resources and assessing performance of the Operating Segments.

Rs. in lakh

6. Property, Plant and Equipment

Particulars	Freehold Land	Buildings	Plant & Equipment	Furniture and Fixtures	Office Equipment	Computers	Vehicles	Total
Gross Carrying Value Balance as at April 1, 2021	1,739.72	4,625.78	11,168.39	160.81	222.27	68.05	762.70	18,747.72
Additions	286.10	134.05	339.81	3.62	3.29	13.67	18.15	69'862
Disposals / Deductions	,	ı	(3.54)	7.70	4.19	ı	(5.66)	5.69
Balance as at March 31, 2022	2,025.82	4,759.83	11,504.66	172.13	229.75	81.72	778.19	19,552.10
Additions	28.99	81.12	138.57	15.97	3.34	10.79	165.49	444.27
Disposals / Deductions	1	1	(2.15)	ı	1	(1.07)	(9.40)	(12.62)
Balance as at March 31, 2023	2,054.81	4,840.95	11,641.08	188.10	233.09	91.44	934.28	19,983.75
Depreciation and Impairment								
Balance as at April 1, 2021	•	287.21	1,713.30	32.82	59.62	36.98	316.09	2,446.02
Depreciation Expense	•	135.48	760.91	17.40	40.76	15.65	90.52	1,060.72
Depreciation on Disposals / Deductions	ı	ı	(0:30)	7.70	4.19	ı	0.85	12.44
Balance as at March 31, 2022	•	422.69	2,473.91	57.92	104.57	52.63	407.46	3,519.18
Depreciation Expense	1	141.53	771.87	13.53	41.09	14.51	92.38	1,074.91
Depreciation on Disposals / Deductions	1	ı	(0.26)	ı	i	(0.56)	(8.67)	(67.6)
Balance as at March 31, 2023		564.22	3,245.52	71.45	145.66	99'99	491.17	4,584.60
Net Carrying Value								
As at March 31, 2022	2,025.82	4,337.14	9,030.75	114.21	125.18	29.09	370.73	16,032.92
As at March 31, 2023	2,054.81	4,276.73	8,395.56	116.65	87.43	24.86	443,11	15,399.15

gress
in-Pro
Work -
pital
7. Ca

Particulars	Amount
Balance as at April 1, 2021	386.39
Additions	1,142.80
Capitalisations	(798.67)
Balance as at March 31, 2022	730.52
Additions	1,082.84
Capitalisations	(1,071.77)
Balance as at March 31, 2023	741.59

7A. Capital Work-in-Progress Ageing Schedule :

Rs. in lakh

Particulars	An	Amount in CWIP for a period of:			
	Less than 1 year	1 - 2 years	2 - 3 years	More than 3 years	Total
As at 31st March,2023					
(i) Projects in Progress					
(a) Projects (b) Others	683.85 17.77	2.00	6.65	31.32	683.85 57.74
(ii) Projects Temporarily suspended					
Total	701.62	2.00	6.65	31.32	741.59
As at 31st March,2022					
(i) Projects in Progress					
(a) Projects (b) Others	692.55	- 6.65	- 31.32	-	- 730.52
(ii) Projects Temporarily suspended					
Total	692.55	6.65	31.32	-	730.52

8. Intangible Assets Rs. in lakh

Particulars	Computer Software
Gross Carrying Value Balance as at April 1, 2021 Additions Disposals / Deductions	90.63 8.07
Balance as at March 31, 2022	98.70
Additions Disposals / Deductions	- -
Balance as at March 31, 2023	98.70
Depreciation and Impairment Balance as at April 1, 2021 Depreciation Expense Depreciation on Disposals / Deductions	51.06 27.11 -
Balance as at March 31, 2022	78.17
Depreciation Expense Depreciation on Disposals / Deductions	12.38
Balance as at March 31, 2023 Net Carrying Value	90.55
As at March 31, 2022 As at March 31, 2023	20.53 8.15

8A. Right-of-use asset Rs. in lakh

Particulars	Leasehold Land
Gross Carrying Value	
Balance as at April 1, 2021 Additions Disposals / Deductions	32.61
Balance as at March 31, 2022	32.61
Additions Disposals / Deductions	627.51
Balance as at March 31, 2023	660.12
Depreciation and Impairment Balance as at April 1, 2021 Depreciation Expense Depreciation on Disposals / Deductions	5.27 0.32
Balance as at March 31, 2022	5.59
Depreciation Expense Depreciation on Disposals / Deductions	21.20
Balance as at March 31, 2023 Net Carrying Value	26.79
As at March 31, 2021	27.34
As at March 31, 2022	27.02
As at March 31, 2023	633.33

9. Investments Rs. in lakh

Darkiardara	As at March	າ 31, 2023	As at March 31, 2022	
Particulars	No. of Shares	Amount	No. of Shares	Amount
Unquoted Investments: Investment in Equity Instruments of Associates held for sale NCL Veka Limited (Formerly NCL Wintech India Ltd.), Rs. 10 fully paid-up Add: Share of Profit	62.32	2,063.98 614.13	62.32	1,643.12 420.86
Total	62.32	2,678.11	62.32	2,063.98
(b) Investment in Joint Venture NCL Buildtek & NCL Industries JV Add: Share of Profit	- -	340.81 35.02	-	825.00 (59.19)
Total	-	375.83	-	765.81
Total		3,053.94		2,829.79

10. Other Financial Assets Rs. in lakh

Particulars	As at March 31, 2023	As at March 31, 2022
Non Current (unsecured, considered good, unless stated otherwise)		
Security Deposits	95.55	67.53
Total	95.55	67.53

11. Inventories Rs. in lakh

Particulars	As at March 31, 2023	As at March 31, 2022
Raw Materials and Packing Materials	3,591.46	4,009.02
Work-in-Progress	795.30	76.64
Finished Goods	1,051.27	1,320.35
Stores and Spares	449.70	373.23
Total	5,887.73	5,779.24

12.1 Trade Receivables

	Non C	urrent	Current	
Particulars	As at March 31, 2023	As at March 31, 2022	As at March 31, 2023	As at March 31, 2022
Unsecured, Considered good	977.12	1,239.05	8,443.29	8,233.70
Less: Provision for Credit Impaired	93.08	93.63	-	-
Total	884.04	1,145.42	8,443.29	8,233.70

12.1 Trade Receivables Ageing

As at March 31,2023

Rs. in lakh

Particulars	Less than 6 Months	6 Months - 1 Year	1-2 Years	2-3 Years	More than 3 Years	Total
Undisputed Trade receivables - due and considered good	4,896.06	1,085.11	929.68	1,321.89	210.55	8,443.29
Total	4,896.06	1,085.11	929.68	1,321.89	210.55	8,443.29

Rs. in lakh As at March 31,2022

Particulars	Less than 6 Months	6 Months - 1 Year	1-2 Years	2-3 Years	More than 3 Years	Total
Undisputed Trade receivables - due and considered good	5,090.79	826.79	617.64	1,594.35	104.13	8,233.70
Total	5,090.79	826.79	617.64	1,594.35	104.13	8,233.70

13. Cash and Cash Equivalents

Rs. in lakh

Particulars	As at March 31, 2023	As at March 31, 2022
Cash on Hand	3.53	6.30
Balances with Banks		
- In Current Accounts	261.51	9.25
- in Dividend Accounts	77.85	66.63
Total	342.89	82.18

14. Bank Balances

Rs. in lakh

		rtor iir raitir
Particulars	As at March 31, 2023	As at March 31, 2022
In Deposit Accounts		
Deposits maturing for more than 3 months but less than 12 months	231.92	90.25
Margin Money	688.78	245.48
Total	920.70	335.73

15. Other Financial Assets

Particulars	As at March 31, 202	As at 3 March 31, 2022
Advances to Employees	17.13	4.98
EMD & Security Deposits	5.91	5.91
Deposits	3.99	4.78
Deposit with Others	27.03	26.04
Interest Receivable	13.05	5.17
Insurance Claim Receivable *	293.91	293.91
Inter Corporate Loan Given	210.12	-
Total	571.14	340.79

On October 1, 2020 a fire broke out in a shed located in Factory premises at Mattapally, Suryapet District, Telengana, wherein certain equipment and inventory items were stored. There has been no loss of life. The Assets and Inventory items are fully insured with the National Insurance Company Limited and the Company is following up with the insurance company for settlement of the claim. Based on the conditions of insurance policy, an amount of Rs. 17.16 lakh has been provided for (exceptional item) in the financial year 2020-21 and the claim amount of Rs. 293.91 lakh (after adjusting salvage disposal value of Rs. 15.25 lakh) is shown above as receivable.

16. Current Tax Assets (Net)

Rs. in lakh

Particulars	As at March 31, 2023	As at March 31, 2022
Current Tax Assets (net)	118.77	9.11
Total	118.77	9.11

17. Other Current Assets

Rs. in lakh

Particulars	As at March 31, 2023	As at March 31, 2022
MAT Credit Entitlement	102.70	221.20
Advances for Purchase of Property, Plant and Equipment	295.30	230.61
Advances to Suppliers	675.84	1,044.26
Prepaid Expenses	326.09	357.49
Balances with Statutory / Government Authorities	831.43	2,094.59
Total	2,231.36	3,948.15

18. Equity Share Capital

Rs. in lakh

Particulars As at March			As at Marc	h 31, 2022
Particulars	No. of Shares	Amount	No. of Shares	Amount
Authorised Share Capital Equity Shares of Rs. 10 each	250.00	2,500.00	250.00	2,500.00
Issued Share Capital Equity Shares of Rs. 10 each	127.45	1,274.54	127.45	1,274.54
Subscribed and Paid up Share Capital Equity Shares of Rs. 10 each	115.70	1,156.97	115.70	1,156.97
Total	115.70	1,156.97	115.70	1,156.97

$18.1 \ Reconciliation \ of \ the \ shares \ outstanding \ at \ the \ beginning \ and \ at \ the \ end \ of \ the \ reporting \ year$

Rs. in lakh

	For the Ye	ar ended	For the Year ended		
Particulars	As at March 31, 2023		As at March 31, 2022		
	No. of Shares	Amount	No. of Shares	Amount	
Opening Shares Outstanding	115.70	1,156.97	115.70	1,156.97	
Add: Issued during the year	-	-	-	-	
Closing Shares Outstanding	115.70	1,156.97	115.70	1,156.97	

^{18.2} The Company has only one class of equity shares having a par value of Rs. 10 per share. Each holder of equity shares is entitled to one vote per share at the general meetings of the Company. The Company declares and pays dividends in Indian Rupees.

In the event of liquidation of the Company, the holders of equity shares will be entitiled to receive remaining assets of the Company, after distribution of all preferential amounts in the proporation of the number of equity shares held by the shareholders.

18.3 Details of shareholders, holding more than 5% shares in the Company

, ,	. ,				
Name of the Shareholder	As at March	h 31, 2023	As at March 31, 2022		
Name of the Shareholder	No. of Shares	% Holding	No. of Shares	% Holding	
Sri. K. Ravi	7.01	6.06	7.01	6.06	
Sri. K. Gautam	7.76	6.71	7.72	6.67	
Smt. K. Pooja	8.32	7.19	8.28	7.16	
Sri. Ashven Datla	5.65	4.88	8.50	7.35	

18.4 Details of Shares held by promoters

SI.	Name of the Object of the	Name of the Shareholder As at March 31, 2023 As at March 31, 2022	31, 2022	Char	nge During th	e Year		
No.	Name of the Shareholder	No. of Shares	Amount	No. of Shares	Amount	Sales	Purchase	% of Change
	Pooja Kalidindi	8.32	7.19	8.28	7.16	-	0.04	0.03
2	Gautam Kalidindi	7.76	6.71	7.72	6.67	-	0.04	0.04
}	Kalidindi Ravi	7.01	6.06	7.01	6.06	_	_	_
	Kalidindi Roopa	5.65	4.88	5.61	4.85	_	0.04	0.04
	Ashven Datla	5.65	4.88	8.50	7.35	2.85	-	(2.46)
	Kalidindi Shilpa	5.61	4.85	5.61	4.85		_	
,	Anuradha Kalidindi	4.61	3.98	4.61	3.98	_	_	_
3	Madhu Kalidindi	3.90	3.37	3.90	3.37	-		_
)		2.08	3.37 1.79	2.08	1.79	-	-	-
	Goradia Vinodrai Vachharaj Goradia Charulata Vinodrai					-	-	-
10	Goradia Charulata Vinodrai Goradia Vinodrai Vachharaj	1.98	1.71	1.98	1.71	-	-	-
11	Divya Penumacha	1.50	1.30	1.50	1.30	-	-	-
2	Kanumilli Sudheer	1.34	1.16	1.34	1.16	_	-	-
13	Vijaya Lakshmi Kanumilli	1.16	1.00	1.16	1.00	_	_	_
14	Madhavi Penumasta	1.05	0.90	1.05	0.90	_	_	_
15	K Mallika	0.99	0.85	0.99	0.85	_	_	_
16	G Jyothi	0.97	0.84	0.97	0.84	_	_	_
17	Varma P A K	0.97	0.84	0.97	0.84	_		_
18	Padma Gottumukkala	0.96	0.83	0.96	0.83	-	-	-
		0.90	0.83			0.02	-	(0.00)
19	Penmetsa Narasimha Raju	- 0.00	- 0.7/	0.93	0.80	0.93	-	(0.80)
20	Sridevi Manthena	0.88	0.76	0.88	0.76		-	-
21	Penmetsa Vara Lakshmi	-	-	0.85	0.73	0.85	-	(0.73)
22	Geeta Goradia	0.83	0.71	0.83	0.71	-	-	-
	Nirhmal V Goradia							
23	Nirmala Kanumilli	0.82	0.71	0.82	0.71	-	-	-
24	Aditi Krishna Sundari Penumatcha	0.66	0.57	0.66	0.57	-	-	-
25	Meera B Goradia	0.58	0.50	0.58	0.50	-	-	-
	Bimal V Goradia							
26	Somaraju Sakhineti	0.57	0.49	0.57	0.49	_	_	_
27	P Aparna Krishna	0.50	0.43	0.50	0.43	_		_
28	Parvati Sakhineti	0.50	0.43	0.50	0.43			_
	Penumatsa Satyanarayana Raju	0.45	0.43	0.30	0.43	-	-	
29						-	-	-
30	Bimal Goradia	0.32	0.28	0.32	0.28	-	-	-
	Meera Goradia							
31	Utkal B Goradia	0.31	0.27	0.31	0.27	-	-	-
	Hiral U Goradia							
32	Kanumilli Malathi	0.29	0.25	0.29	0.25	-	-	-
33	Surapaneni Madhavi	0.27	0.23	0.27	0.23	-	-	-
34	Nirhmal V Goradia	0.24	0.21	0.24	0.21	-	-	-
	Geeta Goradia							
35	Valli P	0.24	0.21	0.24	0.21	_	_	_
36	Penmetcha Manoj Raj	0.23	0.19	0.23	0.19	_	_	_
37	Vijaya Raghavan Endlur	0.20	0.17	0.20	0.17	_		_
38	Kalidindi Abhiram Chandra	0.18	0.16	0.20	0.16			_
	Ashwin Goradia					-	_	_
39		0.14	0.12	0.14	0.12	-	-	-
	Bharti Goradia	0.40						
40	Sai Sreedhar Kanumilli	0.13	0.11	0.13	0.11	-	-	-
41	Bharti Goradia	0.10	0.09	0.10	0.09	-	-	-
	Ashwin Goradia							
42	Subba Raju Bhupatiraju	0.10	0.08	0.05	0.04	-	0.04	0.04
43	G.T. Sandeep	0.08	0.07	0.08	0.07	-	-	-
44	Hiral Utkal Goradia	0.05	0.04	0.05	0.04	_	_	_
	Utkal Bimal Goradia	1.00						
45	"Meera Bimal GoradiaBimal V Goradia"	0.01	0.00	0.01	0.00	_	_	_
46	Bharti A Goradia	0.00	0.00	0.00	0.00	_		_
40 47	Diti Ashwin Goradia			0.00	l .	-	-	_
		0.00	0.00		0.00	-	_	-
48	Nishi Ashwin Goradia	0.00	0.00	0.00	l .		0.17	(2 OE)
	Total Shares held by promoters	70.19	60.67	74.64	64.52	4.63	0.17	(3.85)

19. Borrowings Rs. in lakh

	Non Current		Current		
Particulars	As at March 31, 2023	As at March 31, 2022	As at March 31, 2023	As at March 31, 2022	
Secured at Amortised Costs					
Term Loans YES Bank - Rupee Term Loan Vehicle Loans from Banks - Hire Purchase	3,284.52 82.52	4,173.78 2.14	1,758.50 27.51	1,244.38 109.87	
Unsecured Loans					
Fixed Deposits from Public and Shareholders (includes interest due of Rs. 167.76 lakh, March 31, 2021 Rs.128.09 lakh)	1,464.07	1,558.33	1,046.86	1,093.18	
Deposits from Dealers	92.14	149.49	-	-	
	4,923.25	5,883.74	2,832.87	2,447.43	
Current portion of Financial Liabilities are disclosed under the head Other Financial Liabilities (Note 24)	-	-	2,832.87	2,447.43	
Less: Unamortised upfront fees and other borrowing cost	23.85	13.85	-	_	
Total	4,899.40	5,869.89	-	-	

(a) The details of Term Loans from Banks and Financial Institutions are as under:

Particulars	Outstanding as on March 31, 2023	Outstanding as on March 31, 2022	Sanction Amount	Commencement of instalments
YES Bank - Guaranteed Emergency Credit Line(GECL)-1	1,314.29	1,792.11	1,820.00	February, 2022
YES Bank - Guaranteed Emergency Credit Line(GECL)-2	890.15	-	900.00	April, 2023
YES Bank- Term Loan II	2,871.08	3,626.04	5,000.00	June, 2020
Axis Bank Limited - Vehicle Loan	-	107.21	600.00	January, 2018
HDFC Bank Limited - Vehicle Loan	112.03	4.02	78.47	December, 2019 & April, 2022
State Bank of India - Vehicle Loan	-	0.79	17.00	October, 2017

[&]quot;The interest rate for the above borrowings ranges from 7.25% p.a. to 11.90% p.a. depending on the terms of loan sanction. Terms and Conditions attached to the borrowings:"

- (a) Term Loans from State Bank of India were taken over by YES Bank Limited Limit Rs. 3100 lacs and are fully secured by;
 - (1) Exclusive Charge on the Property, Plant and Equipment (present & future) of the Company both moveable and immoveable.
 - (2) Equitable Mortgage of Factory Land situated at various locations and Equitable Mortgage of commercial space belonging to the Company, situated at Secunderabad, Telangana.
 - (3) Pledge of shares held by Promoters in NCL Holdings (A&S) Limited.
 - (4) Personal Guarantees of Promoters 1. Ms. Pooja . K, 2. Mr. Bimal V Goradia, 3. Mr. Gautam K, 4. Aditya Krishna Varma P and 5. Mr. Bh. Subba Raju
 - (5) Corporate Guarantee of NCL Holdings (A&S) Limited
 - (6) Second paripassu by way of Hypothecation of current assets.
- (b) State Bank of India (Guaranteed Emergency Credit Line-2) were taken over by YES Bank Limited Both GECL Loans amounting to Rs. 2500 lacs and shall rank on second charge basis with the existing credit facilities. The loan carries an interest of 9.25% and repayable in 48 monthly instalments after a moratorium of 12 months
- (c) Vehicle Loans from Axis Bank Limited, HDFC Bank Limited and State Bank of India are availed for the purpose of acquisition of vehicles and are secured by primary charges created out of such loan facilities.
- (d) Fixed Deposits are unsecured, bearing an interest rate ranges from 8% to 9.50% p.a. depending upon tenure of the deposit.
- (e) Deposits from Dealers are unsecured, bearing an interest rate ranges from 8% p.a. to 10% p.a.
- (f) Working Capital facilities from State Bank of India are taken over by YES Bank Limited and secured by;
 - (1) Primary Security: Exclusive Charge (Hypothecation) of all chargeable Current Assets (present & future) of the Company, including stocks of Raw Materials, Work-in-Progress, Stores and Spares, Packing Materials, Finished Goods and Receivables.
 - (2) Collateral security: Assets referred in (a)(1) to (a)(5) of above

20. Provisions Rs. in lakh

	Non C	urrent	Current	
Particulars	As at March 31, 2023	As at March 31, 2022	As at March 31, 2023	As at March 31, 2022
Provision for Gratuity (Note 29)	758.36	680.69	103.81	96.77
Provision for Compensated Absences	67.87	148.65	8.26	23.08
Total	826.23	829.34	112.07	119.85

21. Deferred Tax Liabilities (Net)

Rs. in lakh

Particulars	As at March 31, 2023	As at March 31, 2022
Deferred Tax Liabilities Relating to Accumulated Depreciation for Tax Purpose	1,739.50	1,511.15
	1,739.50	1,511.15
Deferred Tax Assets Relatings Unused Tax Losses / Depreciation Expenses Allowable on Payment Basis	282.91	253.88
	282.91	253.88
Total	1,456.59	1,257.27

22. Current Borrowings

Rs. in lakh

Particulars	As at March 31, 2023	As at March 31, 2022
Indian Rupee loans from Banks - Secured		
Working Capital Facilities from State Bank of India [Note 19 (i)]	4,562.99	4,519.80
Total	4,562.99	4,519.80

23. Trade Payables

Rs. in lakh

Particulars	As at March 31, 2023	As at March 31, 2022
Outstanding dues to Micro Enterprises and Small Enterprises	1,120.24	748.73
Outstanding dues to Creditors other than Micro Enterprises and Small Enterprises	2,519.08	3,495.12
Total	3,639.32	4,243.85

23.1 Trade Payables Ageing

As at March 31, 2023

Rs. in lakh

Particulars	Less than 1 Year	1-2 Years	2-3 Years	More than 3 Years	Total
Amounts which have fallen due:					
a) Outstanding dues to Micro Enterprises and Small Enterprises	416.79	-	-	-	416.79
b) Outstanding dues to Creditors other than Micro Enterprises and Small Enterprises	3,116.53	106.00	-	-	3,222.53
Total	3,533.32	106.00	-	-	3,639.32

As at March 31, 2022 Rs. in lakh

Particulars	Less than 1 Year	1-2 Years	2-3 Years	More than 3 Years	Total
Amounts which have fallen due:					
a) Outstanding dues to Micro Enterprises and Small Enterprises	757.88	-	-	-	757.88
b) Outstanding dues to Creditors other than Micro Enterprises and Small Enterprises	3,477.16	8.81	-	-	3,485.97
Total	4,235.04	8.81	-	-	4,243.85

24. Current Maturities Rs. in lakh

Particulars	As at March 31, 2023	As at March 31, 2022
Valued at Amortised Cost Current maturities of non current borrowings from Bank - Secured (Note 19)	1,786.00	1,354.25
Current maturities of non current borrowings Others - Unsecured (Note 19)	1,046.86	1,093.18
Total	2,832.86	2,447.43

25. Other Financial Liabilities

Rs. in lakh

Particulars	As at March 31, 2023	As at March 31, 2022
Valued at Amortised Cost		
Inter Corporate Loan Received	605.90	1,813.83
Unpaid Dividends *	77.85	66.63
Other Payables - Expenses	2,278.96	1,675.76
Dividend Payable	173.55	289.24
Total	3,136.26	3,845.46

^{*} Unpaid Dividends will be credited to Investors Education and Protection Fund as and when due.

26. Other Current Liabilities

Rs. in lakh

Particulars	As at March 31, 2023	As at March 31, 2022
Advances Received from Customers	750.82	1,118.68
Statutory Dues	206.67	140.60
Total	957.49	1,259.28

27. Revenue from Operations

Rs. in lakh

Particulars	For the year ended March 31, 2023	For the year ended March 31, 2022
A SALE OF PRODUCTS Manufactured Goods Traded Goods	51,254.20 654.92	45,440.30 649.48
Total (A)	51,909.12	46,089.78
B Sale of Services Job Work Services	128.62	225.14
Total (B)	128.62	225.14
C Other Operating Revenue Sale of Containers and Scrap	359.47	175.50
Total (C)	359.47	175.50
Revenue from Operations (Gross) (A+B+C)	52,397.21	46,490.42
Less: GST	7,362.01	5,742.13
Total	45,035.20	40,748.29

28. Other Income

Particulars	For the year ended March 31, 2023	For the year ended March 31, 2022
Interest	183.90	55.42
Other Income	93.33	22.78
Total	277.23	78.20

29. Cost of Materials Consumed

Rs. in lakh

Particulars	For the year ended March 31, 2023	For the year ended March 31, 2022
Opening Stock at the beginning of the year	4,009.02	2,714.64
Add: Purchases	25,152.65	26,220.75
	29,161.67	28,935.39
Less: Closing Stock at the end of the year	3,591.46	4,009.02
Total	25,570.21	24,926.37

30. Changes in Inventories of Finished Goods, Work in - Progress

Rs. in lakh

Particulars	As at March 31, 2023	As at March 31, 2022
Opening Stock :		
Work-in-Progress Finished Goods	76.64 1,320.35	81.46 841.63
Closing Stock :		
Work-in-Progress Finished Goods	795.30 1,051.27	76.65 1,320.35
Net (Increase) / Decrease	(449.58)	(473.91)

31. Other Manufacturing Expenses

Rs. in lakh

Particulars	As at March 31, 2023	As at March 31, 2022
Consumption of Stores and Spares	919.40	630.31
Power and Fuel Charges	2,233.12	1,608.29
Insurance	31.55	31.32
Packing, Forwarding etc.	147.37	161.50
Installation Expenses / Mining	1,342.29	566.80
Repairs & Maintenance :		
(a) Plant & Equipment	311.48	216.48
(b) Buildings	3.95	29.01
(c) Others	1.93	5.10
Total	4,991.09	3,248.81

32. Employee Benefits Expenses

Rs. in lakh

Particulars	As at March 31, 2023	As at March 31, 2022
Salaries, Wages, Bonus and Other Benefits	4,937.69	4,352.80
Managerial Remuneration	166.82	167.40
Contribution to Provident and Other Funds	343.12	329.71
Staff Welfare Expenses	147.18	112.15
Total	5,594.81	4,962.06

33. Finance Costs

Particulars	As at March 31, 2023	As at March 31, 2022
Interest Expenses on:		
- Working Capital Loan	435.63	259.84
- Deposits	283.81	239.62
- Dealership Deposits	9.44	11.58
- Hire Purchase and Others	165.37	99.66
- Term Loans	608.19	398.04
Loan Processing Charges	41.98	19.75
Bank Charges	117.75	44.94
Total	1,662.17	1,073.43

34. Depreciation and Amortisation Expenses

Rs. in lakh

Particulars	For the year ended March 31, 2023	For the year ended March 31, 2022
Depreciation on Property, Plant and Equipment Amortisation of Intangiable Assets/Right-of-use assets	1,074.90 33.58	1,061.02 27.10
Total	1,108.48	1,088.12

35. Other Expenses

Rs. in lakh

Particulars	For the year ended March 31, 2023	For the year ended March 31, 2022
Rent	300.39	196.24
Licence, Fee & Taxes	115.04	66.77
Research & Development Expenses	30.30	26.53
Printing & Stationery	20.97	21.64
Consultancy & Professional Charges	160.00	169.18
Auditors' Remuneration :		
(a) Audit Fee	3.75	3.75
(b) Tax Audit Fee	1.50	1.50
(c) Out of Pocket Expenses	1.82	0.73
Remuneration to Cost Auditors	0.75	0.75
Remuneration to Internal Auditors	4.50	3.50
Derecognisation of Financial Assets (Bad Debts)	59.81	100.24
Provision for Credit Impaired Trade Receivables	-	(87.90)
CSR Expenses	22.63	42.63
Directors Sitting Fee	11.77	12.50
Directors Travelling & Conveyance	5.12	2.06
Travelling & Conveyance	352.84	270.61
Office Maintenance	131.04	90.90
Communication Expenses	49.56	38.99
Vehicle Maintenance	30.13	27.41
Security Services	126.39	101.97
Sales Promotion	867.67	732.37
Sales Commission	139.77	144.94
Freight Outward	2,107.60	3,402.05
Total	4,543.35	5,369.36

36. Exceptional Items

Rs. in lakh

Particulars	For the year ended March 31, 2023	For the year ended March 31, 2022
Profit on Sale of Assets	1.74	809.56
Sales Tax Incentive	-	12.68
Profit on Transfer of Leasehold Land	-	110.41
Loss on Sale / Written Off of Property, Plant and Equipment	-	(3.23)
Total	1.74	929.42

37. Tax Expense

Particulars	For the year e March 31, 2	
Current Tax	321.8	33.00
Current Tax - MAT		- 118.50
MAT Credit Entitilement		- (118.50)
Deferred Tax	173.8	283.86
Total	495.7	76 316.86

38. Other Comprehensive Income

Rs. in lakh

Particulars	For the year ended March 31, 2023	For the year ended March 31, 2022
Remeasurement Gain on Net Defined Benefit Liability Deferred Tax effect on Remeasurement Costs on Net Defined Benefit Liability	87.41 (25.44)	16.87 (4.35)
Total	61.97	12.52

39. Contingent Liabilities - Not probable and therefore not provided for

Rs. in lakh

Par	ticulars	For the year ended March 31, 2023	For the year ended March 31, 2022
Α.	Claims disputed by the Company Various demands raised, which in the opinion of the management are not tenable and are pending with various Forums / Authorities	58.82	202.44
В.	Outstanding Corporate Guarantees Given to IREDA with respect to term loan to Khandaleru Power Company Limited	500.00	500.00
C.	Outstanding Guarantees Given by Banks on behalf of Company	571.43	350.24

40. Disclosures required under Section 22 of MSMED Act 2006 under the Chapter on Delayed Payments to Micro and Small Enterprises"

Rs. in lakh

Particulars	For the year ended March 31, 2023	For the year ended March 31, 2022
Amount remaining unpaid to micro, small and medium enterprises at the end of the year		
Principal Amount Interest thereon	1,120.24	748.73
Total	1,120.24	748.73

41. Earnings Per Share (EPS)

Particulars		For the year ended March 31, 2023	For the year ended March 31, 2022
Total Operations for the year			
Profit / (Loss) after Tax Less: Adjustments for the purpose of diluted Earnings per Share		1,929.20	1,165.78
Net Profit/(Loss) for calculation of basic EPS		1,929.20	1,165.78
Net Profit as above		1,929.20	1,165.78
Less: Exceptional Items		1.74	929.42
Tax Impact on Exceptional Items		-	1.59
Net Profit/(Loss) for calculation of basic EPS after Exceptional Items	(B)	1,927.46	237.95
Net Profit as above	(C)	1,929.20	1,165.78
Weighted average number of Equity Shares for Basic EPS (Refer Note 18) Effect of dilution:	(D)	115.70	115.70
Weighted Average number of Equity shares for Diluted EPS	(E)	115.70	115.70
Basic EPS (Rs.)	(A) / (D)	16.67	10.08
Basic EPS excluding exceptional items (Rs.)	(B) / (D)	16.66	2.06
Diluted EPS on the basis of Total Operations (Rs.)	(C) / (E)	16.67	10.08

42. Employee Benefits Defined Benefit Plans

The Company has a defined benefit gratuity plan. Every employee who has completed five years or more of service gets a gratuity on departure at 15 days salary for each completed year of service subject to a maximum of Rs. 20.00 lakh. The plan for the same is unfunded. Rs. in lakh

	Gratuity	
Particulars	As at March 31, 2023	As at March 31, 2022
Net Employee Benefit Expense recognized in the employee cost in		
Statement of Profit & Loss		
Current Service Cost	96.77	85.31
nterest Cost on benefit obligation	48.77	44.21
xpected Return on Plan Assets	-	-
ub Total	145.54	129.52
ecognised in Other Comprehensive Income		
et actuarial (gain) / loss recognized in the year		
i. Demographic Assumptions on obligation	-	-
ii. Financial Assumptions on obligation	(26.31)	(13.24)
iii. Experience Adjustments on obligation	46.62	(8.40)
iv. Financial Assumptions on Plan Assets	-	-
ub Total	20.31	(21.64)
et Benefit Expense	165.85	107.88
alance Sheet		
enefit Asset / Liability		
resent Value of Defined Benefit Obligation	862.17	777.44
ir Value of Plan Assets	-	-
ssets / (Liability) recognized in the Balance Sheet	(862.17)	(777.44)
hange in the Present Value of the Defined Benefit Obligation		
pening Defined Benefit Obligation	777.44	747.49
enefit transferred in	-	-
enefit transferred out	-	-
enefits paid	(81.12)	(77.93)
openses Recognised in Statement of Profit and Loss		
urrent Service Cost	96.77	85.31
terest Cost on Benefit Obligation	48.77	44.21
ecognised in Other Comprehensive Income		
ctuarial (gain) / loss on obligation	20.31	(21.64)
osing Defined Benefit Obligation	862.17	777.44
nange in the Fair Value of Plan Assets		
pening Fair Value of Plan Assets	-	-
ontributions by employer	-	-
enefits Paid	(81.12)	(77.93)
penses Recognised in Statement of Profit and Loss		-
pected return	-	-
cognised in Other Comprehensive Income	-	-
tuarial (gain) / loss on plan assets		_
osing fair value of plan assets	(81.12)	(77.93)
umber of employees	923	849
ssumptions		
scount Rate (%)	6.69%	6.44%
stimated Rate of Return on Plan Assets	-	
ttrition Rate (%)	11.00%	11.00%
spected rate of salary increase (%)	10.00%	10.00%
spected Average Remaining Service (no. of years)	7.06	6.90

43. Leases

Operating Lease: Company as lessee

The Company has entered into certain cancellable operating lease agreements mainly for office premises, land and infrastructure facilities, which are renewable on mutual agreement with the parties. There is an escalation clause in the lease arrangements during the lease period in line with the expected general inflation. The lease rentals charged during the year as per the agreements are as follows:

Rs. in lakh

Particulars	As at March 31, 2023	As at March 31, 2022
Future minimum lease payments under Non Cancellable Leases		
Not later than one year	315.84	180.88
Later than one year and not later than five years	685.91	333.51
Later than five years	-	26.94

- a. Operating Lease Payment recognised in Statement of Profit and Loss amounting to Rs. 291.83 lakh (Previous Year Rs. 197.53 lakh).
- General description of leasing arrangement
 - i. Lease Assets: Company's offices consisting of infrastructure facilities, special amenities and car parking lots.
 - ii. Future lease rentals are determined at the rates prescribed in the arrangement. These lease payments to be esclated as 5% to 10% on the previous year payments.
 - iii. The Company entered into a Lease agreement with RICO at Neemrana for 99 years for two plots of Industrial Land SP-21 and SP-25. These lease agreements commensed from 18.11.2019 and 13.01.2020 respectively for 99 years. RICO has stipulated certain upfront payments. The company sought some clarifications from RIICO which were finally completed in FY. 2022-23. The company has made regular payments from time to time in the intervening period. Thus, the Asset were capitalized as a Right to use Assets during FY. 2022-23 as per IND AS. 116. The Lease Agreements also stipulated annual lease rents of Rs. 849/- and Rs. 805/- for plots SP-21 and SP- 25. As these annual lease rents are too small and not material, they are being charged off to Profit and Loss Account.

44. Capital and other Commitments

Rs. in lakh

Particulars	As at March 31, 2023	As at March 31, 2022
Estimated amount of contracts not provided for	245.87	348.84

45. Corporate Social Responsibility

- a. Gross amount required to be spent by the Company during the year 2022-23 is Rs. 9.50 lakhs and for the year 2021-22 is Rs. 39.72 lakhs
- b. Amount spent during the year on:

Par	ticulars	As at March 31, 2023	As at March 31, 2022
i.	Construction / Acquisition of any asset - Promoting of Education	-	3.03
ii.	On purposes other than (i) above - Promoting of Education	22.26	31.74
iii.	"Providing on job training for ITI Candidates"	-	4.99
	Total amount spent on CSR	22.26	39.76
	CSR relating to FY 2020-21 incurred / paid in FY 2022-23		
iv.	Incurred for various other activities	0.36	2.88
V.	Advance paid for various other activities	-	3.46
	Total	0.36	6.34
	Total amount spent on CSR	22.62	46.09

Rs. in lakh

Par	ticulars	As at March 31, 2023	As at March 31, 2022
a)	Amount required to be spent by the Company during the year :	9.50	39.72
b	Amount of expenditure incurred :	22.62	46.09
c)	Shortfall at the end of the year :	-	-
d)	*Total of previous year Shortfall :	3.77	3.77
e)	Reasons for the Shortfall :	-	-
f)	Nature of CSR Activities :	-	-
i.	Construction / Acquisition of any asset - Promoting of Education	-	3.03
ii.	On purposes other than (i) above - Promoting of Education	22.26	31.74
iii.	"Providing on job training for ITI Candidates"	-	4.99
iv.	Incurred for various other activities	0.36	2.88
V.	Advance paid for various other activities	-	3.46
Tota	al amount spent on CSR	22.62	46.09
g)	Details of Related Party Transactions, eg., Contribution to a Trust controlled by the Company in relation to CSR expenditure as per relevant Accounting Standard:	-	-
h)	Where a provision is made with respect to a liability incurred by entering into a contractual obligation, the movements in the provision during the year should be shown separately:	-	-

^{*}The unspent amount of Rs. 3.77 lakhs was transferred to Swacch Bharat Khosh Fund on 13.04.2023.

46. Segment reporting

Based on "the management approach" as defined in Ind AS 108, the Chief Decision Maker evaluates the Company's performance and allocates resources based on an analysis of various performance indicators by business segments.

Accordingly, information has been presented for each business segment. The accounting principles used in the preparation of the Financial Statements are consistently applied to record revenue and expenditure in individual business segments and are as set out in the significant accounting policies.

Business segments of the Company and products / services in each segment are:

- 1. Windoors (Colour Coated GI Profiles (CCGI), uPVC and Aluminium Doors & Windows, ABS Doors)
- 2. Coatings (Wall Putties, Paints and Textures)
- 3. Walls (Aerated Fly Ash Blocks)
- 4. Services (providing services to buildings and building materials manufacturing units)

Segment Revenue and Expense;

- "A) Revenue and expenses directly attributable to segments are reported under each reportable segment. All other expenses which are not attributable or allocable to segments have been disclosed as unallocable expenses.
- B) Assets and Liabilities that are directly attributable or allocable to segments are disclosed under each reportable segment. All other assets and liabilities are disclosed as unallocable.
- C) Assets and Liabilities relating to Corporate Office / Corporate Investment portfolios are disclosed as unallocable."

For the period ended March 31, 2023

Particulars	Coatings	Walls	Windoors	Unallocable	Services	Total
Segment Revenue from External Customers						
Within India	10,155.30	12,501.03	22,378.87	-	298.59	45,333.79
Outside India						-
Inter Segment Revenue					(298.59)	(298.59)
Total Segment Revenue	10,155.30	12,501.03	22,378.87	-	-	45,035.20
Segment Result						
Within India	1,342.14	204.25	2,000.73	(104.69)	67.67	3,510.10
Outside India						-
Total Segment Result	1,342.14	204.25	2,000.73	(104.69)	67.67	3,510.10
Finance Costs	-	-	-	1,662.16	-	1,662.16
Other un allocated Income / Expenses (net)						-
Profit before Tax from ordinary activities	1,342.14	204.25	2,000.73	(1,766.85)	67.67	1,847.94

For the year ended March 31, 2022

Rs. in lakh

Particulars	Coatings	Walls	Windoors	Unallocable	Services	Total
Segment Revenue from External Customers						
Within India	9,681.62	12,119.83	18,946.84	-	197.78	40,946.07
Outside India						-
Inter Segment Revenue					(197.78)	(197.78)
Total Segment Revenue	9,681.62	12,119.83	18,946.84	-	-	40,748.29
Segment Result						
Within India	878.66	(460.32)	833.00	(18.67)	38.31	1,270.98
Outside India						-
Total Segment Result	878.66	(460.32)	833.00	(18.67)	38.31	1,270.98
Finance Costs	-	-	-	1,079.37	0.06	1,079.43
Other un allocated Income / Expenses (net)						-
Profit before Tax from ordinary activities	878.66	(460.32)	833.00	(1,098.04)	38.25	191.55

Segment Assets and Liabilities

As at March 31, 2023

Rs. in lakh

Particulars	Coatings	Walls	Windoors	Unallocable	Services	Total
Assets	5,457.76	11,868.70	18,924.51	1,660.72	229.14	38,140.8
Liabilities	6,595.52	5,569.55	7,391.02	3,059.65	69.89	22,685.63

As at March 31, 2022

Rs. in lakh

Particulars	Coatings	Walls	Windoors	Unallocable	Services	Total
Assets	7,370.85	11,933.00	17,321.77	2,139.76	169.01	38,934.39
Liabilities	3,832.19	6,387.34	10,410.36	3,898.65	19.47	24,548.01

47. Financial Risk Management Objectives and Policies

a. Capital Management

The objective of the Company's capital management structure is to ensure sufficient liquidity to support its business and provide adequate return to shareholders. Management monitors the long term cash flow requirements including externally imposed capital requirements of the business in order to assess the requirement for changes to the capital structure to meet the said objective. As part of this monitoring, the management considers the cost of capital and the risks associated with each class of capital and makes adjustments to the capital structure, where appropriate, in light of changes in economic conditions and the risk characteristics of the underlying assets. The funding requirement is met through a combination of equity, internal accruals, borrowings or undertake other restructuring activities as appropriate.

No changes were made in the objectives, policies or processes during the year ended March 31, 2023.

The Company's capital and net debt were made up as follows:

Rs. in lakh

Particulars	March 31, 2023	March 31, 2022
Net debt (Debt less Cash and Cash equivalent)	6,468.67	7,899.41
Total Equity	16,957.96	15,240.00

b. Financial Risk Management Framework

Company's principal financial liabilities comprise Borrowings, Trade Payables and Other Financial Liabilities. The main purpose of these Financial Liabilities is to finance the Company's operations and projects under implementation. The Company's principal Financial Assets include Trade Receivables, Loans, Cash and Bank Balances and Other Financial Assets.

Risk Exposures and Responses

The Company is exposed to Market Risk, Credit Risk and Liquidity Risk. The Board of Directors reviews policies for managing each of these risks, which are summarised below:

Market Risk

Market Risk is the risk that the fair value of future cash flows of a financial instrument will fluctuate because of changes in market prices. Market prices comprise two types of risk i.e. Interest Rate Risk and Commodity Risk.

Interest Rate Risk

The Company obtains financing through borrowings. The Company`s policy is to obtain the most favourable interest rates available.

The Company's exposure to Interest Rate Risk relates primarily to interest bearing Financial Liabilities. Interest Rate Risk is managed by the Company on an on-going basis with the primary objective of limiting the extent to which interest expense could be affected by an adverse movement in interest rates.

Sensitivity Analysis

An increase / decrease of 100 basis points in interest rate at the end of the reporting period for the variable financial instruments would (decrease) / increase profit before taxation for the year by the amounts shown below. This analysis assumes all other variables remain constant.

Rs. in lakh

Post Los	Profit / (Loss)	before Taxation
Particulars	March 31, 2023	March 31, 2022
Financial Liabilities - Borrowings		
+ 1% (100 basis points)	1,642.30	1,096.88
-1% (100 basis points)	(1,642.30)	(1,096.88)

There is no hedging instruments to mitigate this risk

Commodity Risk

The Company has Commodity Price Risk, primarily related to manufacturing items and consumables. The Company monitors its purchases closely to optimise the price.

ii. Credit Risk

Credit risk is the risk that counterparty will not meet its obligations under a financial instrument or customer contract, leading to a financial loss. The company is exposed to credit risk from its operating activities (primarily for trade and other receivables) and from its financing activities, including short term deposits with banks and financial institutions, and other financial assets.

Credit Risk Management

The Company assesses the Credit Risk for each class of Financial Assets based on the assumptions, inputs and factors specific to the class of Financial Assets.

The risk parameters are same for all Financial Assets for all periods presented. The Company considers the probability of default upon initial recognition of asset and whether there has been a significant increase in Credit Risk on an on-going basis throughout each reporting period. In general, it is presumed that Credit Risk has significantly increased since initial recognition if the payments are more than 30 days past due. A default on a Financial Asset is when the counterparty fails to make contractual payments when they fall due. This definition of default is determined by considering the business environment in which entity operates and other macro-economic factors.

Trade Receivables: The Company's exposure to Credit Risk is influenced mainly by the individual characteristics of each customer. The demographics of the customer, including the default risk of the industry and country in which the customer operates, also has an influence on credit risk assessment. Credit Risk is managed through credit approvals, establishing credit limits and continuously monitoring the creditworthiness of customers to which the Company grants credit terms in the normal course of business.

Bank Deposits: The Credit Risk is considered negligible, since the counterparties are reputable banks with high quality external credit ratings.

Other Financial Assets: The Company ensures concentration of credit does not significantly impair the Financial Assets since the customers to whom the exposure of credit is taken are well established and reputed industries engaged in their respective field of business. The creditworthiness of customers to which the Company grants credit in the normal course of the business is monitored regularly.

The maximum exposure for Credit Risk at the reporting date is the carrying value of Financial Assets as stated in the Balance Sheet. The Company does not hold any credit derivatives to offset its credit exposure.

iii. Liquidity Risk

Liquidity Risk arises from the Financial Liabilities of the Company and the Company's subsequent ability to meet its obligations to repay its Financial Liabilities as and when they fall due. The Company regularly monitors its risk to a shortage of funds.

The Company's objective is to maintain a balance between continuity of funding and flexibility through the use of working capital facilities and borrowings. The Company has reviewed the borrowings maturing within 12 months.

The following table details the remaining contractual maturities of the Company's Financial Liabilities at the end of the reporting period, which are based on the contractual undiscounted cash flows and the earliest date the Company is required to pay:

Rs. in lakh

Particulars	Weighted average interest rate (%)	Less than 1 Year	More than 1 year
March 31, 2023			
Borrowings - Variable Interest Rate	10.55%	4,562.99	-
Borrowings - Fixed Interest Rate	11.15%	2,832.86	4,899.40
Trade Payables & Other Financial Liabilities	-	3,639.32	-
Total		11,035.17	4,899.40
March 31, 2022			
Borrowings - Variable Interest Rate	10.55%	4,519.80	-
Borrowings - Fixed Interest Rate	11.15%	2,447.43	5,869.89
Trade Payables & Other Financial Liabilities	-	4,243.85	-
Total		11,211.08	5,869.89

Financial Instruments by Category

For amortised cost instruments, carrying value represents the best estimate of fair value.

Particulars	March 31, 2023	March 31, 2022
Particulars	Amortised Cost	Amortised Cost
Financial Assets		
Investments	3,053.94	2,829.79
Trade Receivables	8,443.29	8,233.70
Cash and Cash Equivalents	342.89	82.18
Bank Balances	920.70	335.73
Other Financial Assets	666.69	408.32
Total	13,427.51	11,889.72
Financial Liabilities		
Borrowings	9,462.39	10,389.69
Trade Payables	3,639.32	4,243.85
Other Financial Liabilities	2,832.86	2,447.43
Total	15,934.57	17,080.97

48. Related Party Transactions

a) Names of Related Parties and description of relationship.

S.No. Subsidiary Company

1 NCL ASL Services Private Limited (Formerly Span Tile Mfg. Co. Pvt. Ltd.)

S.No. Associate Company

1 NCL Veka Private Limited (Formerly NCL Veka Limited)

S.No. Joint Venture Firm

1 NCL Buildtek & NCL Industries JV

S.No. Key Management Personnel and Relatives

- 1 Bh. Subba Raju Managing Director
- 2 Kamlesh Suresh Gandhi Chairman & Independent Director (Chairman w.e.f. 30.07.2022)
- 3 Rajni Mishra Chairperson & Independent Director (Resigned w.e.f. 31.05.2022)
- 4 Kalidindi Madhu Vice Chairman & Director (Resigned w.e.f. 10.11.2022)
- 5 Kalidindi Ravi Director
- 6 Kalidindi Gautam Director (Appointed w.e.f. 10.11.2022)
- 7 Aditya Krishna Varma Penumatcha Director (Redesignated as Director from Wholetime Director w.e.f. 30.07.2022)
- 8 Ashven Datla Director
- 9 Satya Subram Kapula Wholetime Director
- 10 D Niranjan Reddy Independent Director
- 11 Kallepalli Narasaraju Independent Director (Resigned w.e.f. 10.02.2022)
- 12 Venkata Jagannadha Raju Vatsavayi Wholetime Director (Appointed w.e.f. 01.08.2021)
- 13 P Madhavi Director (Appointed w.e.f. 10.02.2022)
- 14 Madhavi Bangalore Chief Financial Officer (Appointed w.e.f. 10.02.2022)
- 15 U. Divya Bharathi Company Secretary
- 16 Roopa Bhupatiraju Relative
- 17 Pooja Kalidindi Relative
- 18 Sonali Gandhi Relative
- 19 K. Rajani Relative
- 20 K. Susmitha Bindu Relative
- 21 K. Venkata Vishnu Raju- Independent Director (Appointed w.e.f. 30.07.2022)

S. No. Enterprises Controlled or significantly influenced by Key Management Personnel or their Close Family Members

- 1 NCL Industries Limited
- 2 Khandaleru Power Company Limited
- 3 NCL Homes Limited
- 4 NCL Green Habitats Private Limited
- 5 Kakatiya Industries Private Limited
- 6 NCL Holdings (A&S) Limited

S
0
=
ਹ
Ø
S
Ø
È
_
┖
ֻ
≥
₽
arty
arty
arty
arty
ated Party

Particulars	Associate Companies	ompanies	Joint Venture Firm	ure Firm	Key Management Personnel and Relatives	ey Wanagement Personnel and Relatives	Enterprises Controlled or significantly influenced by Key Management Personnel or their close family members	controlled or influenced ragement their close embers
	2022-23	2021-21	2022-23	2021-22	2022-23	2021-22	2022-23	2021-22
Purchases of Goods / Materials Sales of Goods / Materials	4,985.54 317.76	6,332.04 328.87	507.41 350.78	270.84 240.66	3.11	1.10	2,717.86 98.81	3,160.04
Expenses: Remuneration / Commission / Sitting Fee Rent / Other expenses Interest on Deposits Interest on Loans & Advances / ICDs taken	1 1 1 1	1 1 1 1	41.98	1 1 1 1	309.41 11.53 6.03	321.47 10.98 7.20	51.32	41.23
Income: Sharing of Expenses Interest on Loans & Advances / ICDs given	1 1	1 1	161.06	3.09	i I	1 1	75.29	15.39
Other Receipts: Deposits Received Loans & Advances / ICDs received Receipt of Loans & Advances / ICDs given	1 1 1	1 1 1	1 1 1	1 1 1	3.00	10.00	130.00	1,800.00
Other Payments: Reimbursement of expenses / (Reimbursement of expenses received) Repayment of Deposits Repayment of Loans & Advances / ICDs received Loans & Advances / ICDs given	1 1 1 1	1 1 1 1	1 1 1 1	1 1 1 1	1.10 21.00 -	5.36	1,200.00	410.00
Balances Oustanding: Payables: Payables against Purchases / Sales Deposits Payable Loans & Advances / ICDs Payables	677.92	1,254.56	358.13	1 1 1	38.00	56.00	606.56	1,815.38
Receivables : Receivables against Purchases / Sales Loans & Advances / ICDs Receivables Investments Made (including Investment Advances)	1,130.70	1,130.70	400.00	546.48	1.69	3.76	185.58 210.14	277.63

49. Analytical Ratios:

			Ra	tios		Reasons for
Particulars	Numerator	Denominator	As at March 31, 2023	As at March 31, 2022	Variance	>25% Variance
a) Current Ratio	Current Assets	Current Liabilities	1.21	1.14	7%	
b) Debt-Equity Ratio	Total Debt	Shareholders Equity	0.80	0.90	-11%	
c) Debt-Service Coverage Ratio	Earnings Available for Debt Service	Debt Service	0.91	0.81	12%	
d) Return on Equity Ratio	Net Profit after Taxes	Average Shareholders Equity	11.74%	4.72%	60%	Due to Increase in Profitability
e) Inventory Turnover Ratio	Sales	Inventory	4.54	5.28	-14%	
f) Trade Receivables Turnover Ratio	Net Credit Sales	Average Trade Receivables	5.55	5.03	10%	
g) Trade Payables Turnover Ratio	Purchases of Services and other Expenses	Average Trade Payables	6.44	6.40	1%	
h) Net Capital Turnover Ratio	Net Sales	Average Working Capital	9.58	9.70	-1%	
i) Net Profit Ratio	Net Profit	Net Sales	4.42%	2.55%	71%	Due to Increase in Profitability
j) Return on Capital Employed	Earnings before Interest and Taxes	Capital Employed	12.41%	4.55%	173%	Due to Increase in Profitability
k) Return on Investment	Income generated from Investments	Time Weighted Average Investments	17.66%	16.47%	7%	

50. Other Disclosures

- (i) The Company does not have any Benami property, where any proceeding has been initiated or pending against the Company for holding any Benami property.
- (ii) The Company does not have any charges or satisfaction of charges which is yet to be registered with ROC beyond the statutory period.
- (iii) The Company has not traded or invested in Crypto currency or Virtual Currency during the financial year.
- (iv) The Company has not received any fund from any person(s) or entity(is), including foreign entities (Funding Party) with the understanding (whether recorded in writing or otherwise) that the Company shall: (a) directly or indirectly lend or invest in other persons or entities identified in any manner whatsoever by or on behalf of the Funding Party (Ultimate Beneficiaries) or (b) provide any guarantee, security or the like on behalf of the Ultimate Beneficiaries.
- (v) Company has not advanced or loaned or invested funds to any other person(s) or entity(is), including foreign entities (Intermediaries) with the understanding that the Intermediary shall: (a) directly or indirectly lend or invest in other persons or entities identified in any manner whatsoever by or on behalf of the company (Ultimate Beneficiaries) or (b) provide any guarantee, security or the like to or on behalf of the Ultimate Beneficiaries.
- (vi) The Company does not have any transaction which is not recorded in the books of accounts that has been surrendered or disclosed as income during the year in the tax assessments under the Income Tax Act, 1961 (such as, search or survey or any other relevant provisions of the Income Tax Act, 1961.
- (vii) The Company is not declared as willful defaulter by any bank or financial institution (as defined under the Companies Act, 2013) or consortium thereof or other lender in accordance with the guidelines on willful defaulters issued by the Reserve Bank of India.
- (viii) The Company has complied with the number of layers for its holding in downstream companies prescribed under clause (87) of section 2 of the Companies Act, 2013 read with the Companies (Restriction on number of Layers) Rules, 2017.
- (ix) The Company does not have any transaction which is not recorded in the books of accounts that have been surrendered or disclosed as income during the year in the tax assessments under the Income Tax Act, 1961
- (x) The Company has not revalued any of its Property, Plant and Equipment (including Right-of-Use Assets) during the year.
- (xi) The company is not having any transactions with companies struck off under section 248 of the Companies Act, 2013 or section 560 of the Companies Act, 1956.

51. Previous year figures have been regrouped / reclassified where ever necessary, to conform to those of the current year.

The accompanying Notes are an integral part of the Consolidated Financial Statements

As per our report attached For Anant Rao & Mallik Chartered Accountants Firm Regn. No.006266S

For and on behalf of the Board

NCL Buildtek Limited

(formerly NCL Alltek & Seccolor Ltd.)

V. Anant Rao Partner Membership No. 0226 **Bh. Subba Raju**Managing Director
DIN-08408400

K. Satya Subram Executive Director DIN: 07573350

Membership No. 022644

B. MadhaviChief Financial Officer

U. Divya Bharathi
Company Secretary

Place: Hyderabad Date: June 09, 2023

Go Paperless. It's EASY!

Dear Shareholder,

As you may be aware, the Ministry of Corporate Affairs, Goyt, of India, as part of its "Green Initiative in Corporate Governance" has issued Circular no. 17/2011 dated 21/04/2011 and Circular No.18/2011 dated 29/04/2011 permitting service of documents by Companies, to its shareholders, through electronic mode instead of physical mode.

Accordingly, as per the Company's "GO GREEN" initiative, the Company shall send documents, including Notice of General Meetings and Annual Report of the Company, in electronic form to Email ID of the shareholders registered with Company, instead of physical mode.

However, shareholders may note that as a member of the Company, shareholders opting to receive documents in electronic mode will be entitled to receive all such communication in physical form, upon request made by them to the Company.

Shareholders having shares in physical form should provide their Email Id to the Company for opting to receive notices / documents electronically. To Register the E-mail ID with the company shareholders are requested to submit the following Form duly filled & signed by the shareholders at the forthcoming AGM or send it by post at the registered office of the Company.

	GO GREEN FORM
To NCL BUILDTEK LIMITED (Formerly NCL Alltek & Seccolor Limite	d)
service of documents by compani Email ID as stated below for the san	orporate Governance" of the Ministry of Corporate Affairs, I hereby opt to receive es, including Annual Report, in electronic mode, and request you to register my ne.
Name of Shareholder(s)*	: <u></u>
Folio No./ DP ID - Client ID	<u>:</u>
No. of Share held as on Date*	·
E-mail ID (Permanent)*	<u>:</u>
E-mail ID (Alternative)	<u>; </u>
Contact No. (Mobile)*	<u>:</u>
Contact No. (Fixed Line)*	:



WHY GO PAPERLESS

Because it'll make you feel good about yourself. Not only will you be doing the environment a favor, you'll also be improving both your personal and professional lives.

We've transitioned into the Digital Age, and going paperless is a step in the right direction.



SAVE TREES

It takes about 2.4 trees to produce 10 reams (500 sheets) of non-recycled printing paper



SAVE DATA

Paper copies are often lost or misplaced, which is why digitizing your documents is the way to go.



SAVE TIME

Professionals spend about 50% of their time searching for information, and roughly 18 minutes on average locating each document



SAVE SPACE

Not only do paper documents increase clutter on your desk, the important ones are generally stored away in large filing cabinets, which take up a lot of floor space

Some of our PRESTIGIOUS CUSTOMERS









































































...who rely on NCL in their pursuit of creating a happy abode.







contactus@nclbuildtek.com www.nclbuildtek.com

If Undelivered Please Return To:

NCL Buildtek Ltd., (Formerly NCL Altek & Seccolor Ltd.) 10-3 - 162, 5th Floor, NCL Pearl SD Road, East Maredpally, Secunderabad - 5000026.



OUR BRANDS:

